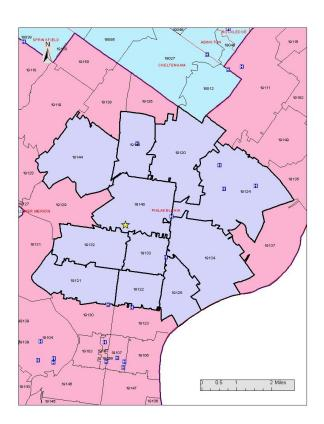


TEMPLE UNIVERSITY HEALTH SYSTEM COMMUNITY HEALTH NEEDS ASSESSMENT



PREPARED FOR:

TEMPLE UNIVERSITY HOSPITAL

PREPARED BY:

PUBLIC HEALTH MANAGEMENT CORPORATION 260 SOUTH BROAD STREET, 18TH FLOOR PHILADELPHIA, PA 19102

APRIL 2013



TABLE OF CONTENTS

I. Introduction	1
ABOUT TEMPLE UNIVERSITY HOSPITAL	1
PURPOSE AND METHODOLOGY	2
COMMUNITY DEFINITION	6
COMMUNITY DEMOGRAPHICS	8
Existing Health Care Resources	12
II. NEEDS ASSESSMENT PROCESS AND METHODS	13
DATA ACQUISITION AND ANALYSIS	13
COMMUNITY REPRESENTATIVES	
INFORMATION GAPS	15
III. FINDINGS	16
HEALTH NEEDS OF THE COMMUNITY	16
HEALTH NEEDS OF SPECIAL POPULATIONS	37
EXAMINATION OF SPECIAL DATA SETS	38
IV. UNMET COMMUNITY HEALTH NEEDS	40
UNMET NEEDS AND IDENTIFICATION PROCESS	40

APPENDICES

APPENDIX A: COMMUNITY MEETING ATTENDEES

APPENDIX B: CENSUS TABLES

APPENDIX C: VITAL STATISTICS TABLES

APPENDIX D: HOUSEHOLD HEALTH SURVEY TABLES

APPENDIX E: ASSET MAPS

APPENDIX F: ADDITIONAL DATA SETS



I. Introduction

ABOUT TEMPLE UNIVERSITY HOSPITAL

Temple University Hospital was founded in 1892 as "Samaritan Hospital," with the mission of caring for patients with limited incomes and ensuring access to medical care in its surrounding neighborhoods. Today, Temple University Hospital is a 714-bed non-profit acute care hospital that provides a comprehensive range of medical services to its North Philadelphia neighborhoods, as well as a broad spectrum of secondary, tertiary, and quaternary care to patients throughout Southeastern Pennsylvania.

As the chief clinical training site for the Temple University School of Medicine, Temple University Hospital plays a critical role serving the healthcare needs of some of the Commonwealth's most vulnerable communities. Last year, Temple University Hospital discharged 28,000 patients, registered 324,000 outpatients, and cared for 125,000 emergency department visitors. Temple University Hospital is the only Level I Trauma Center in Southeast Pennsylvania with an adult burn unit. Its Episcopal Campus, which houses all of our behavioral health services, handles more than 10,000 Crisis Response Center visits annually.

Temple University Hospital is an indispensible provider of health care in the largest American city without a public hospital. About 85% of its patients are covered by government programs, including about 31% by Medicare and 53% by Medicaid. Among Pennsylvania's full-service safety-net providers, Temple University Hospital serves the greatest volume and highest percentage of Medicaid patients. Temple's obstetrical services delivers about 3,500 infants annually, of which Medicaid covers nearly 90%.

Temple University Hospital is located in a federally designated Medically *Underserved Area*. Its Episcopal Campus is also located in a *Federal Empowerment Zone*. About 83% of the population in Temple's service area is African American, Latino or other minorities. While Temple University Hospital serves patients from throughout the region, about 37% of families with children in Temple's primary service area live below the federal poverty level.

Temple University Hospital is a member of the Temple University Health System, which also includes Jeanes Hospital and the Hospital of the Fox Chase Cancer Center. Temple University Hospital is staffed by 400 employed physicians of the Temple University School of Medicine's practice plan. Temple University Physicians represents 17 academic departments including subspecialties in emergency medicine, family practice and pediatrics, cardiology, gastroenterology, oncology, obstetrics and gynecology, orthopedics, neurosurgery, neurology, general and specialty surgery, and psychiatry. All Temple physicians care for patients covered by Medicaid in both the inpatient and outpatient settings.



PURPOSE AND METHODOLOGY

This report summarizes the results of an assessment of the health status and health care needs of residents of the Temple University Hospital service area. The needs assessment was conducted by Public Health Management Corporation, a private non-profit public health institute. The purpose of the needs assessment is to identify and prioritize community health needs so that the hospital can develop strategies and implementation plans that benefit the public as well as satisfy the requirements of the Affordable Care Act.

This introduction includes a definition of the community assessed in the report, the demographic and socioeconomic characteristics of the residents, and the existing health care resources followed by II. Needs Assessment Process and Methods; III. Findings; and IV. Unmet Community Health Needs. Tables, maps, and a list of community members who participated in the needs assessment are included in the Appendices.

Quantitative information from the U.S. Census, Pennsylvania Department of Health vital statistics, and the Southeastern Pennsylvania Household Health Survey was analyzed for the hospital's service area using the Statistical Program for Social Sciences (SPSS). Frequency distributions were produced for variables for multiple years of data so trends over time could be identified and described. The unmet health care needs for this service area were identified and prioritized by comparing the health status, access to care, health behaviors, and utilization of services for residents of the service area to results for the county and state and the Healthy People 2020 goals for the nation. In addition, for Household Health Survey measures, tests of significance were conducted to identify and prioritize unmet needs.

PHMC also collaborated with the participating hospitals to identify individuals living and/or working in the communities in the hospitals' service areas who could provide input to the needs assessment as community members, public health experts, and as leaders or persons with knowledge of underserved racial minorities, low income residents, and/or the chronically ill. (For a list of the names, titles, organizations, and area of expertise of community meeting participants, see Appendix A). The participating hospitals and PHMC worked together to obtain meeting venues, contact potential participants, and encourage attendance. Meeting participants were not compensated. Input from the community meeting participants, including county and local health department officials and public health experts, was used to further identify and prioritize unmet needs, local problems with access to care, and populations with special health care needs.

Qualitative information from the community meetings was analyzed by identifying and coding themes common to participants, and also themes that were unique. The resulting analysis was organized into major topic areas related to health status, access to care, special population needs, unmet needs, and health care priorities.

PUBLIC HEALTH MANAGEMENT CORPORATION QUALIFICATIONS

Public Health Management Corporation (PHMC) is a 501(c)(3) non-profit corporation that was founded in 1972 to address problems in the organization and delivery of health and social services. PHMC is a nonprofit public health institute that creates and sustains healthier communities and envisions a healthy



community for all. PHMC uses best practices to improve community health through direct service, partnership, innovation, policy, research, technical assistance, and a prepared workforce.

PHMC's Research and Evaluation Group (REG) was uniquely qualified to provide comprehensive CHNA services to DVHC's not-for-profit member hospitals and facilities. It is the only public health institute in Pennsylvania, has many years' experience collaborating with health care stakeholders, and can facilitate the participation of these diverse groups as required by the ACA. PHMC staff are public health experts who have conducted many CHNAs over the past twenty years for hospitals, health departments, foundations, and other non-profits.

A list of community and population assessments PHMC has completed includes:

- o Philadelphia Health Care Trust Needs Assessment, 2011
- o School District of Philadelphia Head Start Needs Assessment, 2010
- o Jewish Federation of Greater Philadelphia Older Adult Needs Assessment, 2010
- o Main Line Area Older Adults Needs Assessment, 2010
- William Penn Foundation Youth Development Initiative Population Studies, 2006, 2008, 2010
- National Nursing Centers Consortium Northeast Philadelphia Needs Assessment, 2009
- o Latino Youth Needs Assessment, 2009
- National Children's Study Montgomery County Vanguard Center Needs Assessment, 2008
- Planned Parenthood of Bucks County LGBTQ Needs Assessment, 2007
- Project HOME North Philadelphia Needs Assessment, 2006
- Children's Hospital of Philadelphia Early Head Start Needs Assessment, 2003 and 2006
- Philadelphia Corporation for Aging Older Adults Needs Assessment, 2004
- North Penn (Montco) Community Health Special Populations Needs Assessment, 2003
- North Penn (Montco) Community Health Needs Assessment, 2002
- o Brandywine Health Foundation Community Needs Assessment, 2002
- o Philadelphia Chinatown Health Needs Assessment, 2001
- o Philadelphia Latino Community Health Needs Assessment, 2001
- o Burlington County, NJ Homeless Veterans Needs Assessment, 2001
- o Phoenixville Community Health Foundation Special Populations Needs Assessment, 2000
- American Red Cross (SEPA Chapter) Needs and Impact Assessments, 1999
- o Berwick, Pennsylvania Community Health Needs Assessment, 1999
- o East Parkside Needs Assessment, 1999
- Phoenixville Community Health Foundation Needs Assessment, 1999
- City of Philadelphia Office of Housing and Community Development Elderly Housing Needs Assessment, 1997
- o Presbyterian Foundation Assisted Living Assessment of West Philadelphia, 1997
- o Five County (NJ) Elderly Health Needs Assessment, 1997
- o Suburban Camden County Health Needs Assessment, 1997
- Bucks County Community Health Needs Assessment Quantitative Analysis, 1994; Update, 1997
- o Cumberland, Gloucester, and Salem Counties Health Needs Assessments, 1996
- Presbyterian Foundation Assisted Living Assessment of South and North Philadelphia, 1996
- Montgomery County Health Department Maternal and Child Health Needs Assessment quantitative data analysis, 1996
- Haddington Area Needs Assessment, 1996



- o Partnership for Community Health in the Lehigh Valley implementation phase, 1996
- Delaware Valley Health Care Council Regional Health Profile, 1996
- O City of Camden Needs Assessment, 1996
- o Paoli Memorial Hospital Needs Assessment, 1994
- o Northeast Philadelphia Partnership for a Healthier Community qualitative data analysis, 1994
- o Misericordia Hospital Community Health Needs Assessment 1993
- Crozer-Keystone Health System, Delaware County Needs Assessment quantitative data analysis, 1993
- O Chester County Title V Maternal and Child Health Needs Assessment 1993
- O Chester County Maternal and Child Health Consortium Needs Assessment 1993
- o Bucks County Title V Maternal and Child Health Needs Assessment 1993

PHMC's CHNA qualifications also include the Southeastern Pennsylvania Community Health Data Base (www.CHDBdata.org), which provides an unmatched set of information on local community health needs that can be used to develop focused findings supported by reliable data. These data can also be used in developing priorities and rationales for strategic plans that are ACA compliant.

The biennial SEPA Household Health Survey collects information on more than 13,000 residents (children, adults, and seniors) living in the five-county SEPA region. The survey is the longest running community health survey in the United States, as well as the largest regional surveys of its kind. REG staff Francine Axler and Lisa R. Kleiner are the co-directors of the community health needs assessment.

Francine Axler, Senior Research Associate. Since 1989, Francine has been actively involved in the field of public health and health promotion, specifically in the collection and dissemination of health status, health behaviors, and utilization of health services data for residents of Southeastern Pennsylvania. Francine is particularly focused on teaching health and human service providers how to utilize community level health data to develop needed, effective and targeted health promotion programs for vulnerable populations. Francine directs PHMC's Community Health Data Base. She has a degree in sociology and a graduate degree in public health education.

Lisa Kleiner, Senior Research Associate. For the past twenty-five years, Lisa has worked on a broad range of evaluation, research, and technical assistance projects. Lisa has conducted and coordinated over 25 population and community needs assessments focusing on older adults, racial/cultural minorities, persons with behavioral health needs, homeless families, maternal and child health and other at-risk groups and communities. In addition to this expertise, Lisa has provided training and technical assistance to over 200 organizations to enable them to build their capacity to define and measure program outcomes and impact, tailoring the technical assistance to the specific needs of the organization and staff. Lisa has a law degree and a graduate degree in social work.

Collaborative Process

In February 2011, Delaware Valley Healthcare Council of HAP (DVHC), the membership association for hospitals in the five-county region of southeastern Pennsylvania, established a Community Health Needs Assessment Workgroup to assist hospitals in:

• Understanding Affordable Care Act (ACA) requirements and Internal Revenue Service guidance around community health needs assessments.



Identifying the best resources, tools, and services for conducting needs assessments.

The Workgroup consisted of representatives from the following collaborating hospitals, health systems, and organizations:

Collaborating Organizations		
Abington Health		
Aria Health		
Bucks County Health Improvement Partnership		
The Children's Hospital of Philadelphia		
Crozer-Keystone Health System		
Einstein Healthcare Network		
Holy Redeemer		
Jefferson Health System		
Magee Rehabilitation Hospital		
Main Line Health		
Mercy Health System of SEPA		
Penn Medicine (UPHS)		
St. Mary Medical Center		
Temple University Health System		

The 24-member workgroup included representatives from 13 hospitals and health systems representing 35 (70 percent) of 48 DVHC-member not-for-profit hospital facilities in Bucks, Chester, Delaware, Montgomery, and Philadelphia Counties. The group held a series of meetings to review ACA requirements with policy experts from the American Hospital Association and consider the types of resources that might be needed to conduct needs assessments.

Under the workgroup's guidance, DVHC developed a scope of work to define the research services and other resources which hospitals might need to assist them in conducting community health needs assessments. Based on the scope of work, DVHC issued a request for proposal to identify highly qualified research partners who could support hospitals in conducting needs assessments.

After a rigorous evaluation process that included extensive input from workgroup members, Public Health Management Corporation (PHMC) was selected as the most appropriate research partner. PHMC's selection was due in part to their Community Health Data Base's in-depth, zip-code-level health information for the five-county region. In addition, many hospitals are familiar with this resource and are or have been database subscribers.

With direction and guidance from the workgroup, DVHC and PHMC then collaborated to develop the overall approach to conducting needs assessments for hospitals wishing to participate in the program. Twenty-seven DVHC member facilities participated in the program, as listed below.



Abington Memorial Hospital

Lansdale Hospital

The Children's Hospital of Philadelphia

Crozer-Chester Medical Center

Delaware County Memorial Hospital

Springfield Hospital

Taylor Hospital

Doylestown Hospital

Eagleville Hospital

Einstein Medical Center Philadelphia

Einstein Medical Center Elkins Park

Einstein Medical Center Montgomery

MossRehab

Belmont Behavioral Health Center for Comprehensive Treatment

Grand View Hospital

Holy Redeemer Hospital

Mercy Fitzgerald Hospital

Mercy Philadelphia Hospital

Mercy Suburban Hospital

Nazareth Hospital

St. Mary Medical Center

Temple University Hospital

Jeanes Hospital

Fox Chase Cancer Center

Episcopal Hospital

Hospital of the University of Pennsylvania

Pennsylvania Hospital

Penn Presbyterian Medical Center

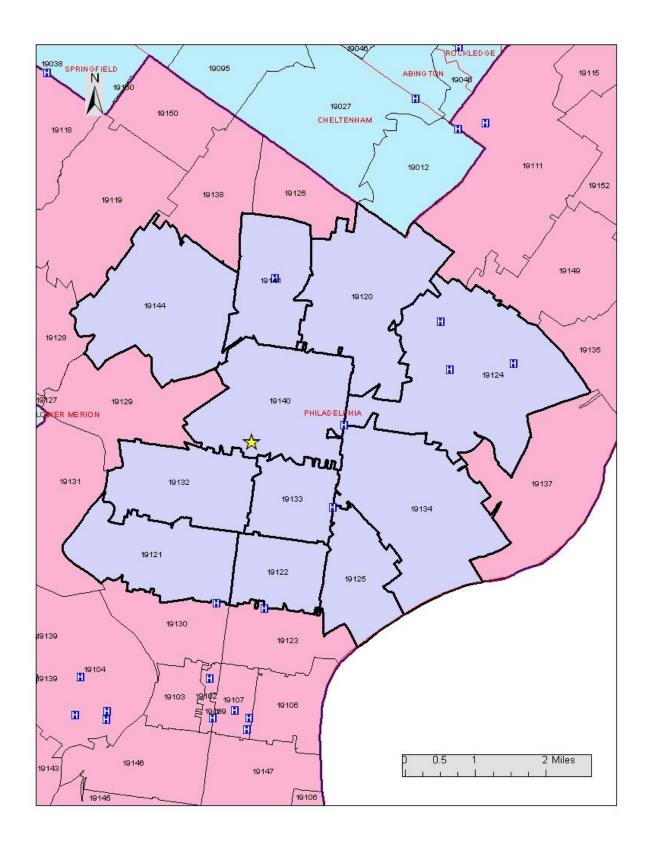
COMMUNITY DEFINITION

Temple University Hospital is located in Philadelphia County. The hospital's primary service area, from which 75% of discharged patients reside, (2010 Pop. **469,000 residents in 2010)** was defined as the community for the purposes of this assessment. The Temple University Hospital service area includes the following ZIP codes:

Temple University Hospital Service Area

19120, 19121, 19122, 19124, 19125, 19132, 19133, 19134, 19140, 19141, 19144







COMMUNITY DEMOGRAPHICS

This report includes a description of demographic and socioeconomic characteristics of the residents of Temple University Hospital's service area, as these characteristics are strong indicators of access to health care and good health. Please see Appendix B for all Census data and tables.

Population Size

The total population of Temple University Hospital's service area decreased to approximately 469,000 residents in 2010 from 476,800 residents in 2000.

• The population of the service area is estimated to increase, closer to the 2000 population count, in 2013 (to 475,600 residents) and again in 2018 (485,000 residents).

Demographic Characteristics

Age

In Temple University Hospital's service area, more than one-quarter of residents are between the ages of 0-17 (28%), more than four in ten are 18-44 (41%), nearly one-quarter are 45-64 (23%), and 9% are 65 or older.

- When comparing to 2000, the service area saw a decrease in the percentage of residents ages 0-17 and an increase in the percentage of those ages 45-64.
- When comparing to Philadelphia County, the service area has a higher percentage of those ages 0-17 and a lower percentage of those ages 65 or older.
- In comparison to the state as a whole, the service area has a higher percentage of younger adults (those ages 0-17 and 18-44).

Gender

Approximately 46% of Temple University Hospital's service area is male and 54% is female; these percentages are projected to remain static through 2018 and are comparable to the gender breakdown of Philadelphia County.

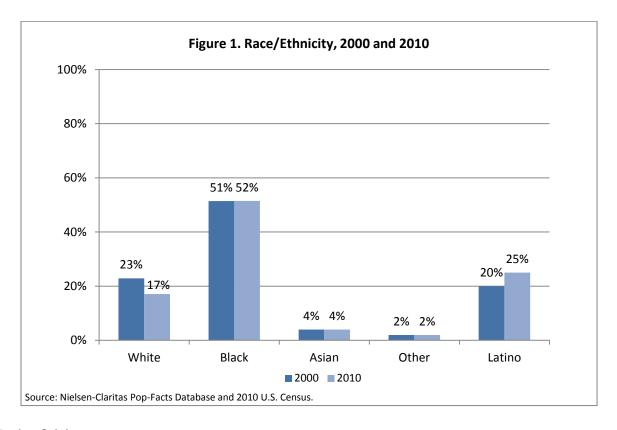
 Pennsylvania has a slightly higher percentage of male residents compared to the service area and Philadelphia County.

Race/Ethnicity

In Temple University Hospital's service area, more than half of residents identify as Black (51%), 17% identify as White, one-quarter identify as Latino (25%), 4% identify as Asian, and 2% identify as an "other" race/ethnicity.

- The service area saw some changes in the racial/ethnic identity of its population from 2000 with an increasing percentage of Latino residents. (Figure 1)
- In comparison to Philadelphia County, the service area has higher percentages of Black residents and Latino residents, and a lower percentage of White residents.
- In addition, the service area has substantially higher percentages of Black and Latino residents when compared to the state as a whole.





Latino Origin

When looking at Latino origin, service area residents most commonly identify as Puerto Rican (20%), followed by residents of an "other" Latino origin (4%), Mexican and Cuban residents (1% or less).

- The percentages of Puerto Rican residents and those who identify as an "other" Latino origin are estimated to continue to increase slightly through 2018.
- The service area has a substantially higher percentage of Puerto Rican residents when compared to Philadelphia County and Pennsylvania overall.

Asian Origin

In Temple University Hospital's service area, approximately 4% of residents identify as Asian.

- Service area residents most commonly identified as Vietnamese (1%), Chinese (.7%), and Indian and Cambodian (both .5%).
- When comparing to the county, there is not much variation; however, looking at the state, the service area has higher percentages of Cambodian and Vietnamese residents.

Language Spoken at Home

Nearly three-quarters of residents in Temple University Hospital's service area speak English at home (73%), one-fifth speak Spanish (20%), 4% speak an Asian language, and 4% speak an "other" language.

• More residents in the service area speak Spanish at home when compared to Philadelphia County and to the state as a whole.

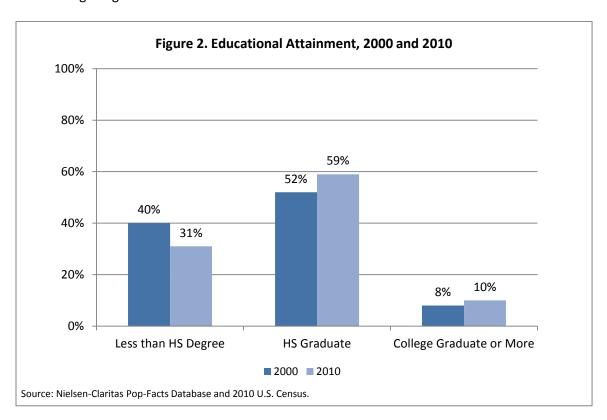


Socioeconomic Indicators

Education

In Temple University Hospital's service area, three in ten residents have less than a high school degree (31%), six in ten have graduated from high school (59%), and one-tenth have a college degree or more.

- The service area saw some improvement in educational attainment from 2000. (Figure 2)
- The service area has a higher percentage of residents with less than a high school degree and a lower percentage of those with a college degree or more compared to Philadelphia County.
- Similarly, when compared to the state, the service area has a higher percentage of those with less than a high school degree and lower percentages of those who have a high school degree or a college degree or more.



Employment

Approximately 85% of Temple University Hospital's service area residents are employed and 15% are unemployed.

- The percentage of those who are unemployed is estimated to increase to 20% in 2013.
- In comparison to Philadelphia County and the state, the service area has a higher percentage of unemployed residents.

Poverty Status

When looking at poverty status, nearly three in ten families without children (29%) and more than one-third of families with children (37%) are living in poverty in Temple University Hospital's service area.

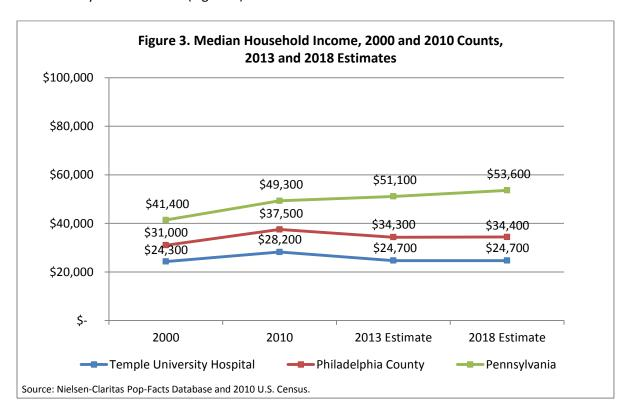


- The percentage of families without children living in poverty more than doubled from 2000.
- Both the percentages of families with children and without children living in poverty are estimated to increase in 2013.
- The service area has a higher percentage of families who are living in poverty (both families with and without children) when compared to Philadelphia County and Pennsylvania overall.

Median Household Income

The 2000 median household income in Temple University Hospital's service area was approximately \$24,700, which increased to around \$28,200 in 2010.

- Although 2010 saw an increase in the median household income, this number is estimated to drop again in 2013.
- The median household income in the service area is substantially lower than that of Philadelphia County and the state. (Figure 3)



Home Ownership

In Temple University Hospital's service area, nearly half of residents rent their home (49%) and just more than half own their home (51%).

- The percentage of residents who rent their home increased from 41% in 2000.
- Also, the percentage of residents who rent their home in the service area is slightly higher than that of Philadelphia County and substantially higher than that of the state as a whole.



EXISTING HEALTH CARE RESOURCES

The existing health and social services in the service area, and for Southeastern Pennsylvania as a whole, were inventoried for this report. Information on health and social services was obtained by internet searches and from the Yellow Pages. Health services included: acute care general hospitals; inpatient psychiatric hospitals and long-term psychiatric facilities; and rehabilitation hospitals. Skilled and intermediate care nursing facilities were not included. Health services also included community health centers and clinics, urgent care centers, and state, city, and county health department service locations. Existing social services which were inventoried included: food pantries, WIC centers, farmer's markets, and soup kitchens; community outpatient mental health and mental retardation services; senior services; social work services; homeless and domestic violence shelters; and YMCA's. These existing health care and social service resources are shown on the Temple University Hospital service area maps in Appendix E. Maps of health care and social service resources are also included for Philadelphia County in Appendix E.



II. NEEDS ASSESSMENT PROCESS AND METHODS

The steps in the needs assessment process were: defining the community; identifying existing primary and secondary data and data needs; collecting primary and secondary data; analyzing data; and preparing a written narrative report. The data acquisition and analysis are described in more detail below.

DATA ACQUISITION AND ANALYSIS

Both primary and secondary and quantitative and qualitative data were obtained and analyzed for this needs assessment. Obtaining information from multiple sources, known as triangulation, helps provide context for information and allows researchers to identify results which are consistent across more than one data source.

Data Sources and Dates

Quantitative information for this needs assessment was obtained from sources listed below for the most recent years available.

Community Health Needs Assessment Data Sources

Data Source	Dates
U.S. Census of Population and Housing	2000, 2010
Claritas, Inc. Pop-Facts	2013, 2018
Pennsylvania Department of Health	2005-2008
PHMC Southeastern Pennsylvania Household Health Survey	2010, 2012

PHMC Southeastern Pennsylvania Household Health Survey

The 2012 Southeastern Pennsylvania Household Health Survey questionnaire examines health status, utilization of and access to health care among adults and children in the five county area including Bucks, Chester, Delaware, Montgomery and Philadelphia counties. The survey includes many questions which have been administered and tested in national and local health surveys, including items from instruments developed by the following organizations: the National Center for Health Statistics (NCHS) for the National Health Interview Survey (NHIS), The Behavioral Risk Factor Surveillance System (BRFSS), The California Women's Health Survey, The Social Capital Community Benchmark Survey (Kennedy School of Government, Harvard University) and The Survey on Childhood Obesity (Kaiser Family Foundation/San Jose Mercury News).

The 2012 Household Health Survey was conducted through telephone interviews with people 18 years of age and older living in 10,018 households in Southeastern Pennsylvania. All telephone households within Bucks, Chester, Delaware, Montgomery and Philadelphia counties were eligible to be selected for the sample, as were cell phone users. Households in each of the five counties were selected to guarantee representation from all geographic areas and from all population subgroups. When needed, the interviews were conducted in Spanish. A total of 1,338 interviews were conducted with adults



residing in the service area, including 247 adults age 65 and over and 242 households with a selected child under the age of 18.

The 2012 Southeastern Pennsylvania Household Health Survey was administered for PHMC by Social Science Research Solutions, Inc. (SSRS), a research firm in Media, Pennsylvania, between May and September 2012. All interviews were administered by telephone. Most households (8,009 total) were contacted on home phones ("landlines") using a computerized Random Digit Dialing (RDD) methodology so that households with unpublished numbers and residents who had recently moved would be included in the sample. A total of 2,009 cell phone interviews were conducted with adults in the five county area. Cell phone respondents received the same survey questionnaire as landline respondents.

The sample for this study was drawn from all telephone households in the five counties. The final sample of interviews is representative of the population in each of the five counties so that the results can be generalized to the populations of these counties. Within each selected household, the Last Birthday Method was used to select the adult respondent for the interview (with the exception of the cell phone sample). In households with more than one eligible adult, the adult who last had a birthday was selected as the adult respondent. In households with children, the person under age 18 who most recently had a birthday was selected for the child interview. The survey incorporates over-samples of people ages 60-74 and 75 and older to provide a sufficient number of interviews for separate analyses of the responses of people in these subgroups.

U.S. Census

This report includes data on the population of Temple University Hospital's service area residents, Philadelphia County residents, and residents of the state, along with along with socio-demographic and socioeconomic characteristics for the years 2000, 2010, 2013 and 2018. Data from the 2000 U.S. Census, the 2010 American Community Survey, and the Nielsen-Claritas Pop-Facts Database were also used. The Nielsen-Claritas Pop-Facts Database uses an internal methodology to calculate and project socio-demographic and socioeconomic characteristics for non-census years, relying on the U.S. Census, the Current Population Survey, and the American Community Survey.

Vital Statistics

The most recent information on births, birth outcomes, deaths, and reportable diseases and conditions for residents of the hospital service area and Philadelphia County was obtained from the Pennsylvania Department of Health, Bureau of Health Statistics and Research. Four year (2005-2008) annualized average rates for natality and mortality were calculated by PHMC. Mortality rates were age-adjusted using the Direct Method and the 2000 U.S. standard million population. The most recent (2010) morbidity information was also obtained from the state Department of Health, and rates were calculated by PHMC. Morbidity information, including information on HIV and AIDS cases, is not available at the ZIP code level and, therefore, rates are presented for the county only. The denominators for all 2005-2008 vital statistics rates for the county and state were interpolated from the 2000 and 2010 U.S. Census. The number of women ages 15-44 and the number of adolescents ages 10-17 were also interpolated from the 2000 and 2010 US Census.



COMMUNITY REPRESENTATIVES

Information on the health status and health care needs of the residents of Temple University Hospital's service area was also collected through community meetings with residents, public health representatives, service providers, and advocates knowledgeable about community health. The meetings were guided by a set of written questions. Three meetings were held; two at Temple University Hospital on June 17 and June 18, 2012 and one at its Episcopal Campus on June 16, 2012. Community leaders, providers, public health representatives, and residents participated.

In addition to the meetings held at Temple University Hospital facilities, information on the health status and health needs were obtained by PHMC at four additional meetings held in Philadelphia County. These meetings were held in:

- Center City (PHMC) on July 24, 2012;
- West/Southwest Philadelphia (Boys Latin Charter School) on July 10, 2012;
- Northeast Philadelphia (Holy Family University) on May 30, 2012; and
- Northwest Philadelphia (the York House) on June 26, 2012.

(For complete lists of participant names and agencies from all community meetings, please see Appendix A).

INFORMATION GAPS

Quantitative information for socioeconomic and demographic information, vital statistics, and health was available at the ZIP code cluster level for the service area. To fill potential gaps in information, these data were supplemented by detailed information about the service area obtained from community meetings.

The next section, III. Findings, summarizes the results of the needs assessment process.



III. FINDINGS

HEALTH NEEDS OF THE COMMUNITY

Health Status

The health of a community can be assessed by comparing birth outcomes, self-reported health status and health conditions, communicable disease rates, self-reported health concerns and perceptions, and mortality rates to statewide indicators and Healthy People 2020 goals for the nation.

Birth Rate

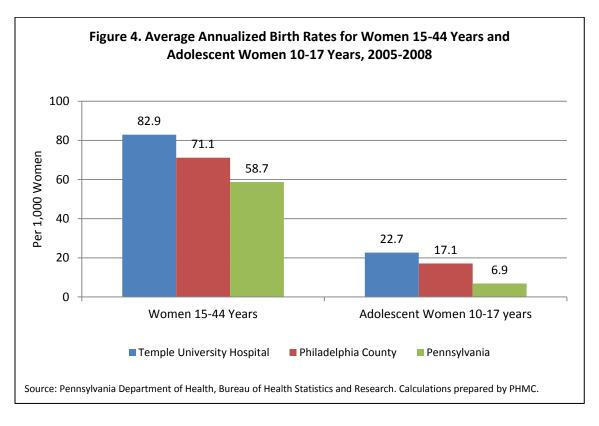
There is an average of 8,600 births annually to women in Temple University Hospital's service area (See Appendix C for the Vital Statistics Tables).

- The birth rate in the service area (82.9 per 1,000 women 15-44 years of age) is higher than the Philadelphia County rate (71.1) and the Pennsylvania rate (58.7) (Figure 4).
- Within the service area, Latina women have the highest birth rate (106.0), while White women have the lowest birth rate (48.2). In general, the racial and ethnic birth rate patterns are higher in the service area compared with Philadelphia County and the state.

Teenage pregnancy has been associated with a number of negative birth outcomes, including prematurity and low birth weight, making it an important outcome to track.

- In the service area, the adolescent birth rate is 22.7 per 1,000 women 10-17 years of age, which is higher than the Philadelphia County rate (17.1) and three times higher than the state rate (6.9) (Figure 4).
- Within the service area, the adolescent birth rate is highest for Latina women (31.7) and lowest for White women (8.7). The racial and ethnic adolescent birth rate patterns are generally higher in the service area compared with the county and the state.



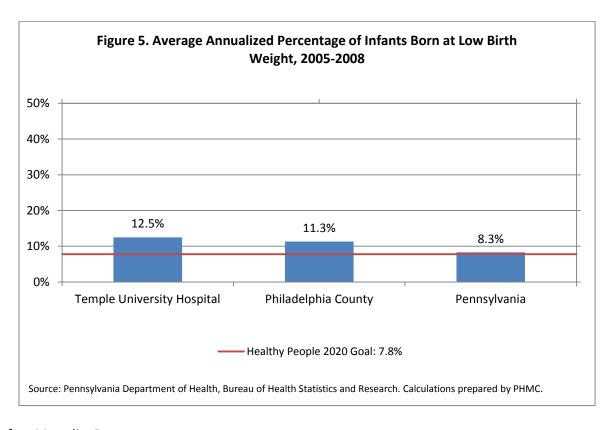


Low Birth Weight

Low birth weight infants (<2,500 grams or 5lbs 8 ozs.) are at greater risk for dying within the first year of life than infants of normal birth weight.

- In the service area, 12.5% of infants are low birth weight. This percentage is comparable with the Philadelphia County average (11.3%), higher than the state average (8.3%), and has not met the Healthy People 2020 target goal (7.8%) (Figure 5). The percentage of infants born at low birth weight in the service area represents an annual average of approximately 1,100 infants weighing less than 2,500 grams at birth.
- In the service area, the percentage of low birth weight infants is highest among Black infants (14.7%) and lowest for Asian infants (8.1%). In general, the racial and ethnic percentages of infants in the service area who are born at low birth weight are comparable to the county and the state.





Infant Mortality Rate

In Temple University Hospital's service area, every year an average of 100 infants die before their first birthday, representing an infant mortality rate of 11.6 infant deaths per 1,000 live births.

• The service area's infant mortality rate is generally comparable with the Philadelphia County rate (12.2) but is slightly higher than the state rate (7.5) and has not yet met the Healthy People 2020 target goal of 6.0 infant deaths per 1,000 live births.

Self-reported Health Status

Fair or Poor Health

Self-reported health status is one of the best indicators of the population health. This measure has consistently shown to correlate very strongly with mortality rates. In the Temple University Hospital service area, the majority (70.1%) of adults rates their health as excellent, very good or good (See Appendix D for Household Health Survey Tables). However, a sizable percentage (29.9%) of adults is in fair or poor health, representing 103,100 adults.

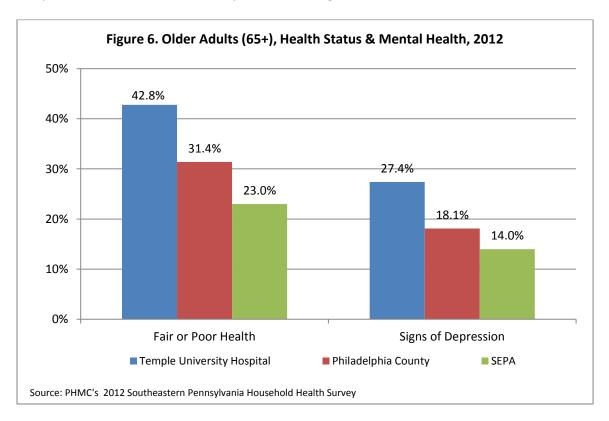
• This percentage is higher than the statewide average² (16.8%), the SEPA region (16.1%), and Philadelphia County (22.9%).

¹ Idler EL, Benyamini Y. Self-Rated Health and Mortality: A Review of Twenty-Seven Community Studies. *Journal of Health and Social Behavior*. 1997; 21-37.

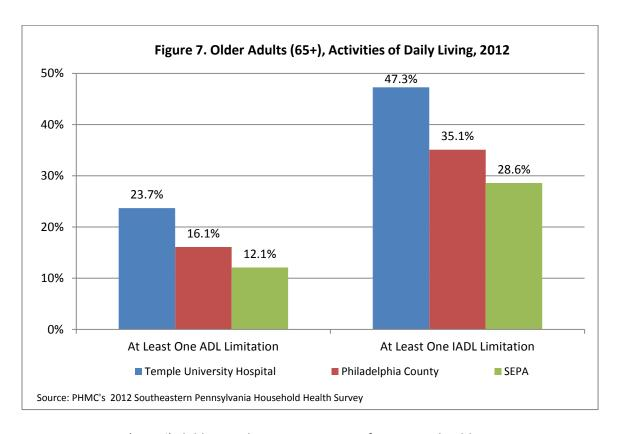
² 2011 Behavioral Risks of Pennsylvania Adults, PA Department of Health.



• Among older adults in the service area, 42.8% are in fair or poor health; this percentage represents 19,300 adults 65 years of age and older. The percentage of older adults in fair or poor health has remained steady since 2010. (Figure 6)



 Nearly one-half (47.3%) of older adults have at least one or more instrumental activities of daily living limitations and one in four (23.7%) has at least one or more activities of daily living limitations. (Figure 7)



• One in seven (13.2%) children in the service area is in fair or poor health.

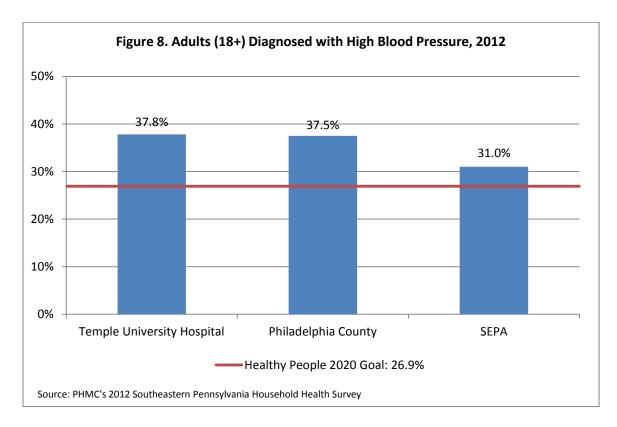
Health Conditions

High blood pressure, diabetes, asthma, cancer, and mental health conditions are common illnesses that require ongoing care. In the service area:

- More than one-third (37.8%) of adults have been diagnosed with high blood pressure; this represents 130,000 adults. This percentage has remained constant from 2010 and is higher than the Healthy People 2020 goal of 26.9% of adults with high blood pressure.
- In Pennsylvania, three in ten (31.0%) adults have high blood pressure.³ The percentage of adults in the service area with high blood pressure is higher than for the region (31%), but is comparable to Philadelphia County (37.5%). (Figure 8)

_

³ 2009 Behavioral Risks of Pennsylvania Adults, PA Department of Health.



• One in five (18.9%) adults in the service area has been diagnosed with diabetes; this percentage represents approximately 65,400 adults and is considerably higher than the statewide percentage of 9.5% of adults diagnosed with diabetes. The percentage of adults in the service area with diabetes is also higher than for the region as a whole (12.4%).

Women in the Temple University Hospital community meetings expressed a **need for better access to services for those suffering from diabetes**. They would like there to be more preventive services, health education classes and workshops in their community focusing on this disease.

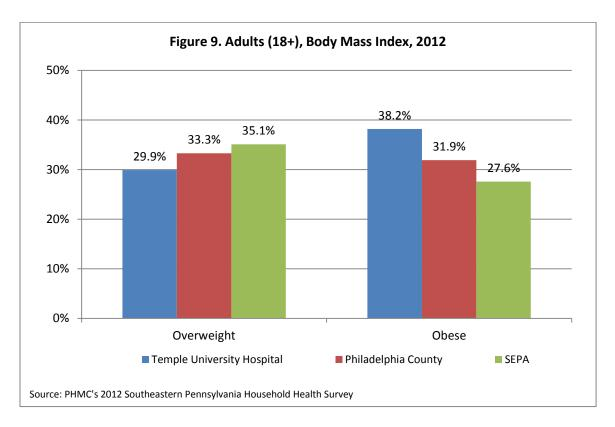
- One in five (21.8%) adults in the service area has asthma. This percentage is higher than in (12.9%)⁵, SEPA (16%), and Philadelphia County (19.4%).
- Six percent (6.0%) of adults in the service area have had cancer at some point in their lives, representing 20,600 adults. The percentage of adults who ever had cancer is slightly lower compared to SEPA (8.7%).
- Two in five (38.2%) adults in the service area are obese and one in three (29.9%) adults is overweight. Statewide, 28.6% of adults are obese and 36.0% are overweight. ⁶ The percentage of adults in the service area who are obese has increased slightly since 2010 from 36.8% to 38.2% in 2012. The Healthy People 2020 goal for adult obesity is 30.6%. (Figure 9)

⁴ 2011 Behavioral Risks of Pennsylvania Adults, PA Department of Health.

⁵ 2011 Behavioral Risks of Pennsylvania Adults, PA Department of Health.

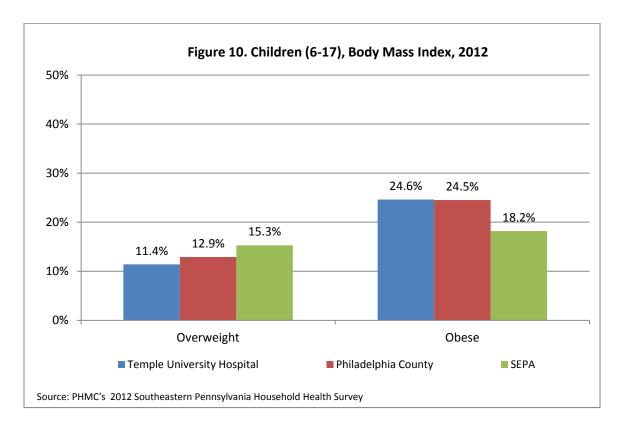
⁶ 2011 Behavioral Risks of Pennsylvania Adults, PA Department of Health.





• Approximately one-quarter (24.6%) of children in the service area are obese and 11.2% are overweight. The percentage of obese children in the service area is higher than for SEPA as a whole (18.2%). The percentage of obese children in the service area has decreased from 27.1% in 2010 to 24.6% in 2012. (Figure 10)





Community members expressed concern for youth suffering from obesity. Additionally, community members believed that there is a need to inform parents of warning signs for chronic diseases among children. They stated that it is easier to give children money to purchase their own foods than it is to provide them with a well-balanced meal to eat at school. They believe that there should be education specific to children around nutrition, diabetes and hypertension. They claim that children need to be taught early on what it means to be healthy.

Temple University Hospital community members would like more access to information/training surrounding dietary needs and nutrition. Community members felt that obesity, malnutrition and hunger all occur together and cut across age groups. Access to food has become more of a problem for many people with changes in the SNAP benefits; there is now an income requirement.

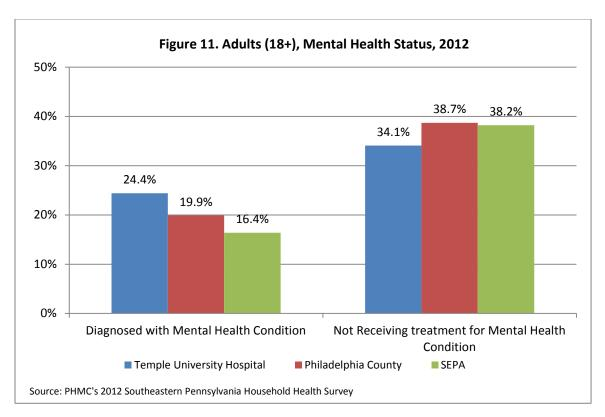
In addition, community members stated that there are a number of services pertaining to youth that are in high need. For example, community members expressed a need for better care surrounding pediatric asthma including education on cigarette/marijuana smoking around children. Also, community members indicated that there is a need for better quality nurses/health services in schools as these services are limited.

Mental and Behavioral Health

- One in five (24.4%) adults in the service area has been diagnosed with a mental health condition; this percentage represents 84,300 adults. Of those with a mental health condition, more than one-third (34.1%) is not receiving treatment for the condition. (Figure 11)
 - One in three (27.4%) older adults in the service area has signs of depressions which



are defined as having four or more depression symptom on a ten item scale. This percentage is higher than for the region as a whole (14%).



 Approximately 47,700 adults (13.9%) in the service area are in recovery for a substance abuse problem.

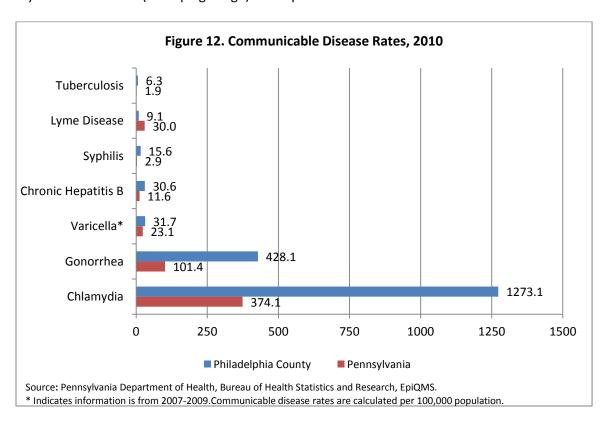
According to Temple University Hospital community members, the lack of mental health services was a concern for adults and youth.

- Members of the community expressed that seeking mental health care is especially problematic
 for the youth. They would like more services for children touched by violence, as this is a need
 specific to North Philadelphia. There should additionally be increased mental health care and
 emotional support for children suffering through these traumas.
- Community members are also disappointed at the long waiting lists for those seeking mental/emotional health care as there have simultaneously been funding cuts in the Philadelphia School District budgets to address these issues. The parents of youth overcoming these issues are in need of support as well.
- Community participants expressed concern that older adults, especially older women, suffer from issues relating to isolation and depression. They say that depression is mostly under diagnosed and untreated. They also experience barriers in seeking mental health care.



Communicable Diseases

The communicable disease rates for **chronic Hepatitis B, Tuberculosis, Varicella (chicken pox), Chlamydia, Gonorrhea, and Syphilis (primary and secondary) in Philadelphia County are higher than state rates while the county rate for Lyme Disease is lower** compared to the state rate (Figure 12). The county rate for Pertussis (whooping cough) is comparable to the state rate.



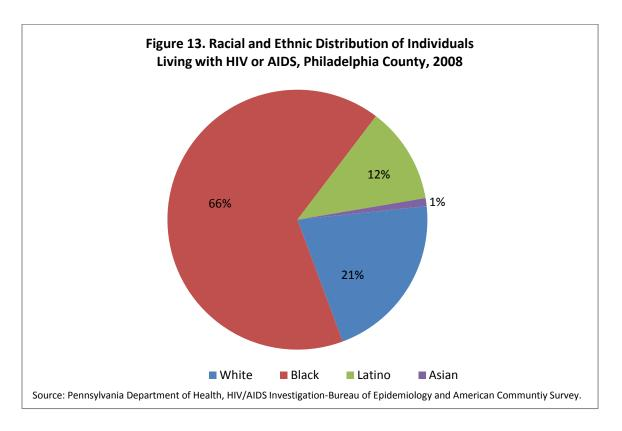
Morbidity

HIV and AIDS

In Philadelphia County, there are 16,234 individuals who are living with HIV, including AIDS, representing a prevalence rate of 1,121.6 cases per 100,000 population. This prevalence rate is five times higher than the state's rate (244.9).

- Among Philadelphia residents who are living with HIV or AIDS, more than two-thirds (69%) are men.
- Two-thirds (66%) are Black, one-fifth (21%) are White, more than one-tenth (12%) are Latino, and 1% are Asian (Figure 13).



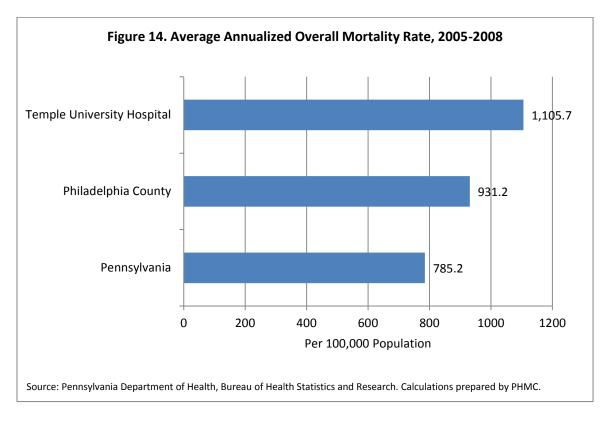


Overall Mortality

The overall death rate in the Temple University Hospital service area (1,015.7 deaths per 100,000 population) is higher than the Philadelphia County rate (931.2) and the state rate (785.2) (Figure 14).

- Heart disease is the leading cause of death in the service area (247.4), the county (232.2), and the state (203.2); but the heart disease death rate is highest in the service area.
- The other four leading causes of death in the service area are: all forms of cancer (226.7), lung cancer (63.7), stroke (53.0), and female breast cancer (31.6). The death rates for these conditions are higher in the service area compared with the county and the state.
 - Additionally, the service area's homicide rate (35.4) is higher than the countywide rate (24.6) and nearly six times higher than the statewide rate (6.1).





Access and Barriers to Care

The Healthy People 2020 Goals for access to health care include:

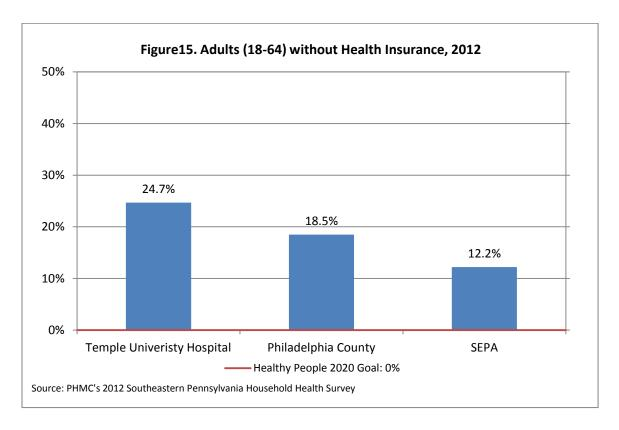
- Increase the proportion of the population with health insurance to 100%;
- Reduce the proportion of individuals who are unable to obtain or delay in obtaining necessary
 medical care, dental care or prescription medicines to 9% overall (4.2% for medical care, 5% for
 dental care and 2.8% for prescription medications); and
- Increase the proportion of persons with a usual primary care provider to 83.9%.

Health Insurance Status

Having health insurance and a regular place to go when sick are important in ensuring continuity of care over time. The majority of adults (75.3%) in the Temple University Hospital service area have health insurance coverage. However, a sizable percentage of adults do not have any private or public health insurance; 24.7% of adults aged 18-64 in the service area are uninsured, representing 73,200 uninsured adults (Figure 15).

- The percentage of uninsured adults in the service area has increased since 2010 from 21.0% to 24.7% in 2012.
- The percentage of adults in the service area without insurance is higher than for adults ages 18-64 in Philadelphia County (18.5%) and does not meet the Healthy People 2020 goal of 100% of adults with health coverage.





Community members indicated that the uninsured and underinsured experience significant barriers to care. This includes both working and non-working individuals who cannot afford to purchase an insurance plan for themselves and who earn too much money to obtain federal insurance coverage.

Community members also indicated that **the uninsured need to know how to access low-cost health insurance and where they can get free care**. One community member expressed concern that you cannot see a specialist if you are uninsured or underinsured. It was also stated that because of insurance restrictions people may have to travel prohibitively far distances to receive care.

Prescription Drug Coverage

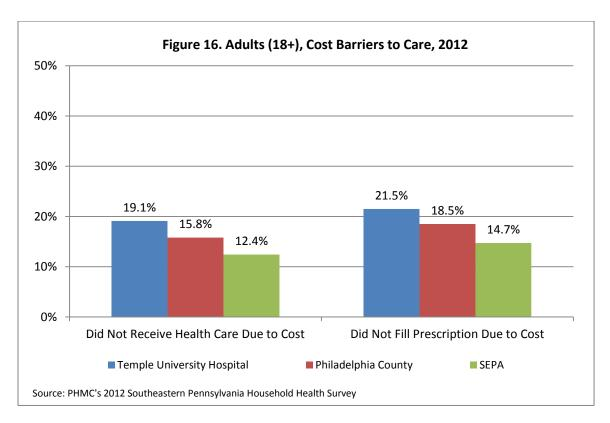
- One in three (30.5%) adults in the service area does not have prescription drug coverage. This percentage represents 104,000 adults without this coverage and is higher than compared to the percentage without prescription coverage in 2010; in 2010 13.5% of adults did not have prescription drug coverage.
- The percentage of adults without prescription drug coverage in the service area is higher than in Philadelphia County (24.5%) and in the SEPA region as a whole (18.6%).

Economic Barriers

With or without health insurance, 65,800 adults in the service area are unable to get needed
care due to the cost of that care; 19.1% of adults reported that there was a time in the past
year when they needed health care, but did not receive it due to the cost. (Figure 16)



- About 74,200 adults in service area (21.5%) were prescribed a medication but did not fill the prescription due to cost in the past year. (Figure 16)
- One in three (31.9%) adults in the service area in 2010 did not get dental care due to the cost of the visit. This percentage is higher than for Philadelphia County (26.8%) and SEPA (24.1%) as a whole.

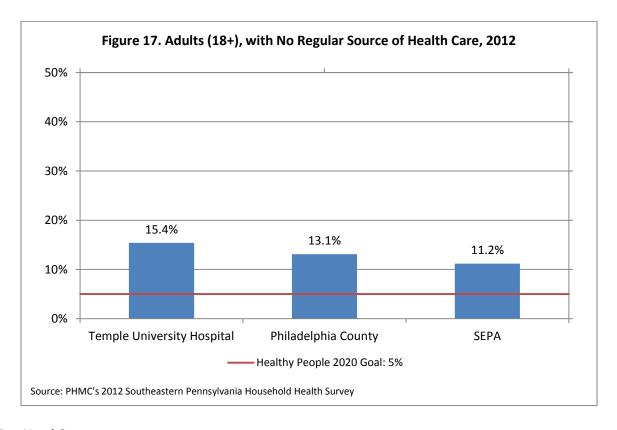


Source of Care

Having a regular source of care is important since people who have a regular source of care are more likely to seek care when they are sick compared with those who do not.

- In the service area, 15.4% of adults do not have a regular source of care; this percentage represents approximately 53,000 adults (Figure 17).
- The percentage of adults in the service area with a regular source of care (84.6%) meets the Healthy People 2020 goal of 83.9%.
 - Most children (97.5%) in the service area have a regular source of care. However, approximately 3,100 children in the service area do not have a regular source of care.
- While 58.5% of service area adults' usual source of care is a doctor's office, 22.3% usually access health care at a community health clinic and 10.8% usually access care at a hospital outpatient clinic. The remaining 8.4% of adults receive their usual source of care at a hospital emergency room or some other place.



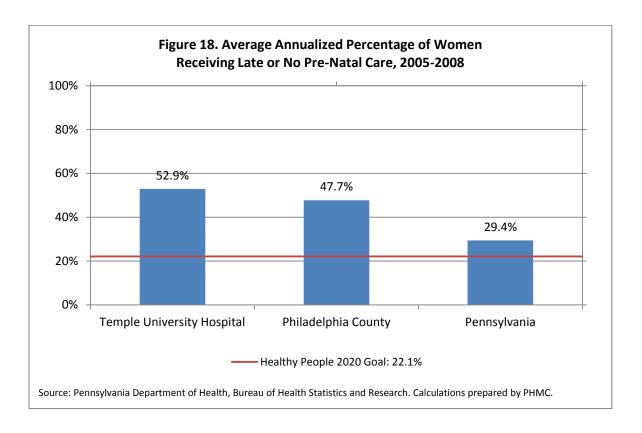


Pre-Natal Care

Receiving pre-natal care during the first trimester of pregnancy can help ensure that health concerns are identified and addressed in a timely manner.

- Less than one-half of women in Temple University Hospital's service area (47.1%) receive early pre-natal care, which is below the Philadelphia County average (52.3%) and far below the state average (70.6%) and has not met the Healthy People 2020 target goal (77.9%).
- In fact, more than one-half of women in the service area (52.9%) receive pre-natal care during the second or third trimester of pregnancy or no pre-natal care at all, representing an average of nearly 4,000 women annually in the service area (Figure 18).
- More than one-half of Asian women (57.1%) in the service area receive late or no pre-natal care compared to 46.3% of White women. The racial and ethnic percentages of women in the service area receiving late or no pre-natal care are either comparable with or higher than the county and higher than the state averages.





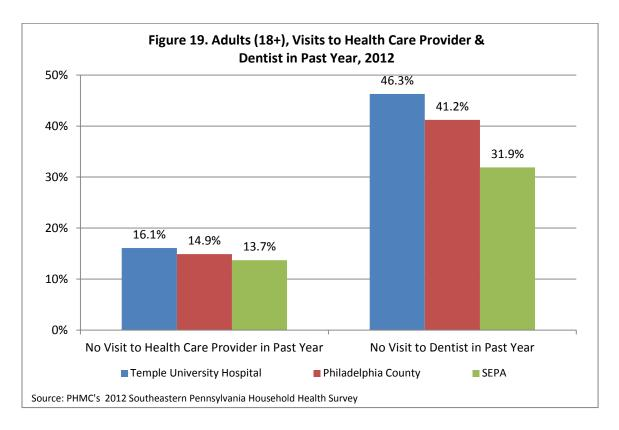
Utilization of Services

Regular health screenings can help identify health problems before they start. Early detection can improve chances for treatment and cure and help individuals to live longer, healthier lives. In the service area, more than one in ten (16.1%) adults did not visit a health care provider in the past year; this percentage represents 53,200 adults. (Figure 19)

Dental Visit

- One in two (46.3%) adults in the service area did not visit a dentist in the past year; this percentage represents 159,000 adults. This percentage has increased slightly since 2010 (43.8%) and is higher compared to adults in Philadelphia County (41.2%) and the SEPA region as a whole (31.9%). (Figure 19)
- The percentage of adults (46.3%) who did not visit a dentist in 2012 in the **service** area is considerably higher than for adults statewide (29.0%).⁷

⁷ 2011 Behavioral Risks of Pennsylvania Adults, PA Department of Health.



• In addition, 8.9% of children in the service area did not visit a dentist in the past year. This percentage is lower compared to children living in Philadelphia (15.1%) County and SEPA as a whole (9.3%).

Recommended Screenings

The following screenings have been recommended for preventative health for adults. As described below, many adults in the service area are not utilizing these services.

Blood Pressure

• 12.5% of adults in the service area did not have a blood pressure test in the past year; this percentage represents 43,000 adults. The percentage of adults who did not have a blood pressure test in the past year in the service area is higher compared to adults in the region (10.4%).

Colonoscopy

Regular screenings beginning at age 50 are fundamental in preventing colorectal cancer.

One in seven (14.6%) adults 50 years of age and older in the service area did not have a colonoscopy in the past ten years. Statewide, 65% of adults age 50 and over have had a colon cancer screening in the past ten years. The percentage of adults in the service area who did not have a colonoscopy in the past ten years is higher in 2012 compared to 2010 (14.6% versus 10.5%, respectively).

⁸ 2010 Behavioral Risks of Pennsylvania Adults, PA Department of Health.



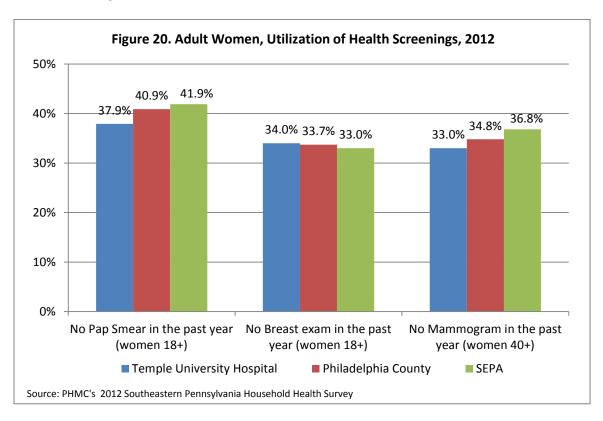
Pap Smear Test

Nearly one in four (37.9%) women in the service area did not receive a Pap Smear test in the
past year. This percentage represents approximately 75,200 women. The percentage of women
who have not received a Pap Smear test in the past year is slightly lower in the service area
compared to women in Philadelphia County (40.9%) and for SEPA as a whole (41.9%). (Figure
20)

Mammogram

The American Cancer Society recommends annual mammograms beginning at age 40 for women in good health.

• One third (33.0%) of women age 40 or older in the service area is not receiving this screening annually. This is lower than the statewide percentage (42.0%)⁹ and for the region as a whole (36.8%). (Figure 20)



Community Members underscore the data by expressing that women need more access to Gynecological and female specific services. Temple University Hospital community members expressed the need for more access to gynecological services including screenings for ovarian/cervical cancer. Community members believe there should be culturally competent education around health issues, especially for women. They claim that education requires rapport building to gain trust and overcome fears. In addition, many community members noted that violence against women and domestic violence are pressing issues in the community and are related to women's health.

_

⁹ 2011 Behavioral Risks of Pennsylvania Adults, PA Department of Health.



PSA or Rectal Exams for Prostate Cancer

• One-half (51.3%) of men ages 45 years and over in the service area did not have a screening for prostate cancer in the past year. The percentage of men who have not had a prostate exam in the past year is higher in the service area compared to SEPA as a whole (45.4%). Statewide, 53% of men ages 50 and over did not have this test.

In addition, community members discussed the need for health education. They felt that there is increased need for education around receiving cancer screenings and obesity/hypertension/diabetes screenings. Also, community members believe people must be made to realize the importance of receiving preventive screenings. Some community members noted that Einstein/American Diabetes Association provide education about diabetes, but many African Americans don't understand kidney disease.

Many community members thought that parents should be given the tools to properly educate their children and be "good" parents. It was proposed that families could educate themselves together. It was stressed that health education must be at the appropriate comprehension level for those it is intended to reach, even for those who are completely illiterate.

Health Behaviors

Nutrition

According to the USDA's MyPlate food guidelines, adults should eat four to five servings of fruits and vegetables daily. 10

- In the service area, eight in ten (81.5%) adults do not reach this recommended goal. Nationally, less than three-quarters of adults (74%) eat three or more servings of fruits and vegetables daily.¹¹
- Fast foods are high in unhealthy calories, saturated fats, sugar, and salt. **One-quarter (24.0%) of** adults in the service area eats fast food two or more times a week.

Exercise

The U.S. Department of Health and Human Services' 2008 Physical Activity Guidelines for Americans recommends that adults (ages 18-64) get two and a half hours of moderate aerobic physical activity each week.¹²

One in six (16.1%) of adults in the service area do not participate in any exercise. One-half (50.7%) of adults exercise three or more days a week as recommended. The Healthy People 2020 goal is to reduce the percentage of adults who participate in no leisure time physical activity to 32.6%.

¹⁰ The U.S. Departments of Agriculture, (2011). Dietary Guidelines Consumer Brochure. Retrieved online on October 23, 2012 at http://www.choosemyplate.gov/food-groups/downloads/MyPlate/DG2010Brochure.pdf

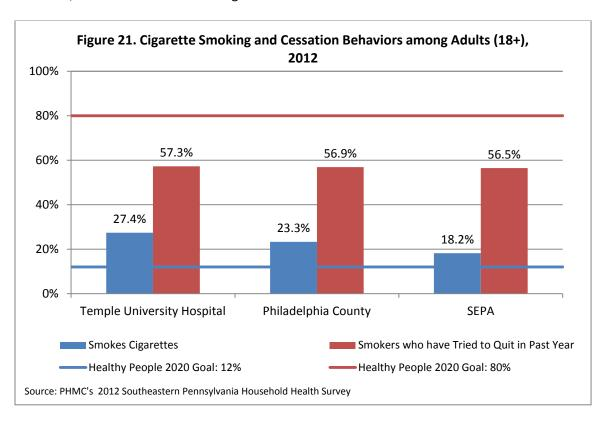
¹¹ U.S. Centers for Disease Control and Prevention. State-Specific Trends in Fruit and Vegetable Consumption Among Adults, 2000-2009 (2011).

¹² U.S.Department of Health and Human Services. 2008 Physical Activity Guidelines for Americans, 2008.



Tobacco Use

- One in four (27.4%) adults in service area currently smokes; this percentage is higher than the smoking rate statewide (22.4%) and for SEPA as a whole (18.2%). (Figure 21)
- The percentage of adults who smoke in the service area does not meet the Healthy People 2020 goal of 12%.¹³
- Nearly six in ten (57.3%) adults who smoke in the service area tried to quit in the past year.
- The percentage of adults in the service area who smoke has remained constant since 2010; in 2010, 27.2% of adults smoked cigarettes.



Alcohol Consumption

According to the Centers for Disease Control and Prevention (CDC), binge drinking is a common pattern of excessive alcohol use in the U.S. and is defined as five or more drinks on one occasion.¹⁴

One in three (34.4%) service area adults participated in binge drinking on one or more
occasions in the past month. The binge drinking percentage is higher than the statewide
percentage of 18.3%.¹⁵

¹³ 2011 Behavioral Risks of Pennsylvania Adults, PA Department of Health.

¹⁴ U.S. Centers for Disease Control and Prevention. Fact Sheets – Binge Drinking – Alcohol (2010).

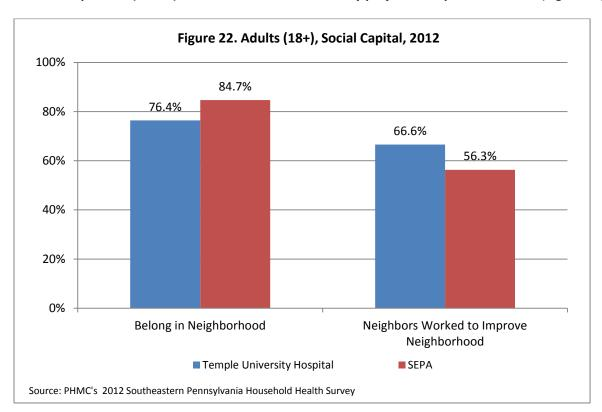
¹⁵ 2011 Behavioral Risks of Pennsylvania Adults, PA Department of Health.



Social Capital and Neighborhood

Neighborhood factors have important roles in the overall health and well-being of residents. Social capital is one measure used to understand an individual's neighborhood and role in that neighborhood.

• The majority (81.7%) of adults in service area feel like they belong in their neighborhood, and three-quarters (73.2%) have worked on a community project to improve the area. (Figure 22)



Best Methods for Sharing Health Information

Community members indicated that word of mouth and working with individuals one-on-one is the best way to address many health concerns in the community. Community members noted that input from the community is needed before creating programs. This may be difficult as communities are more fragmented than they used to be. People require education that is not passive and meets people where they are.

Faith based institutions, community organizations/meetings, block captains, schools, educational workshops in the community were mentioned as ways to disseminate information to the community and there needs to be a sustained relationship with a community based upon connections that already exist in institutions that they trust.

Several other programs were mentioned as ways to share health information including The Center in the Park program which teaches people to deal with their diabetes on their own and St. John's Church



partners to provide prostate screenings, mammograms and host health fairs. The church has over 2,000 members and also has a home visiting program for homebound and hospice patients.

Patient advocates were also thought to be needed in the community to help people navigate the health care system and not just a resource guide. Other ways to share information mentioned were:

- Printed media, including community and hospital-based newsletters and ethnic newspapers, including Comcast.
- Electronic media including TV broadcasts (including ethnic channels), public television and the internet/Facebook.
- City health officials/offices

HEALTH NEEDS OF SPECIAL POPULATIONS

One of the goals of this needs assessment is to identify the health needs of special populations across the service area. The following section focuses on the selected health status and access to care needs of special populations in the service area.

Health Status

- Within the service area nearly four in ten (38%) poor adults living below 150% of the Federal Poverty Level are in fair or poor health compared to 20.3% of non-poor adults. One in three Latino (34.1%) adults is in fair or poor health, followed by 28.8% of Black adults and 25.8% of White adults.
- Poor adults (41.8%) in the service area are more likely to have high blood pressure compared to non-poor (34.1%) adults. In the service area, more than four in ten (44.2%) Black adults have high blood pressure, followed by 36.9% of White adults and 28.6% of Latino adults.
- Poor adults are more likely to have been diagnosed with a mental health condition compared to
 the non-poor; nearly three in ten (28.8%) of poor adults have been diagnosed with a mental
 health condition compared to one in seven (14.5%) non-poor adults. Nearly three in ten (28.9%)
 Latino adults in the service area have been diagnosed with a mental health problem; this
 percentage is higher than for White (23.4%) and Black (17.6%) adults.
- One third of poor adults (33.3%) smoke cigarettes. Poor adults are more likely to smoke cigarettes compared to non-poor adults (22.7%).

Insurance Status

• One in four (27.6%) poor adults in the service area is uninsured compared to 19.1% of non-poor adults. Latino adults (30.4%) are more likely to be uninsured than are Black (21.8%) and White (16.6%) adults.

Other Barriers

The Temple University Hospital and North Philadelphia community members expressed that immigrants and non-English speaking residents of the area suffer from issues surrounding access to care, including Asian Americans and Latinos, especially if they are undocumented and lack coverage. Community



members indicated that **language barriers present obstacles to care** in the non-English speaking immigrant communities. Community members recognize language as a barrier for the Asian/Korean communities specifically as they attempt to access health care. They say the Language Line is ineffective and there are barriers accessing and utilizing interpreters/translators. Additionally, they would like interpreters to be present at each health care facility and for educational materials to be printed in other languages.

EXAMINATION OF SPECIAL DATA FOR TEMPLE UNIVERSITY HEALTH SYSTEM

The following is a brief examination of Temple University Health System inpatient data from January–December 2011. These data are for Temple University Hospital (Main Campus), Episcopal Division – Med/Surg, Temple Rehabilitation and Behavioral Health. These data were provided by Temple University Health System staff for the purpose of providing additional information to assess unmet needs for this community health needs assessment. Tables for these data are located in Appendix F.

- According to Temple University Hospital inpatient data, Temple University hospital had 28,132 inpatient admissions from January-December 2011, Episcopal had 852, Temple Rehab had 330 and Behavioral Health had 2,232. More inpatients were female than male at Temple University Hospital Main Campus (16,411 versus 11,721). There were slightly more females (441) than males (411) admitted to the Episcopal Division, but slightly more males than females admitted to both Temple Rehab (182 males versus 148 females) and at Temple's Behavioral Health Campus (1,213 males versus 1,018 females).
- The majority of patients at Temple University Hospital were Black (13,878) patients admitted, followed by White (5,906) patients and patients from other ethnic groups (8,348). At the Episcopal Division, there were slightly more White (254) patients admitted than Black (198) patients. At Temple Rehab, more Black (167) patients were admitted compared to White (88) patients. Similarly, more Black patients were admitted to Behavioral Health (1,154) than White (557) patients.

The average patient age differs across the hospitals. The average age for inpatient admissions for Temple University Hospital was 43.9 compared to 54.2 for the Episcopal Division and 60.5 for Temple Rehab. Temple's Behavioral Health division had an average patient age of 40.2.

- During the time period these data were collected, the mortality rate was 2.3% for Temple University Hospital, 0% for both Episcopal and Temple Rehab, and .1% for Temple's Behavioral Health division.
- Complication rates represent events that occurred in the hospital. They are deemed to have not been present at the time of admission. The complication rate was 14.1% at Temple University Hospital as compared to an expected rate of 13.6%, representing a deviation from the expected of 0.5%. Complication rates at the Episcopal Division were 1.4%, performing better than expected and the Rehabilitation Unit's rate was 22.2%, which was a 7.3% deviation.



• The average length of stay was 5.1 days at Temple University Main. The average length of stay at Temple's Behavioral Health division was 19.8 days, 11.9 days at Temple Rehab and 2.7 days at Episcopal division. The length of stay reflects the complexity of care delivered at each facility. All length of stay comparisons fell into the expected norms for the population served.



IV. UNMET COMMUNITY HEALTH NEEDS

UNMET NEEDS AND IDENTIFICATION PROCESS

The unmet health care needs for this service area were identified and prioritized by comparing the health status, access to care, health behaviors, and utilization of services for residents of the service area to results for the county and state and the Healthy People 2020 goals for the nation. In addition, for Household Health Survey measures, tests of significance were conducted to identify and prioritize unmet needs. Lastly, input from the community meeting participants was also used to further identify and prioritize unmet needs, local problems with access to care, and populations with special health care needs.

- In the Temple University Hospital service area, seven in ten (70.1%) adults rate their health as excellent, very good or good. A sizable percentage (29.9%) of adults are in fair or poor health; this percentage is higher than the statewide average¹⁶ (16.8%), the percentage in fair or poor health for the SEPA region as a whole (16.1%), and the percentage for Philadelphia County (22.9%).
- Heart disease is the leading cause of death in the service area. More than one-third (37.8%) of adults have been diagnosed with high blood pressure and one in five (18.9%) adults in the service area has been diagnosed with diabetes.
- Two in five (38.2%) adults in the service area are obese and one in three (29.9%) adults is overweight. Approximately one-quarter (24.6%) of children in the service area are obese and 11.2% are overweight. The percentage of obese children in the service area is higher than for SEPA as a whole (18.2%).
- One in five (24.4%) adults in the service area has been diagnosed with a mental health condition; this percentage represents 84,300 adults. Of those with a mental health condition, more than one-third (34.1%) is not receiving treatment for the condition.
- A sizable percentage of adults do not have any private or public health insurance; 24.7% of adults aged 18-64 in the service area are uninsured, representing 73,200 uninsured adults

For many SEPA Household Health Survey indicators, the findings for the service area were **statistically significantly worse (p<.01)** than the remainder of SEPA. These indicators could be prioritized for improvement. These areas are:

- Percentage of uninsured adults and adults without prescription drug coverage;
- Overweight or obese adults and children;
- Cigarette smoking and problem drinking among adults;
- Adults and older adults in fair or poor health and with asthma, diabetes and high blood pressure; and

-

¹⁶ 2011 Behavioral Risks of Pennsylvania Adults, PA Department of Health.



Dental visits among children.

Preliminary analysis of the quantitative and qualitative data collected shows that the unmet health care needs of the residents of this service area include the following prioritized needs:

- Access to primary and preventive care for adults and children, particularly those individuals living in poverty, and who are uninsured or underinsured.
- Access to dental care, prescription coverage for adults and children, and mental health services for women and older adults.

Priority unmet needs in this area also include increased educational programs to address:

- Cultural and language barriers particularly among non-English speakers;
- Heart disease, and cancer management for all residents;
- Smoking prevention, interventions, and cessation programs;
- Overweight and obese children and adults;
- Access to long cost health insurance; and
- Health education about healthy lifestyles and disease management.

Many of these unmet needs are already being addressed in the service area by the hospital, other health care providers, government, and local non-profits. In addition, many of these unmet needs are not within the hospital's mission. This list should be used to assist the hospital in addressing these needs in their needs assessment implementation plan.



APPENDIX A: COMMUNITY MEETING ATTENDEES



Temple University Hospital Community Meeting

Community Health Needs Assessment July 17, 2012 List of Participants (7)

Title **Email** Phone No. **Area of Expertise** Name Agency imja.choi@verizon.net Agency with special knowledge of the Im Ja Choi **Executive Director** Penn Asian Senior 215-572-1234 and Founder Services, Inc (PASSI) health needs of the community; Leaders or members of medically underserved low income and minority populations with chronic disease needs in the community served by the hospital facility; health care provider- ailing English limited Asian seniors Apeler Burn MUCS Apeler.Barnes 267-258-3111 Bobby J. Williams 215-221-5257 Verna Tyner Founder Tioga United Tiogaunited@hotmial.com 215-227-2858 Community-based nonprofit organization focused on community rebuilding Tioga United Joseph Dner Jlt5033@yahoo.com 215-665-2060 Community-based nonprofit organization focused on community rebuilding Safiyah Abdul Latif Community-based organization focused Safiyah1@aol.com Block Captains' 215-457-4042 Committee of Nicetown on community development (BCCN) Non-profit organization creating public art Director Kim Niemala **COSACOSA** kim@cosacosa.org 215-385-255 specific to neighborhoods



Temple University Hospital Community Meeting

Community Health Needs Assessment July 18, 2012 List of Participants (4)

Name	Title	Agency	Email	Phone No.	Area of Expertise
Stephanie Phillips		Zion Bapt. Church	cfullenwel@aol.com slphillips5350@aol.com	215-913-4111	Nonprofit organization- religious
Ann Myers	Vice President of Programs and Services	Women's Christian Alliance	amyers@wcafamily.org	215-236-9911	Agency with special knowledge of the health needs of the community (African Americans); Nonprofit organization-religious.
George Van Norton	Church Administrator	Zion Baptist Church	zionbaptphila@aol.com	215-4990-5884	Nonprofit organization- religious
Majeedah Rashid	Executive Vice President	Nicetown CDC	majeedah@nicetowncdc.org	215-329-1825	Agency with special knowledge of the health needs of the community; Community based organization



Episcopal Hospital Community Meeting

Temple University Hospital Community Health Needs Assessment July 16, 2012

List of participants (n=8)

Name	Title	Agency	Phone	Email	Area of Expertise
Virginia Bernier	Chief of Staff	COMHAR, Inc.	215- 203-3000 (main)		Leaders or members of medically
					underserved low income and
					minority populations with chronic
					disease needs in the community
					served by the hospital facility
					(behavioral health); Community
					health centers
					focused on behavioral health;
					Nonprofit org; Healthcare provider
Robert Miele	Vice President	COMHAR, Inc.	215- 203-3000 (main)		Leaders or members of medically
	for Adult Services				underserved low income and
					minority populations with chronic
					disease needs in the community
					served by the hospital facility
					(behavioral health); Community
					health centers
					focused on behavioral health;
					Nonprofit org; Healthcare provider
Kevin		Lutheran Settlement	215-426-8610 x 203		Special knowledge or expertise in
Musselman		House			public health
					(violence); Nonprofit organization,
					including those focused on health
					issues; Community-based
					organizations
					Focused on domestic violence,
					education, and homeless services
Keila Canete	Program	Maternity Care Coalition		kcanete@momobile.org	Nonprofit organization focused on
	Manager,		215- 972-0700 (main)		maternal and child health
	MOMobile				



Naima Black	Program Manager	Maternity Care Coalition	215- 972-0700 (main)	nblack@maternitycareco alition.org	Nonprofit organization focused on maternal and child health
Fiana Gass		1950 N. 16 th st.			
Melanie Ficke	Program Coordinator	Congreso	215-763-8870 ext. 1909	fickem@congreso.net	Agency with special knowledge of the health needs of the community (Latinos); Community-based organization with expert focus in the Latino community and health, education, economic and social services
Cheryl Pope	Deputy Vice President, Human Services	Asociacion Puertorriquenos en Marcha	267-296-7351	cheryl.pope@apmphila.or g	Agency with special knowledge of the health needs of the community (Latinos); Nonprofit organization with expert focus in the Latino community; Health care provider, including behavioral health



Center City Community Meeting

Community Health Needs Assessment July 24, 2012 List of participants (12)

Name	Title	Agency	Phone	Email	Area of Expertise
Christina Miller	Senior Program Director	Health Promotion Council of SEPA	215-731-6153	christinam@phmc.org	Public health; nonprofit organization with focus on health
Keiren O'Connell	Regional Program Director – Tobacco Control	Health Promotion Council of SEPA		koconnell@phmc.org	Public health; nonprofit organization with focus on health
Stuart Katz	Director	Philadelphia Health Center #10	215-685-0602	Stuart.katz@phila.gov	Public health; Community Health Center focused on medically underserved low income and minority populations
Courtney Grove	Program Associate	Health Promotion Council of SEPA	267-773-4372	cgrove@phmc.org	Public health; nonprofit organization with focus on health
Marcella Daniels	Chief of Staff	Seventh Senatorial District	215-879-777	mdaniels@pasenate.com	Local government official
Cyndi Dinger	Director of Nutrition and Client Services	Metropolitan Area Neighborhood Nutrition Alliance (MANNA)	215-496-2662 X 122	cdinger@mannapa.org	Nonprofit organization focused on nutrition, especially for underserved low income and minority persons living with HIV/AIDS
Lynn Trombetta	Assistant Executive Director	Aid for Friends		afflynnt@yahoo.com	Nonprofit organization that provides emergency shelter, transitional housing and other supportive services to individuals and families facing homelessness.



Kevin Burns	Executive Director	ActionAIDS	215-981-3338	kburns@actionaids.org	Nonprofit organization providing services works in partnership with people living with or affected by HIV/AIDS, to sustain and enhance their quality of life.
Elisha Coffey	Housing Systems Advocate	Mental Health Association of Southeastern Pennsylvania	267-507-3813	ecoffey@mhasp.org	Nonprofit organization providing mental health and social services and advocacy for adults, families, and youth
Martin Nock	President & CEO	Communities In Schools of Philadelphia, Inc.	267-386-4671	sellis@cisphi.org	Nonprofit organization providing services to youth to help them stay in school
Mary Jane Morrison	Social Worker	Maternity Care Coalition	215-989-3548	mmorrison@maternitycar ecoalition.org	Public health; Nonprofit organization to improve the health and wellbeing of mothers and children
Priscilla Koutsouradis	Communications Director	Delaware Valley Healthcare Council of HAP	215-906-2739	priscillak@dvhc.org	Nonprofit organization of hospitals in the Delaware Valley



West/Southwest Philadelphia Community Meeting

Boys Latin Charter School July 10, 2012 List of Participants (18)

Name	Title	Agency	Email	Phone No.	Area of Expertise
Joan Bland	Director	Philadelphia Health Center 4	Joan.bland@phila.gov	215-685-7630	Community Health Center focused on medically underserved, low income and minority populations; Public Health
Gwendolyn Bailey	Executive Director	Youth Service, Inc.	gbailey@ysiphila.org	215-222-3262 x27	Nonprofit that strengthens the family unit, helping at-risk teens and promoting child safety
Deborah Butler	Community Outreach Coordinator	Sickle Cell Disease Association of American, Philadelphia Delaware Valley Chapter	dbutler.scdaa@verizon.net	215-471-8686	Nonprofit organization that serves persons and families affected by sickle cell disease. Leader of medically underserved minority population with chronic disease.
Rick Spector	Community Relations Director	Philadelphia Corporation for Aging	rspector@pcaphl.org	215-765-9000 x5340	Nonprofit organization serving as Philadelphia county's Area Agency on Aging.
Jeannel Tillman		Intercultural Family Services Healthy Start	Jeannel.tillman@ifsinc.org	215-386-1298 x289	Public Health. Nonprofit community-based organization focused on maternal and child health issues.
Lorna Peterson	Community Empowerment Liaison	The Enterprise Center CDC	lpeterson@theenterprisecent ercdc.org		Community-based organization. Leader of medically underserved minority population.
Shirley Randleman	President	52nd Street Business Association	Philabtyshowcase@aol.com	215-900-3035	Community-based organization. Leader of medically underserved minority population.
Sr. Mary Lydon, IHM	Parish Service Director	St. Cyprian Roman Catholic Church	Sntcyprian_srmary@verizon.n et	(215) 747-3250	Public health. Health care provider.
Patricia Pate	Director	Philadelphia Health Center 3	Patricia.pate@phila.gov	(215) 685-7521	Community Health Center focused on medically underserved, low income and minority populations; Public



					Health
Mary Jane Morrison	Social Worker	Maternity Care Coalition	mmorrison@maternitycareco alition.org	215.972.0700 x 3548	Public Health. Nonprofit to improve maternal and child health and wellbeing through direct services and advocacy.
Jakasha Johnson	High School Site Coordinator	Maternity Care Coalition	jjohnson@maternitycarecoali tion.org	215-386-3801	Public Health. Nonprofit to improve maternal and child health and wellbeing through direct services and advocacy.
Kate Kozeniewski		Family Practice and Counseling Network – Health Annex	kkozeniewski@fpcn.com	267-350-5185	Public Health. Community Health Center focused on medically underserved, low income, minorities, and chronic disease
Naomi Brown	Parish Nurse Facilitator	St. Cyprian Roman Catholic Church	Nbrown9663@aol.com	215-696-7819	Public Health. Health care provider
Jessica Lewis	Consultant	PBS Consulting	jessicalewism@gmail.com	267-563-8190	Leader of medically underserved minority population.
Rose Martin	Member, Board of Directors	Mercy Philadelphia Hospital			Leader of medically underserved minority population.
Kathleen Stephens	Director of Outreach Services	Mercy Philadelphia Hospital	kstephens@mercyhealth.org	215-748-9420	Public health. Health care provider focused on medically underserved, low income and minority populations with chronic disease
Sr. Suzanne Gallagher, RSM	Vice President of Mission Services	Mercy Philadelphia Hospital	sgallagher@mercyhealth.org	215-748-9313	Health care provider
Maddie D'Ancona	Director of Strategic Planning	Mercy Health System SEPA	md'ancona@mercyhealth.org	610-567-6354	Health care provider



Northeast Philadelphia Community Meeting

Holy Family University May 30, 2012

List of Participants (34)

NAME	Title	ORGANIZATION	TELEPHONE NUMBER	E-MAIL ADDRESS	Area of Expertise
Kelly Andrews	Health Representative	American Cancer Society	215-985-5310	Kelly.Andrews@cancer.org	Leaders of medically underserved low income and minority populations with chronic disease needs in the community (cancer)
Karen Gurmankin	Field Representative, Congressional District Office	U.S. Rep. Allyson Schwartz	215-335-3355	Karen.Gurmankin@mail.house.gov	Local government official
Barry Stucker	President	Temple Beth Ami	215-673-2511	Bethami1929@yahoo.com	Nonprofit organization- religious
Denise Mallon	Legislative Assistant	Pa. Sen. Stack	215-281-2539	dmallon@pasenate.com	Local government official
Anthony Szuszczewicz	Chairman of the Board	Nazareth Hospital	267-334-5764	tonyzy@aol.com	Leaders or members of medically underserved low income and minority populations with chronic disease needs in the community served by the hospital facility; Health care provider
Joe Cascerceri		Nazareth Hospital	267-334-5764	joecascerceri@hotmail.com	Leaders or members of medically underserved low income and minority populations with chronic disease needs in the community served by the hospital facility; Health care provider
Barbara Tantum	Director of Planning	Holy Redeemer Hospital	215-938-4662	btantum@holyredeemer.com	Leaders or members of medically underserved low income and minority populations with chronic



					disease needs in the community served by the hospital facility; Health care provider
Joyce Dence	Staff/Parish Relations Committee	Holmesburg United Methodist Church	215-333-2561	joycedence@comcast.net	Nonprofit organiation- religious
Judy Donnolly		Holmesburg United Methodist Church	267-496-7740	mm7donn@aol.com	Nonprofit organiation- religious
Stan Rynkiewicz	Administrator	Deer Meadows	215-624-6078	srynkiewicz@bhpservices.org	Special knowledge or expertise in public health (seniors); Nonprofit organizationsenior center; Health care provider
Brian Levesque	Administrator for Personal Care and Independent Living	Deer Meadows	215-624-7575	blevesque@deer-meadows.org	Special knowledge or expertise in public health (seniors); Nonprofit organizationsenior center; Health care provider
Lisa Sofia	President and CEO	Deer Meadows	215-624-7575	lsofia@deer-meadows.org	Special knowledge or expertise in public health (seniors); Nonprofit organizationsenior center; Health care provider
Joy Marotto	Director of Geriatric Care Management	Senior Care Partners	215-796-0005	jmarotto@chs-adphila.org	Special knowledge or expertise in public health (seniors); Health care provider
Veronica Gibbone	Director	Immaculate Mary Home	215-992-1822	vgibbone@chs-adphila.org	Special knowledge or expertise in public health (seniors); Nonprofit organization, religious; Health care provider
Christopher Hess	Coordinator, Center for Small Business Education, Growth & Training	Community College of Phila	215-501-4469	chess@ccp.edu	Academic expert
Rich Simon	Community Relations Officer	Philadelphia Police Dept 7 th Dist	215-686-3070	RSimonPPD07@comcast.net	Agency with special knowledge of the health needs of the community



Jack Conroy	Owner	Conroy Caterers	215-722-8082		Private business
Tiffani Coalison	Sales and Marketing	Deer Meadows	267-808-2671	tcoalison@deer-meadows.org	Special knowledge or expertise in public health (seniors); Nonprofit organizationsenior center; Health care provider
Jonathan Hood		PA. Rep. Kevin Boyce	215-331-2600	skaplan@pahouse.net	Local government official
Lorre Jackson	Peer Support Specialist	DePaul House	215-438-3991	lorrejackson@gmail.com	Special knowledge or expertise in public health (homeless); Nonprofit organization with a focus on housing; Health care provider (physical and behavioral)
Rev. Dennis Boyle	Pastor	St. Jerome Parish	215-333-4461	Dp6718@aol.com	Nonprofit organization-religious
Sharon Nendza	Principal	St. Jerome Parish	215-333-4461	snendza@hotmail.com	Nonprofit organization-religious ; Academic expert
Bruce Miller	President	Imaging Management Associates (IMA)	610-558-1515	bmiller@openmricenters.net	Health care provider
Abby Gilbert	Program Manager	Rhawnhurst NORC at Jewish Federation of Greater Philadelphia	215-320-0351	agilbert@jfgp.org	Special knowledge or expertise in public health (older adults); Nonprofit organization – religious with a focus on seniors
Sr. Mary Ann Dillon	Senior Vice- President for Mission	Mercy Health System		mdillon@mercyhealth.org	Leaders or members of medically underserved low income and minority populations with chronic disease needs in the community served by the hospital facility; Health care provider
Bill Schoppe	Intellectual Disabilities Director	PATH, Inc.	215-728-4634	bschoppe@pathcenter.org	Special knowledge or expertise in public health-behavioral health, intellectual



					disabilities; Health care provider
Christien Ronser	Dean	Holy Family University	267-341-3293	cronser@holyfamily.edu	Academic expert
Katie Cloud	Representative	VITAS Hospice	215-840-9128	Kathleen.cloud@vitas.com	Special knowledge or expertise in public health (end of life); Healthcare provider
Danielle Stephens	Director of Community Development	Arthritis Foundation	215-574-3060	dmstephens@arthritis.com	Special knowledge or expertise in public health (arthritis); Leaders of medically underserved low income and minority populations with chronic disease needs (arthritis); Nonprofit organization
Michael Touchstone	Fire Paramedic Service Chief, EMS training	Phila Fire Dept/EMS	215-685-8969	Michael.touchstone@phila.gov	Health care provider- emergency services
Francis Bachmayer	District Captain	Phila Police Dept 15 th Dist	215-332-7747	Police.co_15@phila.gov	Agency with special knowledge of the health needs of the community
Marc Collazzo	District Office Manager	Pa. Rep. John Taylor	215-744-2600	mcollazzo@pahousegop.com	Local government official
Rev. Rich Connor	Assistant Pastor	Nativity BVM	215-739-2735	richconnor@yahoo.com	Nonprofit organization-religious
Maryanne Benner	Vice President	Citizens Bank	215-251-5100	maryannetbenner@gmail.com	Private business



North/Northwest Philadelphia Community Meeting

The York House June 26, 2012 List of Participants (4)

Name Organization Title Telephone **Email Area of Expertise** Number Beloved St. John Elder Mbeauford.bsj@verizon.net Leader of a medically underserved Michael Beauford 215-329-5140 **Evangelistic Church** low income and minority population with chronic disease needs in the community served by the hospital facility Nonprofit organization, religious; Communitybased organization Leader of a medically underserved Myke Davis Beloved St. John Deacon 215-329-5140 davismiro@aol.com **Evangelistic Church** low income and minority populations with chronic disease needs in the community served by the hospital facility Nonprofit organization, religious; Communitybased organization **Health Promotion** mmarthol@centerinthepark.org Marie-Monique Center In the Park 215-848-7722 Special knowledge or expertise in public health Marthol-Clark Coordinator (seniors); Non-profit organizationcommunity center for seniors; mmccoy@centerinthepark.org Special knowledge or expertise in Megan McCoy Center in the Park Director of Grant 215-848-7722 public health Research & (seniors); Non-profit organization-Development community center for seniors;



APPENDIX B: CENSUS TABLES



Temple University Hospital's Service Area

	Table 2. Latino Population by Specific Origin, U.S. Census										
Total Population		20	00	2010		2013		2018			
		476,785		469	469,034		475,643		484,961		
		Freq.	%	Freq.	%	Freq.	%	Freq.	%		
Cuban	Cuban	1,161	(0.2)	1,227	(0.3)	1,389	(0.3)	1,483	(0.3)		
Specific	Mexican	2,445	(0.5)	4,699	(1.0)	3,961	(0.8)	3,934	(0.8)		
Origin	Puerto Rican	74,127	(15.5)	92,129	(19.6)	99,243	(20.9)	108,381	(22.3)		
	Other	16,552	(3.5)	17,209	(3.7)	22,413	(4.7)	23,778	(4.9)		
Source: Nielse	n-Claritas Pop-Fact	ts Database and	l 2010 U.S. Cer	isus.		*		*			

	Table 3. Population by Detailed Asian Origin, U.S. Census										
		2000		20	10	20	13	2018			
Tota	al Population	476,	,785	469	,034	475	,643	484,961			
		Freq.	%	Freq.	%	Freq.	%	Freq.	%		
	Indian	2,464	(0.5)	2,466	(0.5)	2,097	(0.4)	2,135	(0.4)		
	Cambodian	2,511	(0.5)	2,242	(0.5)	3,133	(0.7)	3,204	(0.7)		
	Chinese	3,558	(0.7)	3,425	(0.7)	2,725	(0.6)	2,666	(0.5)		
	Filipino	1,374	(0.3)	1,313	(0.3)	915	(0.2)	904	(0.2)		
	Hmong	80	(0.0)	67	(0.0)	N	D	N	D		
Asian Origin	Japanese	96	(0.0)	107	(0.0)	87	(0.0)	102	(0.0)		
G.1.g	Korean	1,563	(0.3)	1,590	(0.3)	1,099	(0.2)	1,172	(0.2)		
	Laotian	318	(0.1)	271	(0.1)	410	(0.1)	428	(0.1)		
	Thai	27	(0.0)	31	(0.0)	141	(0.0)	152	(0.0)		
	Vietnamese	4,828	(1.0)	4,463	(1.0)	6,192	(1.3)	6,367	(1.3)		
	Other	1,381	(0.3)	1,375	(0.3)	2,578	(0.5)	2,559	(0.5)		

ND=Not Displayed. Percentages are not calculated and displayed when the count is less than 10.



	Ta	able 4. Soc	io-Econor	nic Indicat	ors, U.S. C	Census			
	200	00	20:	10	2013		20	18	
	Total Population	476,	785	469,034		475,643		484,961	
		Freq.	%	Freq.	%	Freq.	%	Freq.	%
	Less than HS	109,075	(39.8)	82,539	(31.1)	80,533	(28.6)	84,879	(28.5)
Education	HS graduate	142,252	(51.9)	155,329	(58.5)	168,808	(60.1)	179,283	(60.2)
	College or more	22,850	(8.3)	27,560	(10.4)	31,762	(11.3)	33,501	(11.3)
	Employed	149,677	(84.6)	156,195	(85.4)	156,393	(80.0)	159,410	(80.0)
Employment	Unemployed	27,147	(15.4)	26,654	(14.6)	39,146	(20.0)	39,888	(20.0)
Poverty	Families living in poverty w/o children	5,376	(13.9)	30,634	(28.7)	34,917	(32.9)	35,556	(32.7)
Status	Families living in poverty with children	25,934	(36.5)	24,701	(37.3)	26,960	(43.1)	27,452	(42.9)
Renter-occupied		68,442	(41.2)	82,569	(49.4)	84,327	(49.5)	86,635	(49.7)
Unit Type	97,755	(58.8)	84,503	(50.6)	85,952	(50.5)	87,809	(50.3)	
Median Ho	ousehold Income	24,268		28,241		24,685		24,702	
Source: Nielsen-Clar	ritas Pop-Facts Database and 2	010 U.S. Censu	s.					•	



Philadelphia County

Table 5. Socio-Demographic Indicators, U.S. Census									
		200	0	201	0	201	3	201	8
Total I	Population	1,517,550		1,526,006		1,548,343		1,579,838	
		Freq.	%	Freq.	%	Freq.	%	Freq.	%
	0-17	383,469	(25.3)	343,837	(22.5)	346,802	(22.4)	356,622	(22.6)
Age	18-44	612,613	(40.4)	638,082	(41.8)	639,228	(41.3)	633,595	(40.1)
Age	45-64	307,746	(20.3)	358,778	(23.5)	365,043	(23.6)	368,317	(23.3)
	65+	213,722	(14.1)	185,309	(12.1)	197,270	(12.7)	221,304	(14.0)
Gender	Male	705,107	(46.5)	719,813	(47.2)	732,377	(47.3)	750,916	(47.5)
Gender	Female	812,443	(53.5)	806,193	(52.8)	815,966	(52.7)	828,922	(52.5)
	White	644,395	(42.5)	562,585	(36.9)	551,134	(35.6)	533,069	(33.7)
	Black	646,123	(42.6)	644,287	(42.2)	650,865	(42.0)	659,449	(41.7)
Race/Ethnicity*	Asian	67,119	(4.4)	95,521	(6.3)	103,633	(6.7)	115,866	(7.3)
	Other	30,985	(2.0)	36,002	(2.4)	37,833	(2.4)	40,577	(2.6)
	Latino	128,928	(8.5)	187,611	(12.3)	204,878	(13.2)	230,877	(14.6)
	English			1,108,940	(80.2)	1,142,550	(79.0)	1,166,400	(79.1)
Language	Spanish			126,518	(9.1)	140,265	(9.7)	142,357	(9.7)
Spoken at Home	Asian Language			55,172	(4.0)	67,214	(4.7)	68,158	(4.6)
	Other			92,743	(6.7)	95,388	(6.6)	97,064	(6.6)

Source: Nielsen-Claritas Pop-Facts Database and 2010 U.S. Census.



	Table 6. Latino Population by Specific Origin, U.S. Census											
		2000		2010		2013		2018				
Tota	l Population	1,517,550		1,526,006		1,548,343		1,579,838				
		Freq.	%	Freq.	%	Freq.	%	Freq.	%			
	Cuban	2,730	(0.2)	3,351	(0.2)	4,010	(0.3)	4,504	(0.3)			
Specific	Mexican	6,220	(0.4)	13,550	(0.9)	14,439	(0.9)	16,180	(1.0)			
Origin	Origin Puerto Rican 91,527 (6.0) 122,358 (8.0) 142,034 (9.2) 160,569 (10.											
	Other 28,451 (1.9) 33,852 (2.2) 44,395 (2.9) 49,624 (3.1)											
Source: Nielse	n-Claritas Pop-Fact	ts Database and	1 2010 U.S. Cer	nsus.	·	-	·	-				

	Table 7. Population by Detailed Asian Origin, U.S. Census										
		2000		20	10	2013		2018			
Tota	al Population	1,517	7,550	1,526	1,526,006		3,343	1,579,838			
		Freq.	%	Freq.	%	Freq.	%	Freq.	%		
	Indian	12,819	(0.8)	16,184	(1.1)	22,413	(1.4)	24,897	(1.6)		
	Cambodian	6,570	(0.4)	7,529	(0.5)	12,063	(0.8)	13,563	(0.9)		
	Chinese	17,390	(1.1)	22,156	(1.5)	28,484	(1.8)	31,870	(2.0)		
	Filipino	4,012	(0.3)	4,744	(0.3)	4,196	(0.3)	4,697	(0.3)		
	Hmong	122	(0.0)	121	(0.0)	N	D	N	D		
Asian Origin	Japanese	1,216	(0.1)	1,603	(0.1)	1,078	(0.1)	1,210	(0.1)		
J. 18	Korean	6,556	(0.4)	8,167	(0.5)	5,875	(0.4)	6,551	(0.4)		
	Laotian	1,001	(0.1)	1,159	(0.1)	1,471	(0.1)	1,668	(0.1)		
	Thai	301	(0.0)	390	(0.0)	331	(0.0)	361	(0.0)		
	Vietnamese	11,608	(0.8)	13,454	(0.9)	18,046	(1.2)	20,238	(1.3)		
	Other	6,059	(0.4)	7,610	(0.5)	10,633	(0.7)	11,891	(0.8)		
Source: Nielsen	n-Claritas Pop-Facts	Database and 20	010 U.S. Census	ш 5.							

ND=Not Displayed. Percentages are not calculated and displayed when the count is less than 10.



	Table 8. Socio-Economic Indicators, U.S. Census									
		2000		20:	10	2013		20	18	
	Total Population	1,517	,550	1,526	1,526,006		1,548,343		9,838	
		Freq.	%	Freq.	%	Freq.	%	Freq.	%	
	Less than HS	278,090	(28.8)	204,770	(21.4)	202,166	(20.0)	212,004	(20.0)	
Education	HS graduate	515,466	(53.3)	549,620	(57.5)	580,174	(57.5)	610,835	(57.6)	
	College or more	172,641	(17.9)	200,952	(21.0)	226,748	(22.5)	237,989	(22.4)	
FI	Employed	584,957	(89.1)	609,989	(89.5)	618,227	(85.4)	627,399	(85.4)	
Employment	Unemployed	71,582	(10.9)	71,251	(10.5)	105,990	(14.6)	107,644	(14.6)	
Poverty	Families living in poverty w/o children	14,113	(8.9)	65,373	(18.7)	71,644	(20.7)	73,102	(20.7)	
Status	Families living in poverty with children	51,146	(26.0)	49,368	(27.0)	53,139	(30.0)	54,189	(30.0)	
Renter-occupied		240,438	(40.7)	275,200	(45.9)	280,570	(46.0)	287,980	(46.1)	
Unit Type	349,633	(59.3)	324,536	(54.1)	329,537	(54.0)	336,372	(53.9)		
Median Ho	ousehold Income	31,011		37,509		34,341		34,386		
Source: Nielsen-Clar	ritas Pop-Facts Database and 2	010 U.S. Censu	S.	U.				U.		



Pennsylvania

Age 18-44	2018 12,910,005 Freq. % ,735,591 (21.2) ,329,955 (33.5) ,485,718 (27.0)
Freq. % Freq. % Freq. % Freq. % [21.6] 2,760,909 (21.6) 2,760,909 [21.6] 2	Freq. % ,735,591 (21.2) ,329,955 (33.5) ,485,718 (27.0)
Age 0-17 2,922,256 (23.8) 2,792,155 (22.0) 2,760,909 (21.6) 2,760,909 (21.	,735,591 (21.2) ,329,955 (33.5) ,485,718 (27.0)
Age 18-44	,329,955 (33.5) ,485,718 (27.0)
Age 45-64 2,836,833 (23.1) 3,562,748 (28.0) 3,572,415 (27.9) 3,665+ 1,919,144 (15.6) 1,959,307 (15.4) 2,092,204 (16.4) 2,665 Male 5,929,727 (48.3) 6,190,363 (48.7) 6,233,014 (48.8) 6,190,363	,485,718 (27.0)
45-64 2,836,833 (23.1) 3,562,748 (28.0) 3,572,415 (27.9) 3,465+ 1,919,144 (15.6) 1,959,307 (15.4) 2,092,204 (16.4) 2,475 (Male 5,929,727 (48.3) 6,190,363 (48.7) 6,233,014 (48.8) 6,190,363	
Male 5,929,727 (48.3) 6,190,363 (48.7) 6,233,014 (48.8) 6,	
	,358,741 (18.3)
Condor !	,296,695 (48.8)
Gender Female 6,351,299 (51.7) 6,512,016 (51.3) 6,552,532 (51.2) 6,0	,613,310 (51.2)
White 10,484,203 (84.4) 10,094,652 (79.5) 10,010,316 (78.3) 9,3	,886,505 (76.6)
Black 1,224,612 (9.9) 1,327,091 (10.4) 1,363,150 (10.7) 1,4	,416,944 (11.0)
Race/Ethnicity* Asian 219,813 (1.8) 346,288 (2.7) 377,857 (3.0) 4	423,710 (3.3)
Other 93,350 (0.8) 214,688 (1.7) 233,021 (1.8) 2	260,790 (2.0)
Latino 394,095 (3.2) 719,660 (5.7) 801,202 (6.3) 9	922,056 (7.1)
English 10,772,932 (89.9) 10,833,087 (89.9) 10,	0,922,744 (89.9)
	512,994 (4.2)
Spoken at Home Asian Language 203,715 (1.7) 205,074 (1.7) 2	206,626 (1.7)
Other 491,312 (4.1) 498,532 (4.1) 5 *White, Black, Asian and Other races exclude Latinos.	502,797 (4.1)

Source: Nielsen-Claritas Pop-Facts Database and 2010 U.S. Census.



	Table 10. Latino Population by Specific Origin, U.S. Census											
		2000		2010		2013		2018				
Tota	l Population	12,281,026		12,702,379		12,785,546		12,910,005				
		%	Freq.	%	Freq.	%						
	Cuban	10,349	(0.1)	18,289	(0.1)	21,079	(0.2)	24,204	(0.2)			
Specific Mexican 55,196 (0.5) 126,192					(1.0)	139,869	(1.1)	161,250	(1.3)			
Origin Puerto Rican 228,579 (1.9) 378,312 (3.0) 425,291 (3.3) 489,598 (3.8)									(3.8)			
	Other 99,971 (0.8) 199,318 (1.6) 214,963 (1.7) 247,004 (1.9)											
Source: Nielse	n-Claritas Pop-Fact	ts Database and	l 2010 U.S. Cer	nsus.								

	Table 11. Population by Detailed Asian Origin, U.S. Census										
		2000		20	10	2013		20	18		
Tota	l Population	12,281,026		12,702,379		12,785,546		12,910,005			
		Freq.	%	Freq.	%	Freq.	%	Freq.	%		
	Indian	57,232	(0.5)	102,096	(0.8)	113,804	(0.9)	127,642	(1.0)		
	Cambodian	8,533	(0.1)	16,708	(0.1)	16,033	(0.1)	17,929	(0.1)		
	Chinese	48,715	(0.4)	80,119	(0.6)	87,096	(0.7)	97,775	(0.8)		
	Filipino	756	(0.0)	18,554	(0.2)	22,544	(0.2)	25,283	(0.2)		
	Hmong	6,979	(0.1)	2,853	(0.0)	167	(0.0)	186	(0.0)		
Asian Origin	Japanese	31,611	(0.3)	5,708	(0.0)	6,508	(0.1)	7,298	(0.1)		
- 0	Korean	2,215	(0.0)	39,755	(0.3)	42,507	(0.3)	47,755	(0.4)		
	Laotian	14,508	(0.1)	2,854	(0.0)	3,079	(0.0)	3,446	(0.0)		
	Thai	1,675	(0.0)	2,755	(0.0)	2,817	(0.0)	3,133	(0.0)		
	Vietnamese	30,022	(0.2)	45,358	(0.4)	47,332	(0.4)	53,081	(0.4)		
	Other	17,579	(0.1)	10,014	(0.1)	39,080	(0.3)	43,753	(0.3)		
Source: Nielsen-	Claritas Pop-Facts	Database and 20	010 U.S. Census			-		•			



Table 12. Socio-Economic Indicators, U.S. Census									
		2000)	2010	0	2013		201	8
	Total Population	12,281,	026	12,702,379		12,785,546		12,910,005	
		Freq.	%	Freq.	%	Freq.	%	Freq.	%
	Less than HS	1,494,731	(18.1)	1,003,960	(11.6)	1,032,950	(11.8)	1,052,892	(11.8)
Education	HS graduate	4,922,960	(59.6)	5,314,065	(61.4)	5,353,792	(61.3)	5,457,313	(61.3)
	College or more	1,846,734	(22.3)	2,336,804	(27.0)	2,347,391	(26.9)	2,392,861	(26.9)
FIn	Employed	5,653,298	(94.4)	5,842,995	(90.4)	5,964,251	(91.1)	6,042,982	(91.1)
Employment	Unemployed	338,413	(5.6)	620,495	(9.6)	581,125	(8.9)	588,741	(8.9)
Poverty	Families living in poverty w/o children	62,290	(3.8)	297,387	(9.3)	298,155	(9.1)	301,570	(9.1)
Status	Families living in poverty with children	191,818	(12.3)	211,119	(15.9)	228,177	(15.3)	230,672	(15.3)
Renter-occupied		1,370,694	(28.7)	1,527,182	(30.4)	1,543,211	(30.5)	1,566,008	(30.6)
Unit Type	Owner-occupied	3,406,307	(71.3)	3,491,722	(69.6)	3,517,143	(69.5)	3,555,242	(69.4)
Median Ho	ousehold Income	10	49,28	38	51,142		53,619		
Source: Nielsen-Clar	itas Pop-Facts Database and 2	010 U.S. Census.						•	



APPENDIX C: VITAL STATISTICS TABLES



Table 1: Ave	Table 1: Average Annualized Birth Rates for Women 15-44 Years by Race and Ethnicity, 2005-2008										
	Service Area	Philadelphia County	Pennsylvania								
	Rate (Number)	Rate (Number)	Rate (Number)								
Total	82.9 (8,601)	71.1 (22,759)	58.7 (144,233)								
White	48.2 (1,108)	48.9 (6,093)	52.6 (105,608)								
Black	78.5 (4,590)	74.9 (11,121)	74.6 (21,237)								
Asian	77.9 (297)	72.0 (1,415)	78.8 (5,298)								
Other	105.1 (1,950)	110.8	92.6 (8,810)								
Latina	106.0 (2,529)	114.0 (3,761)	110.0 (13,040)								
Non-Latina	73.1 (5,840)	63.6 (18,255)	55.4 (129,559)								

Notes:

The birth rate is calculated per 1,000 women 15-44 years of age.

White, Black, Asian and Other races include Latinas.

Source: Pennsylvania Department of Health, Bureau of Health Statistics and Research. Calculations prepared by PHMC.

Table 2: Average	Table 2: Average Annualized Birth Rates for Adolescent Women 10-17 Years by Race and Ethnicity, 2005-2008										
	Service Area	Philadelphia County	Pennsylvania								
	Rate (Number)	Rate (Number)	Rate (Number)								
Total	22.7 (711)	17.1 (1,361)	6.9 (4,427)								
White	8.7 (52)	5.2 (128)	3.7 (1,900)								
Black	22.1 (401)	20.5 (891)	19.8 (1,653)								
Asian	9.7 (10)	6.3 (23)	3.0 (42)								
Other	30.5 (189)	28.7	19.0 (604)								
Latina	31.7	31.5 (319)	25.5 (935)								
Non-Latina	18.8 (436)	14.2	5.6 (3,400)								
Notes:	(436)	(990)	(3,400)								

The birth rate is calculated per 1,000 women 10-17 years of age.

White, Black, Asian and Other races include Latinas.

Source: Pennsylvania Department of Health, Bureau of Health Statistics and Research. Calculations prepared by PHMC.



Table 3: Average Annualized Percentage of Infants Born at Low Birth Weight by Race and Ethnicity, 2005-2008			
	Service Area	Philadelphia County	Pennsylvania
	Percent	Percent	Percent
	(Number)	(Number)	(Number)
Total	12.5 (1,083)	11.3 (2,595)	8.3 (12,022)
White	9.8	7.7	7.1
	(109)	(469)	(7,552)
Black	14.7	14.2	13.6
	(681)	(1,594)	(2,918)
Asian	8.1 (24)	7.7 (109)	8.0 (424)
Other	10.6	10.1	9.0
	(209)	(307)	(795)
Latino/a	10.0	9.5	8.7
	(255)	(361)	(1,142)
Non-Latino/a	13.5	11.6	8.2
	(796)	(2,126)	(10,648)

Notes:

Low birth weight is defined as an infant weighing less than 2500 grams (5.5 lbs.) at birth.

White, Black, Asian and Other races include Latino/as.

Source: Pennsylvania Department of Health, Bureau of Health Statistics and Research. Calculations prepared by PHMC.

Table 4: Average Annualized Infant Mortality Rate by Race and Ethnicity, 2005-2008				
	Service Area	Philadelphia County	Pennsylvania	
	Rate	Rate	Rate	
	(Number)	(Number)	(Number)	
Total	11.6	12.2	7.5	
	(100)	(279)	(1,090)	
White	27.2	11.6	6.4	
	(30)	(71)	(681)	
Black	13.5	16.1	16.2	
	(63)	(181)	(348)	
Asian	ND	ND	4.3 (23)	
Other	ND	ND	ND	
Latino/a	8.5	8.9	7.0	
	(22)	(34)	(92)	
Non-Latino/a	13.1	13.0	7.6	
	(77)	(238)	(985)	

Notes:

Infant mortality is defined as the death of an infant within the first year of birth and is calculated per 1,000 live infant births. White, Black, Asian and Other races include Latino/as.

ND=Not Displayed. Rates are not calculated and displayed when the count is less than 10.

Source: Pennsylvania Department of Health, Bureau of Health Statistics and Research. Calculations prepared by PHMC.



Table 5: Average Annualized Mortality Rates, 2005-2008			
	Service Area	Philadelphia County	Pennsylvania
	Rate	Rate	Rate
	(Number)	(Number)	(Number)
All Causes	1,015.7	931.2	785.2
	(4,084)	(14,960)	(124,136)
All Cancer	226.7	216.4	184.7
/ III Garreer	(890)	(3,386)	(28,616)
Female Breast Cancer	31.6	28.2	23.9
remale breast Cancer	(75)	(264)	(2,082)
Lung Cancer	63.7	61.8	50.9
Lung Cancer	(248)	(954)	(7,852)
Calarastal Canaar	24.1	21.5	17.8
Colorectal Cancer	(93)	(341)	(2,802)
Desertate Concor	15.1	12.1	8.9
Prostate Cancer	(57)	(198)	(1,448)
Haart Diagon	247.4	232.2	203.2
Heart Disease	(976)	(3,842)	(33,297)
Cural-a	53.0	47.2	42.5
Stroke	(209)	(790)	(7,017)
LUNIAIDO	17.1	12.2	2.7
HIV/AIDS	(71)	(172)	(344)
Hamisida	35.4	24.6	6.1
Homicide	(163)	(361)	(721)
Cuicido	8.2	10.4	10.9
Suicide	(35)	(151)	(1,404)
Motor Vehicle Crashes	8.5	7.2	11.2
Motor venicle Crasiles	(38)	(107)	(1,434)
Accidental Drug/Alcohol Poisoning	3.1	2.6	3.8
Accidental Drug/Alconol Folsoning	(13)	(37)	(463)

Note:

Mortality rates are calculated per 100,000 population.

Source: Pennsylvania Department of Health, Bureau of Health Statistics and Research. Calculations prepared by PHMC.



Table 6: Currently Living with HIV, including AIDS by Gender and Race/Ethnicity, 2008			
3, 33, 33, 3	Philadelphia County	Pennsylvania	
Total number currently living with HIV, including AIDS	16,234	30,479	
Currently living with HIV, including AIDS (rate per 100,000)*	1,121.6	244.9	
Gender (percentage)			
Male	69% (11,261)	N/A	
Female	31% (4,973)	N/A	
Race/Ethnicity (percentage)			
White	21% (3,386)	N/A	
Black	66% (10,789)	N/A	
Latino	12% (1,900)	N/A	
Asian	1% (109)	N/A	
Other	0% (50)	N/A	

Notes

N/A=Data are not available.

*Rates calculated by PHMC using HIV prevalence estimates provided by the Pennsylvania Department of Health divided by population estimates from the 2008 American Community Survey.

Source: Pennsylvania Department of Health, HIV/AIDS Investigations-Bureau of Epidemiology and American Community Survey.



Table 7: Communicable Disease Rates, 2010			
	Philadelphia County	Pennsylvania	
	Rate (Number)	Rate (Number)	
Hepatitis B, Chronic	30.6 (467)	11.6 (1,470)	
Tuberculosis	6.3 (96)	1.9 (238)	
Lyme Disease	9.1 (139)	30.0 (3,805)	
Pertussis*	3.6 (158)	4.0 (1,496)	
Varicella*	31.7 (1,410)	23.1 (8,671)	
Chlamydia	1,273.1 (19,428)	374.1 (47,518)	
Gonorrhea	428.1 (6,533)	101.4 (12,883)	
Syphilis, Primary & Secondary	15.6 (238)	2.9 (369)	

Notes

Communicable disease rates are calculated per 100,000 population.

Source: Pennsylvania Department of Health, Bureau of Health Statistics and Research, EpiQMS.

^{*} Indicates information is from 2007-2009.



-		tage of Women Recei	-
No Pre-	Service Area	and Ethnicity, 2005-20 Philadelphia County	Pennsylvania
	Percent	Percent	Percent
	(Number)	(Number)	(Number)
Total	52.9 (3,969)	47.7 (9,225)	29.4 (40,227)
White	46.3	33.6	24.0
	(439)	(1,664)	(24,458)
Black	54.7	53.7	47.5
	(2,170)	(5,102)	(9,051)
Asian	57.1	48.4	32.7
	(150)	(589)	(1,604)
Other	51.3	50.5	45.9
	(901)	(1,371)	(3,753)
Latina	51.8	50.1	45.4
	(1,174)	(1,678)	(5,524)
Non-Latina	53.2	46.8	27.6
	(2,686)	(7,203)	(33,988)

Note:

White, Black, Asian and Other races include Latinas.

Source: Pennsylvania Department of Health, Bureau of Health Statistics and Research. Calculations prepared by PHMC.



APPENDIX D: HOUSEHOLD HEALTH SURVEY TABLES



		Table 1. Heal	th Status				
		Servic	e Area	Philadelph	nia County	SE	PA .
		2010	2012	2010	2012	2010	2012
		N (%)	N (%)	N (%)	N (%)	N (%)	N (%)
	Excellent/Very Good/Good	245,400 (72.3)	242,100 (70.1)	911,900 (22.8)	923,800 (77.1)	2,577,100 (83.8)	2,623,800 (83.9)
Health Status	us Fair/Poor		103,100 (29.9)	268,600 (22.8)	274,800 (22.9)	498,200 (16.2)	501,900 (16.1)
	Diagnosed with mental health condition	58,100 (17.2)	84,300 (24.4)	183,200 (15.6)	238,100 (19.9)	448,900 (14.6)	513,200 (16.4)
	Receiving treatment for mental health condition	37,900 (65.2)	55,500 (65.9)	112,200 (61.3)	146,100 (61.3)	276,200 (61.7)	316,100 (61.8)
Mental Health	High level of stress	133,300 (40.3)	N/A	445,000 (38.4)	N/A	1,141,200 (37.6)	N/A
	Currently in recovery	49,600 (14.8)	47,700 (13.9)	134,000 (11.4)	138,500 (11.7)	275,900 (9.0)	256,600 (8.3)
	Overweight	109,700 (33.2)	101,500 (29.9)	393,700 (34.2)	390,100 (33.3)	1,075,100 (35.7)	1,074,300 (35.1)
Body Mass Index	Obese	121,700 (36.8)	129,700 (38.2)	369,300 (32.1)	374,200 (31.9)	791,300 (26.3)	844,100 (27.6)
	Ever diagnosed with cancer	N/A	20,600 (6.0)	N/A	88,500 (7.4)	N/A	273,700 (8.7)
Chronic Health	Ever diagnosed with asthma	63,800 (18.8)	75,300 (21.8)	194,200 (16.5)	232,600 (19.4)	460,000 (15.0)	501,600 (16.0)
Conditions	Ever diagnosed with diabetes	54,300 (16.0)	65,400 (18.9)	157,500 (13.4)	191,400 (16.0)	334,000 (10.9)	388,800 (12.4)
_	Ever diagnosed with high blood pressure	128,500 (38.5)	130,000 (37.8)	422,900 (36.0)	448,300 (37.5)	969,400 (31.6)	968,800 (31.0)

Notes: N/A equals not asked

High level of stress is defined as seven of higher on a 10 point scale.

Overweight is defined as having a BMI of 25-29 and obese is defined as having a BMI of 30 or greater.



Table 2. Health Insurance & Source of Care							
	Service Area		Philadelpl	nia County	SEPA		
	2010 2012		2010	2012	2010	2012	
	N	N	N	N	N	N	
	(%)	(%)	(%)	(%)	(%)	(%)	
Uninsured (18-64)	60,700	73,200	156,500	179,700	283,500	300,100	
	(21.0)	(24.7)	(16.1)	(18.5)	(11.4)	(12.2)	
No prescription drug coverage	37,100	104,000	118,100	290,900	270,700	577,400	
	(13.5)	(30.5)	(11.6)	(24.5)	(9.8)	(18.6)	
No regular source of care	44,100	53,000	144,700	156,800	270,700	349,300	
	(13.0)	(15.4)	(12.3)	(13.1)	(10.3)	(11.2)	

Note: N/A equals not asked Source: PHMC's 2010 and 2012 Southeastern Pennsylvania Household Health Surveys



		•		Table 3. Cost Barriers to Care							
Service Area Philadelphia County			nia County	SEPA							
2010 2012		2010 2012		2010	2012						
N (%)	N (%)	N (%)	N (%)	N (%)	N (%)						
56,900 (16.7)	65,800 (19.1)	165,300 (14.0)	189,400 (15.8)	367,800 (12.2)	386,400 (12.4)						
107,500 (31.9)	N/A	315,000 (26.8)	N/A	740,200 (24.1)	N/A						
70,800 (20.9)	74,200 (21.5)	216,900 (18.4)	222,100 (18.5)	483,700 (15.7)	459,000 (14.7)						
	N (%) 56,900 (16.7) 107,500 (31.9) 70,800	N (%) (%) 56,900 65,800 (16.7) (19.1) 107,500 (31.9) N/A 70,800 74,200	2010 2012 2010 N N (%) (%) 56,900 65,800 165,300 (16.7) (19.1) (14.0) 107,500 (31.9) N/A 315,000 (26.8) 70,800 74,200 216,900	2010 2012 2010 2012 N N N N N (%) (%) (%) (%) 56,900 65,800 165,300 189,400 (16.7) (19.1) (14.0) (15.8) 107,500 N/A 315,000 N/A (31.9) N/A (26.8) N/A 70,800 74,200 216,900 222,100	2010 2012 2010 2012 2010 N N N N N N (%) (%) (%) (%) (%) 56,900 65,800 165,300 189,400 367,800 (16.7) (19.1) (14.0) (15.8) (12.2) 107,500 N/A 315,000 N/A 740,200 (31.9) N/A (26.8) N/A (24.1) 70,800 74,200 216,900 222,100 483,700						

Note: N/A equals not asked



	Table 4. Personal He	alth Behavior	'S				
		Service	e Area	Philadelpl	nia County	SEPA	
		2010	2012	2010	2012	2010	2012
		N	N	N	N	N	N
		(%)	(%)	(%)	(%)	(%)	(%)
Number of fruits and vegetables	0-3 servings	273,100 (84.3)	270,400 (81.5)	898,000 (78.8)	933,300 (80.2)	2,152,200 (71.7)	2,274,200 (74.2)
consumed in typical day	4 or more servings	50,700	61,600	242,000	230,900	848,900	792,700
	5	(15.7)	(18.5)	(21.2)	(31.9)	(28.3)	(25.8)
How many times eaten at fast food	None	167,400 (49.6)	162,200 (47.4)	669,200 (56.8)	654,600 (54.8)	1,841,200 (59.9)	1,806,400 (57.9)
restaurant in past week	2 or more times	79,100	82,100	211,900	226,300	474,200	494,800
		(23.4)	(24.0)	(18.0)	(19.0)	(15.4)	(15.8)
	None	56,300 (16.7)	55,600 (16.1)	166,200 (14.1)	159,700 (13.3)	326,700 (10.7)	352,000 (11.3)
Number of times exercised in past month	1-2 days per week	97,200 (28.8)	114,800 (33.2)	325,000 (27.6)	398,100 (33.2)	893,200 (29.2)	1,036,300 (33.1)
	3 or more days per week	183,800	175,400	685,000	641,900	1,843,400	1,739,900
Smokes Cigarettes		(54.5) 91,600	(50.7) 94,900	(58.2) 296,100	(53.5) 278,900	(60.2) 623,500	(55.6) 568,000
		(27.2)	(27.4)	(25.2)	(23.3)	(20.3)	(18.2)
Have tried quitting smoking in past year (among smokers)		55,400 (61.0)	54,300 (57.3)	166,100 (56.3)	158,300 (56.9)	358,900 (57.7)	319,600 (56.5)
Consumed 5 or more drinks in past month on one or more occasion		N/A	48,300 (34.4)	N/A	187,300 (33.6)	N/A	483,800 (29.5)
Note: N/A equals not asked			(34.4)		(33.0)		(23.3)

Note: N/A equals not asked



Table 5. Uti	lization of Ser	vices				
	Servic	e Area	Philadelph	nia County	SEI	PA
	2010	2012	2010	2012	2010	2012
In the year NID NOT	N (oc)	N (O()	N (94)	N (94)	N (o()	N (o()
In the past year DID NOT	(%)	(%)	(%)	(%)	(%)	(%)
Visit a health care provider	N/A	53,200 (16.1)	N/A	171,500 (14.9)	N/A	417,700 (13.7)
	147,000	159,000	460,000	491,900	926,600	997,300
Visit a dentist	(43.8)	(46.3)	(39.2)	(41.2)	(30.2)	(31.9)
DID NOT have the following screenings						
HIV test in the past year	197,600	191,400	797,900	774,300	2,314,000	2,355,700
This test in the past year	(59.6)	56.1	(69.6)	(65.9)	(78.5)	(77.6)
	40,000	43,000	136,600	136,900	290,100	324,400
Blood pressure test in the past year	(11.9)	(12.5)	(11.7)	(11.5)	(9.5)	(10.4)
Colon accounting most 10 years (adulta 50)	9,600	16,600	60,200	71,900	199,900	238,500
Colonoscopy in past 10 years (adults 50+)	(10.5)	(14.6)	(16.0)	(17.2)	(18.0)	(20.2)
	67,800	75,200	241,100	268,300	618,000	696,800
Pap smear in the past year (women)	(35.7)	(37.9)	(37.6)	(40.9)	(37.9)	(41.9)
	65,700	67,800	200,600	222,800	490,200	552,100
Breast exam in the past year (women)	(34.7)	(34.0)	(35.0)	(33.7)	(30.1)	(33.0)
	38,400	40,500	141,600	147,800	379,700	419,200
Mammogram in the past year (women 40+)	(34.3)	(33.0)	(35.0)	(34.8)	(34.6)	(36.8)
DCA or regtal over for prostate concer in past year (45)	38,000	33,200	130,300	116,100	347,800	355,100
PSA or rectal exam for prostate cancer in past year (men 45+)	(53.1)	(51.3)	(46.1)	(45.1)	(41.9)	(45.4)
Note: N/A equals not asked						



Table 6. Older Adult Health Status								
		Service Area		Philadelph	nia County	SEPA		
		2010	2012	2010	2012	2010	2012	
		N (%)	N (%)	N (%)	N (%)	N (%)	N (%)	
	Excellent/Very Good/Good	23,900 (56.4)	25,900 (57.2)	125,400 (67.8)	134,400 (68.6)	413,400 (76.7)	442,900 (77.0)	
Health Status	Fair/Poor	18,500 (43.6)	19,300 (42.8)	59,700 (32.2)	61,600 (31.4)	125,400 (23.3)	132,100 (23.0)	
Mental Health	Signs of Depression	6,600 (17.7)	11,400 (27.4)	22,800 (13.6)	32,800 (18.1)	52,800 (10.6)	75,400 (14.0)	
Activities of Daily	At least one ADL	7,700 (18.1)	10,900 (23.7)	24,400 (13.2)	31,800 (16.1)	55,000 (10.2)	69,900 (12.1)	
Living	At least one IADL	16,500 (38.8)	21,800 (47.3)	57,600 (31.1)	69,300 (35.1)	132,800 (24.5)	165,600 (28.6)	

Notes: N/A equals not asked

ADL refers to Activities of Daily Living. IADL refers to Instrumental Activities of Daily Living.

Signs of depression is defined as having four or more depression symptoms on a ten item scale.



	Table 7	Table 7. Selected Child Health Indicators							
		Servic	Service Area		hia County	SEF	PA		
		2010	2012	2010	2012	2010	2012		
		N (%)	N (%)	N (%)	N (%)	N (%)	N (%)		
LL Jah Chahua	Excellent/Very Good/Good	120,200 (93.3)	111,600 (86.8)	328,900 (95.8)	315,500 (91.1)	892,600 (96.8)	878,100 (95.4)		
Health Status	Fair/Poor	8,600 (6.7)	17,000 (13.2)	14,400 (4.2)	30,700 (8.9)	29,600 (3.2)	42,000 (4.6)		
S. h. Mara lada.	Overweight	13,000 (18.4)	7,600 (11.2)	29,600 (15.3)	25,500 (12.9)	88,200 (15.6)	85,700 (15.3)		
Body Mass Index	Obese	19,200 (27.1)	16,800 (24.6)	49,200 (25.4)	48,400 (24.5)	108,500 (19.2)	102,200 (18.2)		
No regular source of care		6,500 (5.0)	3,100 (2.5)	10,600 (3.1)	12,400 (3.6)	23,400 (2.5)	27,100 (3.0)		
Did not visit dentis	t in the past year	15,200 (15.6)	8,600 (8.9)	32,300 (12.6)	40,500 (15.1)	65,800 (9.1)	68,000 (9.3)		

Notes: N/A equals not asked

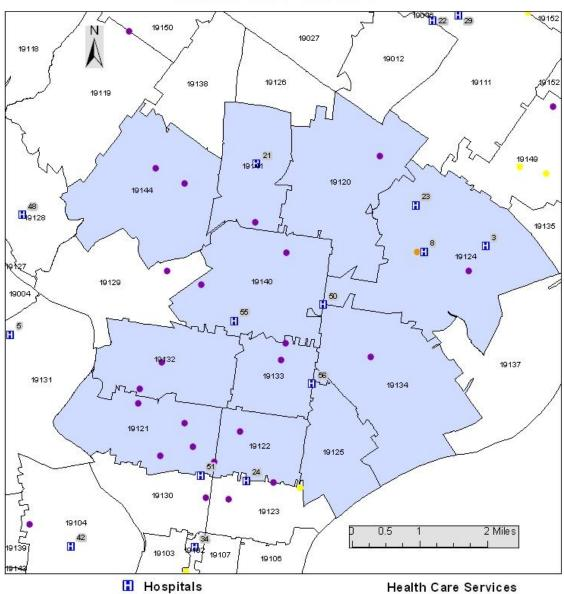
Overweight is calculated for children 6-17 years and is defined as scoring in the 85th-94th BMI-for-age percentile. Obese is calculated for children 6-17 years and is defined as scoring in the 95th of greater BMI-for-age percentile.



APPENDIX E: ASSET MAPS



Temple University Hospital Health Care Services



- 3 Aria Health Frankford
- 5 Belmont Behavioral Health
- 8 Cancer Treatment Centers of America
- 21 Einstein Medical Center Philadelphia 22 Fox Chase Cancer Center 23 Friends Hospital

- 24 Girard Medical Center
- 29 Jeanes Hospital
- 34 Magee Rehabilitation Hospital
- 42 Penn Presbyterian Medical Center
- 48 Roxborough Memorial Hospital
- 50 St. Christopher's Hospital for Children 51 St. Joseph's Hospital

- 55 Temple University Hospital 56 Temple University Hospital Episcopal

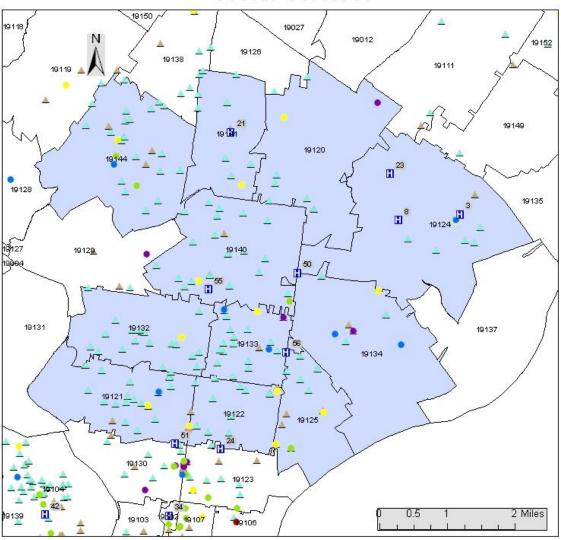
Health Care Services

- Community Health Clinic
- Urgent Care Center
- Women's Health Center

Prepared by The Research & Evaluation Group, PHMC; November 2012



Temple University Hospital Service Area Social Services



Hospitals

- 3 Aria Health Frankford 5 Belmont Behavioral Health
- 8 Cancer Treatment Centers of America 48 Roxborough Memorial Hospital
- 21 Einstein Medical Center Philadelphia 22 Fox Chase Cancer Center
- 23 Friends Hospital
- 24 Girard Medical Center 29 Jeanes Hospital

Prepared by The Research & Evaluation Group, PHMC; November 2012

- 34 Magee Rehabilitation Hospital 42 Penn Presbyterian Medical Center
- 50 St. Christopher's Hospital for Children 51 St. Joseph's Hospital

- 55 Temple University Hospital 56 Temple University Hospital Episcopal

Food Sources

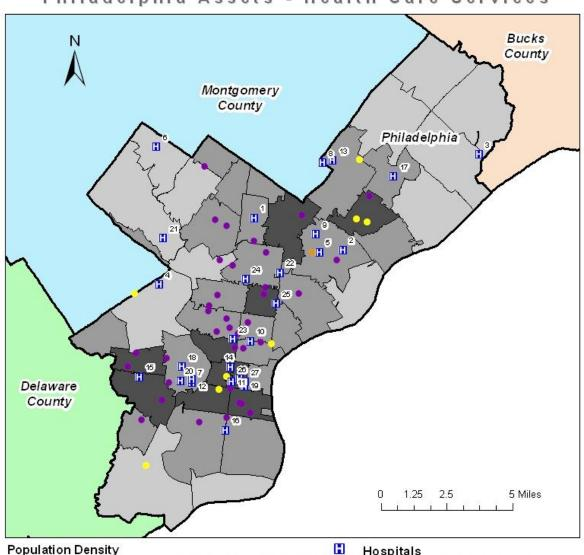
- Farmers Market/ Produce Stand
- Food Pantry

Social Services

- Community Center
- Homeless Services/Shelter
- Senior Center
- Social Services
- WIC Office
- YMCA/YWCA



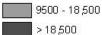
Philadelphia Assets - Health Care Services



Population Density (per square mile)



< 9500



Health Care Services

(excludes mental health and substance abuse services)

- Community Health Clinic
- Urgent Care Center
- Women's Health Center

Einstein Medical Center Philadelphia

- 2 Aria Health Frankford Hospital
- 3 Aria Health Torresdale Hospital
- 4 Belmont Behavioral Health
- 5 Cancer Treatment Centers of America
- 6 Chestnut Hill Hospital
- 7 Children's Hospital of Philadelphia
- 8 Fox Chase Cancer Center
- 9 Friends Hospital
- 10 Girard Medical Center
- 11 Hahnemann University Hospital
- 12 Hospital of the University of Pennsylvania
- 13 Jeanes Hospital
- 14 Magee Rehabilitation Hospital

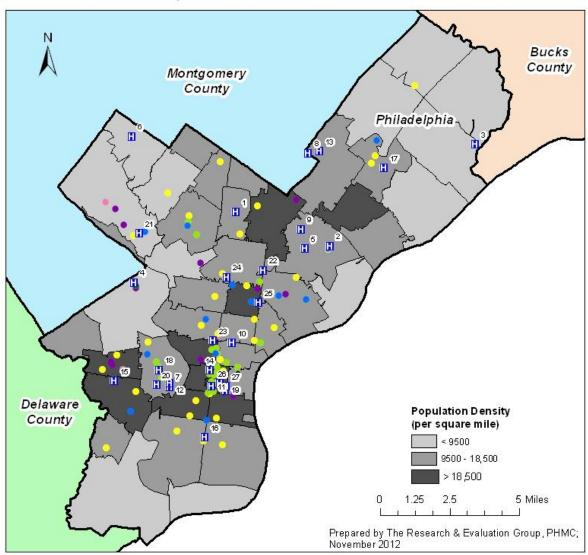
Hospitals

- 15 Mercy Philadelphia Hospital 16 Methodist Hospital
- 17 Nazareth Hospital
- 18 Penn Presbyterian Medical Center
- 19 Pennsylvania Hospital
- 20 Philadelphia VA Medical Center
- 21 Roxborough Memorial Hospital 22 Saint Christopher's Hospital for Children
- 23 Saint Joseph's Hospital
- 24 Temple University Hospital 25 Temple University Hospital Episcopal
- 26 Thomas Jefferson University Hospital
- 27 Wills Eye Institute

Prepared by The Research & Evaluation Group, PHMC; November 2012



Philadelphia Assets - Social Services



Social Services

- Community Center
- Homeless Serivces/ Shelters
- Job Training
- Senior Center
- Social Services
- WIC ofice
- YMCA

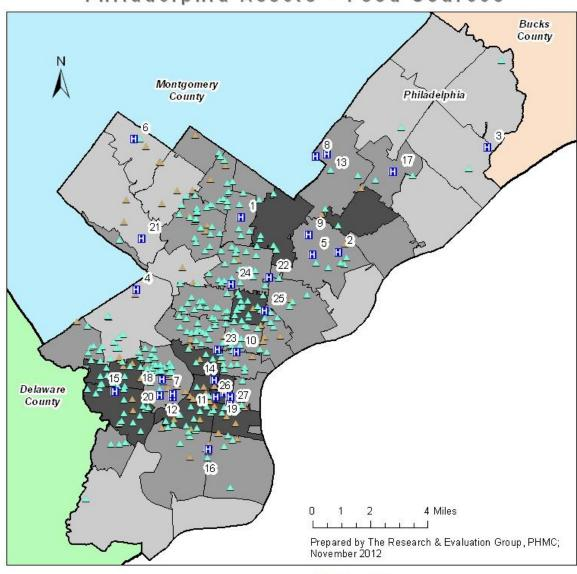
1 Einstein Medical Center Philadelphia

- 2 Aria Health Frankford Hospital
- 3 Aria Health Torresdale Hospital
- 4 Belmont Behavioral Health
- 5 Cancer Treatment Centers of America
- 6 Chestnut Hill Hospital
- 7 Children's Hospital of Philadelphia
- 8 Fox Chase Cancer Center
- 9 Friends Hospital
- 10 Girard Medical Center
- 11 Hahnemann University Hospital
- 12 Hospital of the University of Pennsylvania 26 Thomas Jefferson University Hospital
- 13 Jeanes Hospital
- 14 Magee Rehabilitation Hospital

Hospitals

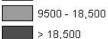
- 15 Mercy Philadelphia Hospital 16 Methodist Hospital
- 17 Nazareth Hospital
- 18 Penn Presbyterian Medical Center 19 Pennsylvania Hospital
- 20 Philadelphia VA Medical Center
- 21 Roxborough Memorial Hospital 22 Saint Christopher's Hospital for Children
- 23 Saint Joseph's Hospital
- 24 Temple University Hospital 25 Temple University Hospital Episcopal
- 27 Wills Eye Institute

Philadelphia Assets - Food Sources



Population Density (per square mile)





Food Sources

- Farmers Market/ Produce Stand
- Food Pantry

Hospitals

- 1 Einstein Medical Center Philadelphia
- 2 Aria Health Frankford Hospital
- 3 Aria Health Torresdale Hospital 4 Belmont Behavioral Health
- 5 Cancer Treatment Centers of America
- 6 Chestnut Hill Hospital
- 7 Children's Hospital of Philadelphia
- 8 Fox Chase Cancer Center
- 9 Friends Hospital
- 10 Girard Medical Center
- 11 Hahnemann University Hospital
- 12 Hospital of the University of Pennsylvania
- 13 Jeanes Hospital
- 14 Magee Rehabilitation Hospital

- 15 Mercy Philadelphia Hospital
- 16 Methodist Hospital
- 17 Nazareth Hospital
- 18 Penn Presbyterian Medical Center
- 19 Pennsylvania Hospital 20 Philadelphia VA Medical Center
- 21 Roxborough Memorial Hospital
- 22 Saint Christopher's Hospital for Children 23 Saint Joseph's Hospital

- 24 Temple University Hospital 25 Temple University Hospital Episcopal
- 26 Thomas Jefferson University Hospital
- 27 Wills Eye Institute



	Hospitals - Philadelphia Cou	nty			
Name	Address	City	State	Zip Code	Туре
Albert Einstein Medical Center Phil	5501 Old York Road	Philadelphia	PA	19141	Hospital
Aria Health Frankford	4900 Frankford Ave	Philadelphia	PA	19124	Hospital
Aria Health Torresdale	10800 Knights Road	Philadelphia	PA	19114	Hospital
Belmont Behavioral Health	4200 Monument Road	Philadelphia	PA	19131	Hospital
Cancer Treatment Centers of America	1331 East Wyoming Avenue	Philadelphia	PA	19124	Hospital
Chestnut Hill Hospital	8835 Germantown Ave	Philadelphia	PA	19118	Hospital
Children's Hospital of Philadelphia	34th and Civic Center Blv	Philadelphia	PA	19104	Hospital
Fox Chase Cancer Center	333 Cottman Ave	Philadelphia	PA	19111	Hospital
Friends Hospital	4641 Roosevelt Boulevard	Philadelphia	PA	19124	Hospital
Girard Medical Center	8th Street and Girard Ave	Philadelphia	PA	19122	Hospital
Hahnemann University Hospital	230 N Broad St	Philadelphia	PA	19102	Hospital
Hospital of the University of Penns	3400 Spruce Street	Philadelphia	PA	19104	Hospital
Jeanes Hospital	7600 Central Ave	Philadelphia	PA	19111	Hospital
Magee Rehabilitation Hospital	1513 Race Street	Philadelphia	PA	19102	Hospital
Mercy Hospital of Philadelphia	501 S 54th Street	Philadelphia	PA	19143	Hospital
Methodist Hospital	2301 South Broad Street	Philadelphia	PA	19148	Hospital
Nazareth Hospital	2601 Holme Avenue	Philadelphia	PA	19152	Hospital
Penn Presbyterian Medical Center	51 North 39th Street	Philadelphia	PA	19104	Hospital
Pennsylvania Hospital	800 Spruce Street	Philadelphia	PA	19107	Hospital
Philadelphia VA Medical Center	3900 Woodland Ave	Philadelphia	PA	19104	Hospital
Roxborough Memorial Hospital	5800 Ridge Ave	Philadelphia	PA	19128	Hospital
Saint Christopher's Hospital for Ch	N. Front St & W. Erie Ave	Philadelphia	PA	19134	Hospital
Saint Joseph's Hospital	16th Street and Girard Av	Philadelphia	PA	19130	Hospital
Temple University Hospital	3401 North Broad St	Philadelphia	PA	19140	Hospital
Temple University Hospital- Episcopal	100 E. Lehigh Avenue	Philadelphia	PA	19125	Hospital
Thomas Jefferson University Hospital	111 South 11th Street	Philadelphia	PA	19107	Hospital
Wills Eye Institute	840 Walnut Street	Philadelphia	PA	19107	Hospital
	Health Assets - Philadelphia Co	ounty			
Name	Address	City	State	Zip Code	Туре
GPHA 4th Street Behavioral Health	1401 South 4th Street	Philadelphia	PA	19147	Community Health Center
FPCN Abbottsford Falls Family Practice and Counseling	4700 Wissahickon Avenue	Philadelphia	PA	19144	Community Health Center
Broad Street Health Center	1415 North Broad Street	Philadelphia	PA	19122	Community Health Center
GPHA Chinatown Medical Services	930 Washington Avenue	Philadelphia	PA	19147	Community Health Center
Covenant House - Mt Pleasant Health Center	8125 Stenton Ave	Philadelphia	PA	19150	Community Health Center
Covenant House Health Services	251 East Bringhurst Street	Philadelphia	PA	19144	Community Health Center



l					
FPCN Eleventh Street Family Health Services of Drexel	800 North 11th Street	Philadelphia	PA	19123	Community Health Center
Esperanza Health Center	4417 North 6th Street	Philadelphia	PA	19140	Community Health Center
Esperanza Health Center	3156 Kensington Avenue	Philadelphia	PA	19134	Community Health Center
Esperanza Health Center	2940 North 5th Street	Philadelphia	PA	19133	Community Health Center
DVCH Fairmount Primary Care Center	1412 Fairmount Avenue	Philadelphia	PA	19130	Community Health Center
GPHA Frankford Health Center	4500 Frankford Avenue	Philadelphia	PA	19124	Community Health Center
Haddington Health Center	5619 Vine Street	Philadelphia	PA	19139	Community Health Center
Public Health Center #1	500 South Broad St	Philadelphia	PA	19146	Community Health Center
Public Health Center #10	2230 Cottman Avenue	Philadelphia	PA	19149	Community Health Center
Public Health Center #2	1720 South Broad Street	Philadelphia	PA	19145	Community Health Center
Public Health Center #3	555 South 43rd St	Philadelphia	PA	19104	Community Health Center
Public Health Center #4	4400 Haverford Ave	Philadelphia	PA	19104	Community Health Center
Public Health Center #5	1920 North 20th Street	Philadelphia	PA	19121	Community Health Center
Public Health Center #6	321 West Girard Ave	Philadelphia	PA	19123	Community Health Center
Public Health Center #9	131 East Chelten Ave	Philadelphia	PA	19144	Community Health Center
GPHA Hunting Park Health Center	1999 West Hunting Park Avenue	Philadelphia	PA	19140	Community Health Center
DVCH Maria de los Santos Health Center	455 West Allegheny Avenue	Philadelphia	PA	19140	Community Health Center
Mary Howard Health Center	125 South 9th Street	Philadelphia	PA	19107	Community Health Center
QCHC Meade Elementary School	18th and Oxford Streets	Philadelphia	PA	19121	Community Health Center
DVCH Parkview OB-Gyn	1331 East Wyoming Ave	Philadelphia	PA	19124	Women's Health Center
PHMC Health Connection	1035 West Berks Street	Philadelphia	PA	19122	Community Health Center
QCHC Family Health Center	2501 West Lehigh Avenue	Philadelphia	PA	19132	Community Health Center
Rising Sun Health Center	500 Adams Avenue	Philadelphia	PA	19120	Community Health Center
Sayre Health Center	5800 Walnut Street	Philadelphia	PA	19139	Community Health Center
GPHA Southeast Health Center	800 Washington Avenue	Philadelphia	PA	19147	Community Health Center
Public Health Strawberry Mansion Health Center	2840 W. Dauphin Street	Philadelphia	PA	19132	Community Health Center
FPCN Health Annex	6120 Woodland Avenue	Philadelphia	PA	19142	Community Health Center
QCHC Vaux Middle School	2300 W Master St	Philadelphia	PA	19121	Community Health Center
GPHA Wilson Park Medical Center	2520 Snyder Avenue	Philadelphia	PA	19145	Community Health Center
GPHA Woodland Avenue Medical Center	5000 Woodland Ave	Philadelphia	PA	19143	Community Health Center
QCHC Finley	2813 West Diamond Street	Philadelphia	PA	19121	Community Health Center
QCHC Cooke Elementary School	1300 West Louden Street	Philadelphia	PA	19141	Community Health Center
Concentra Urgent Care	7000 Holstein Ave	Philadelphia	PA	19153	Urgent Care Center
Concentra Urgent Care	2010 Levick St	Philadelphia	PA	19149	Urgent Care Center
Drexel Convenient Care Center	1625 Chestnut St	Philadelphia	PA	19103	Urgent Care Center
Advanced Urgent Care	5058 City Ave	Philadelphia	PA	19131	Urgent Care Center
University of Pennsylvania Pain Center?	1840 South St	Philadelphia	PA	19146	Urgent Care Center
•		•			-



North Philadelphia Health System: Urgent Care Center	16 Girard Ave	Philadelphia	PA	19122	Urgent Care Center
CVS	6501 Harbison Avenue	Philadelphia	PA	19149	Urgent Care Center
CVS	1301 Rhawn Street	Philadelphia	PA	19444	Urgent Care Center
	Social Assets - Philadelphia C	ounty			
Name	Address	City	State	Zip	Туре
Columbia North YMCA	1400 N. Broad St	Philadelphia	PA	19121	YMCA/YWCA
Roxborough YMCA	7201 Ridge Ave	Philadelphia	PA	19128	YMCA/YWCA
West Philadelphia YMCA	5120 Chestnut Street	Philadelphia	PA	19139	YMCA/YWCA
Center in the Park	5818 Germantown Ave	Philadelphia	PA	19144	Senior Services
CSS Norris Square Senior Citizen Center	2121 North Howard St	Philadelphia	PA	19122	Senior Services
CSS St. Anne's Senior Citizen Center	2607 East Cumberland St	Philadelphia	PA	19125	Senior Services
CSS St. Charles Senior Community Center	1941 Christian St	Philadelphia	PA	19146	Senior Services
CSS Star Harbor Senior Center	4700 Springfield Ave	Philadelphia	PA	19143	Senior Services
Haddington Multi-Services for Older Adults	5331 Haverford Ave	Philadelphia	PA	19139	Senior Services
JCCs Klein Branch Senior Center and Russia	10100 Jamison Ave	Philadelphia	PA	19116	Senior Services
JCC's Stiffel Senior Center	604 West Porter St	Philadelphia	PA	19148	Senior Services
JCCs Tabas House Satellite	2101 Strahle St	Philadelphia	PA	19152	Senior Services
Juniata Park Older Adult Center	1251 East Sedgley Ave	Philadelphia	PA	19134	Senior Services
Lehigh Senior Center	1701 West Lehigh Ave	Philadelphia	PA	19132	Senior Services
Lutheran Settlement House Senior Center	1340 Frankford Ave	Philadelphia	PA	19125	Senior Services
Mann Older Adult Center	3201 North 5th Street	Philadelphia	PA	19140	Senior Services
Marconi Senior Citizen Program/Samuel S. F	2407 South Broad St	Philadelphia	PA	19148	Senior Services
Martin Luther King Older Adult Center	2101 West Cecil B. Moore Ave	Philadelphia	PA	19121	Senior Services
Nationalities Senior Program	11th & Rockland Streets	Philadelphia	PA	19141	Senior Services
North Broad Street Senior Center	1438 North Broad St	Philadelphia	PA	19121	Senior Services
Northeast Older Adult Center	8101 Bustleton Ave	Philadelphia	PA	19152	Senior Services
Older Adult Sunshine Center	137 South 58th St	Philadelphia	PA	19139	Senior Services
Olney Senior Program	5900 North Fifth St	Philadelphia	PA	19120	Senior Services
On Lok House	219 North 10th St	Philadelphia	PA	19107	Senior Services
Peter Bressi N.E. Senior Center	4744 Frankford Ave	Philadelphia	PA	19124	Senior Services
PHA Cassie L. Holly Satellite	2100 Dickinson St	Philadelphia	PA	19146	Senior Services
PHA Emlen Arms Satellite	6733 Emlen St	Philadelphia	PA	19119	Senior Services
PHA Wilson Park Satellite	2508 Jackson St	Philadelphia	PA	19145	Senior Services
Philadelphia Senior Center - Main Branch	509 South Broad St	Philadelphia	PA	19147	Senior Services
Philadelphia Senior Center - Tioga Branch	1531 West Tioga St	Philadelphia	PA	19140	Senior Services
Philadelphia Senior Center Coffee Cup Sate	247 South 10th St	Philadelphia	PA	19107	Senior Services
South Philadelphia Older Adult Center	1430 East Passyunk Ave	Philadelphia	PA	19147	Senior Services



Southwest Senior Center	6916 Elmwood Ave	Philadelphia	PA	19142	Senior Services
Spring Garden Center	1221 Spring Garden St	Philadelphia	PA	19123	Senior Services
The Center at Journey's Way	403 Rector St	Philadelphia	PA	19128	Senior Services
West Oak Lane Senior Center	7210 Ogontz Ave	Philadelphia	PA	19138	Senior Services
West Philadelphia Senior Community Center	1016 North 41st St	Philadelphia	PA	19104	Senior Services
Outreach Coordination Center	1515 Fairmount Avenue	Philadelphia	PA	19130	Community Center
Maternity Care Coalition	2000 Hamilton Street	Philadelphia	PA	19130	Community Center
Salvation Army HQ	701 North Broad Street	Philadelphia	PA	19123	Community Center
The Salvation Army Citadel and Korean	5830 Rising Sun Ave	Philadelphia	PA	19120	Community Center
The Salvation Army Developmental Disability	701 North Broad Street	Philadelphia	PA	19123	Community Center
The Salvation Army Pioneer	1920 E Allegheny Ave	Philadelphia	PA	19134	Community Center
The Salvation Army Ray and Joan Kroc Center	4200 Wissahickon Ave	Philadelphia	PA	19129	Community Center
The Salvation Army Roxborough	6730 Ridge Avenue	Philadelphia	PA	19128	Community Center
The Salvation Army Tabernacle	3150 N. Mascher St	Philadelphia	PA	19133	Community Center
The Salvation Army Temple	1340 Brown Street	Philadelphia	PA	19123	Community Center
The Salvation Army Eliza Shirley House	1320 Arch Street	Philadelphia	PA	19107	Community Center
The Salvation Army Emergency Disaster Services	701 N. Broad St.	Philadelphia	PA	19123	Community Center
The Salvation Army - West Philadelphia	5501 Market St.	Philadelphia	PA	19139	Community Center
The Salvation Army Ivy Residence Senior Ho	4051 Ford Road	Philadelphia	PA	19131	Community Center
The Salvation Army Adult Rehabilitation Center	4555 Pechin Street	Philadelphia	PA	19128	Community Center
The Salvation Army Booth Manor Residence S	5522 Arch Street	Philadelphia	PA	19139	Community Center
The Salvation Army Red Shield Family Residence	715 North Broad Street	Philadelphia	PA	19123	Community Center
The Salvation Army Soups' On! Project	4050 Conshohocken State Road	Philadelphia	PA	19131	Education/Employment Center
Old Pine Community Center	401 Lombard Street	Philadelphia	PA	19147	Community Center
People's Emergency Center	325 N. 39th Street	Philadelphia	PA	19104	Homeless Services/Shelter
Office of Supportive Housing	141 N. Juniper Street	Philadelphia	PA	19107	Homeless Services/Shelter
Eliza Shirley House	1320 Arch Street	Philadelphia	PA	19107	Homeless Services/Shelter
Ridge Avenue Shelter	1360 Ridge Avenue	Philadelphia	PA	19107	Homeless Services/Shelter
Mercy Hospice	334 South 13th Street	Philadelphia	PA	19107	Homeless Services/Shelter
People's Emergency Center	3902 Spring Garden Street	Philadelphia	PA	19104	Homeless Services/Shelter
Wayne Hall	5200 Wayne Avenue	Philadelphia	PA	19144	Homeless Services/Shelter
Brotherhood Mission	401 E. Girard Avenue	Philadelphia	PA	19125	Homeless Services/Shelter
Ontario St. Baptist Mission	114 W. Ontario St.	Philadelphia	PA	19140	Homeless Services/Shelter
St. John's Hospice	1221 Race Street	Philadelphia	PA	19105	Homeless Services/Shelter
Sunday Breakfast Association	302 North 13th Street	Philadelphia	PA	19105	Homeless Services/Shelter
Whosoever Gospel Mission	101 E. Chelten Avenue	Philadelphia	PA	19144	Homeless Services/Shelter
Covenant House	417 Callowhill Street	Philadelphia	PA	19123	Homeless Services/Shelter



Department of Human Services Division of C	1515 Arch Street	Philadelphia	PA	19102	Homeless Services/Shelter
Voyage House	1431 Lombard Street	Philadelphia	PA	19146	Homeless Services/Shelter
Youth Emergency Services	1526 Fairmount Avenue	Philadelphia	PA	19130	Homeless Services/Shelter
Traveler's Aid Society	121 N. Broad Street	Philadelphia	PA	19107	Homeless Services/Shelter
Women Against Abuse	100 South Broad Street	Philadelphia	PA	19110	Homeless Services/Shelter
VA Drop In Center	213 N. 4th Street	Philadelphia	PA	19106	Social Services
Philadelphia Committee to End Homelessness	802 N. Broad Street	Philadelphia	PA	19130	Homeless Services/Shelter
University City Hospitality Coalition	3741 Walnut Street	Philadelphia	PA	19104	Homeless Services/Shelter
Gateway Services Center	907 Hamilton Street	Philadelphia	PA	19107	Homeless Services/Shelter
West Philadelphia WIC Office	4148 Lancaster Avenue	Philadelphia	PA	19104	WIC
City Health Center #5	1900 N. 20th Street	Philadelphia	PA	19121	WIC
Frankford Avenue WIC Office	4806 Frankford Avenue	Philadelphia	PA	19124	WIC
Roxborough Health Center	5830 Henry Avenue	Philadelphia	PA	19128	WIC
Mobile Unit	642 N. Broad Street	Philadelphia	PA	19130	WIC
North Philadelphia WIC Office	3141 Germantown Avenue	Philadelphia	PA	19133	WIC
Lehigh WIC Office	217 Lehigh Avenue	Philadelphia	PA	19133	WIC
Kensington WIC Office	3047 Kensington Avenue	Philadelphia	PA	19134	WIC
Aramingo Avenue WIC Office	2401 E.Tioga Avenue	Philadelphia	PA	19134	WIC
Woodland Avenue Health Center	1741 S. 54th Street	Philadelphia	PA	19143	WIC
Germantown WIC Office	Germantown and Mt. Pleasant A	Philadelphia	PA	19144	WIC
South Philadelphia WIC Office	1536 S. Broad Street	Philadelphia	PA	19147	WIC
Northeast WIC Office	8570 Bustleton Avenue	Philadelphia	PA	19152	WIC
	Food Assets - Philadelphia Co	unty			
Name	Address	City	State	Zip Code	Туре
22nd and Tasker	22nd and Tasker St	Philadelphia	PA	19145	Farmers Market/Farm Stand
29th and Wharton	29th and Wharton St	Philadelphia	PA	19146	Farmers Market/Farm Stand
33rd and Diamond	2140 North 33rd Street	Philadelphia	PA	19121	Farmers Market/Farm Stand
58th and Chester	58th and Chester St	Philadelphia	PA	19143	Farmers Market/Farm Stand
Broad and Snyder	Broad and Snyder St	Philadelphia	PA	19145	Farmers Market/Farm Stand
Broad and South	Broad and South St	Philadelphia	PA	19147	Farmers Market/Farm Stand
Cecil B Moore	Cecil B Moore Ave & N Broad St.	Philadelphia	PA	19122	Farmers Market/Farm Stand
Chestnut Hill Growers Market	Winston Rd & Germantown Ave	Philadelphia	PA	19118	Farmers Market/Farm Stand
Clark Park	43rd St and Baltimore Ave	Philadelphia	PA	19104	Farmers Market/Farm Stand
Cliveden Park	Chew Ave and Johnson St	Philadelphia	PA	19119	Farmers Market/Farm Stand
Dickinson	E Moyamensing and Morris St	Philadelphia	PA	19148	Farmers Market/Farm Stand
				10101	Farmer Marchal /Farm Chard
Drexel University	33rd and Market St	Philadelphia	PA	19104	Farmers Market/Farm Stand



Fair Food	12th st and Arch St.	Philadelphia	PA	19107	Farmers Market/Farm Stand
Fairhill Square	4th St and Lehigh Ave	Philadelphia	PA	19133	Farmers Market/Farm Stand
Fairmount Farmers Market	22nd St and Fairmont Ave	Philadelphia	PA	19130	Farmers Market/Farm Stand
Farm 51	51st St and Chester Ave	Philadelphia	PA	19143	Farmers Market/Farm Stand
Fitler Square Market	23rd and Pine St	Philadelphia	PA	19103	Farmers Market/Farm Stand
Fountain	11th and Tasker St	Philadelphia	PA	19147	Farmers Market/Farm Stand
Francisville	1400 Ridge Ave	Philadelphia	PA	19130	Farmers Market/Farm Stand
Frankford and Berks	Frankford Ave and East Berks St	Philadelphia	PA	19135	Farmers Market/Farm Stand
Frankford Transportation Center		Philadelphia	PA	19124	Farmers Market/Farm Stand
Germantown	Bridge St and Frankford Ave 6026 Germantown Ave	Philadelphia	PA	19124	Farmers Market/Farm Stand
Girard and 27th Farm Stand			PA		·
	27th St and Girard Ave	Philadelphia	PA	19130	Farmers Market/Farm Stand
Gorgas Park	Ridge Ave at Acorn St	Philadelphia		19128	Farmers Market/Farm Stand
Greensgrow Farm	2501 E Cumberland Ave	Philadelphia	PA	19125	Farmers Market/Farm Stand
Grumblethorpe House	5267 Germantown Ave	Philadelphia	PA	19144	Farmers Market/Farm Stand
Haddington	52nd St and Haverford Ave	Philadelphia	PA	19139	Farmers Market/Farm Stand
Headhouse	2nd and Lombard St	Philadelphia	PA	19147	Farmers Market/Farm Stand
Henry Got Crops	7100 Henry Ave	Philadelphia	PA	19128	Farmers Market/Farm Stand
Hunting Park	W Hunting Park Ave and Old York	Philadelphia	PA	19140	Farmers Market/Farm Stand
IBC Market	1901 Market St	Philadelphia	PA	19103	Farmers Market/Farm Stand
Jefferson	10th and Chestnut St	Philadelphia	PA	19107	Farmers Market/Farm Stand
Lancaster Ave	3700 Lancaster Ave	Philadelphia	PA	19104	Farmers Market/Farm Stand
Mill Creek Farm	4901 Brown Street	Philadelphia	PA	19139	Farmers Market/Farm Stand
Mt Airy (Weaver's Way)	Carpenter Lane & Greene St	Philadelphia	PA	19119	Farmers Market/Farm Stand
Norris Square Park	N Hancock St & Diamond St	Philadelphia	PA	19122	Farmers Market/Farm Stand
Olney Transportation Center	Broad St and Olney Ave	Philadelphia	PA	19141	Farmers Market/Farm Stand
Overbrook Farms	6376 City Ave	Philadelphia	PA	19151	Farmers Market/Farm Stand
Oxford Circle	900 East Howell St	Philadelphia	PA	19149	Farmers Market/Farm Stand
Farmers Market at the Piazza	1033 N 2nd St	Philadelphia	PA	19123	Farmers Market/Farm Stand
Rittenhouse	18th and Walnut St	Philadelphia	PA	19103	Farmers Market/Farm Stand
Schuylkill River Park Market	25th and Spruce	Philadelphia	PA	19103	Farmers Market/Farm Stand
SEPTA Farmstand	1234 Market St	Philadelphia	PA	19107	Farmers Market/Farm Stand
Shar-Nels	2211 N21st St	Philadelphia .	PA	19132	Farmers Market/Farm Stand
South and Passyunk	South St and Passyunk Ave	Philadelphia	PA	19147	Farmers Market/Farm Stand
Suburban Station	16th St Concourse	Philadelphia	PA	19102	Farmers Market/Farm Stand
The Porch	30th Street Station	Philadelphia	PA	19104	Farmers Market/Farm Stand
University Square	36th and Walnut St	Philadelphia	PA	19104	Farmers Market/Farm Stand
Urban Tree Harvest	53rd St Between Wyalusing and P	Philadelphia	PA	19131	Farmers Market/Farm Stand



Wadsworth	1FFF Wadeworth Ava	Dhiladalahia	DΛ	19150	Formers Market/Form Stand
	1555 Wadsworth Ave	Philadelphia	PA		Farmers Market/Farm Stand
Walnut Hill	4610 Market St	Philadelphia	PA	19139	Farmers Market/Farm Stand
Weavers Way Community Programs Farm Stand	8424 Germantown Ave	Philadelphia	PA	19118	Farmers Market/Farm Stand
West Oak Lane	7200 Ogontz Ave	Philadelphia	PA	19138	Farmers Market/Farm Stand
48th & Baltimore Farmers Market	801 South 48th Street	Philadelphia	PA	19143	Farmers Market/Farm Stand
Academy Fresh	400 Washington Avenue	Philadelphia	PA	19147	Farmers Market/Farm Stand
Bella Vista	9th & Montrose St	Philadelphia	PA	19147	Farmers Market/Farm Stand
Broad and Ritner	Broad and Ritner St	Philadelphia	PA	19148	Farmers Market/Farm Stand
Chestnut Hill Flower & Garden	7639 Germantown Ave	Philadelphia	PA	19118	Farmers Market/Farm Stand
Drexel Farmers Market	3290 Chestnut Street	Philadelphia	PA	19104	Farmers Market/Farm Stand
Dutch Country Farmers Market	2031 Cottman Avenue	Philadelphia	PA	19149	Farmers Market/Farm Stand
Federation of Neighborhood Centers Teens	8TH & Poplar St	Philadelphia	PA	19123	Farmers Market/Farm Stand
Firehouse FM	701 South 50th Street & Baltimore	Philadelphia	PA	19143	Farmers Market/Farm Stand
Fitler Square	23rd Street & Pine Street	Philadelphia	PA	19103	Farmers Market/Farm Stand
Fountain Farmers Market	East Passyunk Avenue and Tasker	Philadelphia	PA	19148	Farmers Market/Farm Stand
Francisville Fm	1400 Ridge Ave	Philadelphia	PA	19130	Farmers Market/Farm Stand
Germantown	6700 Germantown Avenue	Philadelphia	PA	19119	Farmers Market/Farm Stand
Germantown Kitchen Garden	215 E Penn St	Philadelphia	PA	19144	Farmers Market/Farm Stand
Growing for Good	1552 Wadsworth Ave	Philadelphia	PA	19150	Farmers Market/Farm Stand
Mayor's Farmers Market	15th St. and JFK Blvd.	Philadelphia	PA	19107	Farmers Market/Farm Stand
MFSP Heritage Farm	4300 Monument Road	Philadelphia	PA	19131	Farmers Market/Farm Stand
Neighborhood Foods	53RD & Wyalusing	Philadelphia	PA	19131	Farmers Market/Farm Stand
New Growth Project	27th & Master Street	Philadelphia	PA	19121	Farmers Market/Farm Stand
Norris Square	W Susquehanna Ave & Howard St	Philadelphia	PA	19122	Farmers Market/Farm Stand
Palmer Park Farmers Market	Frankford Avenue & East Palmer	Philadelphia	PA	19125	Farmers Market/Farm Stand
Penn Campus	36th & Walnut Streets	Philadelphia .	PA	19104	Farmers Market/Farm Stand
Penn University Farmers Market	3600 Walnut Street	Philadelphia .	PA	19104	Farmers Market/Farm Stand
Pennsy Flea Market	1600 S Warfield St	Philadelphia Philadelphia	PA	19145	Farmers Market/Farm Stand
Pennypack Farm	43rd and Baltimore	Philadelphia	PA	19104	Farmers Market/Farm Stand
Prestons Paradise	839 N Preston St	Philadelphia	PA	19104	Farmers Market/Farm Stand
Produce Connection	1812 E Allegheny Ave	Philadelphia	PA	19134	Farmers Market/Farm Stand
Produce Farmers Market & Deli	2043 West Oregon Avenue	Philadelphia	PA	19145	Farmers Market/Farm Stand
Right Triangle Inc	1201 South 19th Street	Philadelphia	PA	19146	Farmers Market/Farm Stand
Sals Produce Plus	676 North Broad Street	Philadelphia	PA	19130	Farmers Market/Farm Stand
Share Food Program	2901 West Hunting Park Avenue	Philadelphia	PA	19129	Farmers Market/Farm Stand
Stenton Family Manor	1300 E Tulpehocken St	Philadelphia	PA	19138	Farmers Market/Farm Stand
The Point Breeze	1529 South 22nd Street	Philadelphia	PA	19146	Farmers Market/Farm Stand
THE FORM DICCEL	1323 30ddi 221id 30000	. maacipina	17	13170	ranners warkey rann Stand



Greater Philadelphia Coalittion Against Hu 1725 Fairmount Ave. Philadelphia PA 19130 Food Pantry/Cupboard Philadundance 3616 South Galloway Street Philadelphia PA 19137 Food Pantry/Cupboard Sidney Hillman Apts. 22 S. Ucard St. Philadelphia PA 19103 Food Pantry/Cupboard Sidney Hillman Apts. 22 S. 22nd St. Philadelphia PA 19103 Food Pantry/Cupboard PA 19104 Food Pantry/Cupboard One Day Al A Time 4016 Lancaster Ave. Philadelphia PA 19104 Food Pantry/Cupboard Chester Dionna Habitat 4086 Haverford Ave Philadelphia PA 19104 Food Pantry/Cupboard Chester Dionna Habitat 4086 Haverford Ave Philadelphia PA 19104 Food Pantry/Cupboard Mantua Farmily Center 3543 Fairmount Ave Philadelphia PA 19104 Food Pantry/Cupboard Mintua Farmily Center 3543 Fairmount Ave Philadelphia PA 19104 Food Pantry/Cupboard Intercultural Family Services 4225 Chestrux St Philadelphia PA 19104 Food Pantry/Cupboard Holy Tabemacle Church 3835 Haverford Ave Philadelphia PA 19104 Food Pantry/Cupboard Holy Tabemacle Church 3835 Haverford Ave Philadelphia PA 19104 Food Pantry/Cupboard Holy Tabemacle Church 3836 Haverford Ave Philadelphia PA 19104 Food Pantry/Cupboard Christian M. F. Baptist Church 3529 Haverford Ave Philadelphia PA 19104 Food Pantry/Cupboard Christian M. F. Baptist Church 3530 N. Sehth St Philadelphia PA 19104 Food Pantry/Cupboard Christian M. F. Baptist Church Sa30 N. Sehth St Philadelphia PA 19104 Food Pantry/Cupboard Ornace Evangelical Lutheran Church Sa30 N. Sehth St Philadelphia PA 19104 Food Pantry/Cupboard PA 19104 Food Pantry/Cupboard PA 19104 Food Pantry/Cupboard Christian M. F. Baptist Church Sa30 N. Sehth St Philadelphia PA 19104 Food Pantry/Cupboard PA 19104 Food Pantry/Cupb	West Philadelphia Fresh Food Hub	38th & Lancaster Ave	Philadelphia	PA	19104	Farmers Market/Farm Stand
Philabundance 3616 South Galloway Street Philadelphia PA 19148 Food Pantry/Cupboard St. Mark's Church 1625 Locust St. Philadelphia PA 19103 Food Pantry/Cupboard Ford Pantry/Cupboard PA 19104 Food Pantry/Cupboard PR 19104 Food Pantry/Cupboard PR 19104 Food Pantry/Cupboard PR 191	-					•
Sidney Hillman Apts. 22 S. 22nd St. Philadelphia PA 19103 Food Pantry/Cupboard A159 W. Girard Ave Philadelphia PA 19104 Food Pantry/Cupboard One Day At A Time 4016 Lancaster Ave. Philadelphia PA 19104 Food Pantry/Cupboard Chester Dionna Habitat 4086 Haverford Ave Philadelphia PA 19104 Food Pantry/Cupboard Mantua Haverford Community Center 631 N. 39th St Philadelphia PA 19104 Food Pantry/Cupboard Mantua Family Center 3543 Fairmount Ave Philadelphia PA 19104 Food Pantry/Cupboard Intercultural Family Services 4225 Chestnut St Philadelphia PA 19104 Food Pantry/Cupboard Indomitable Spirit 437 N. 42nd Street Philadelphia PA 19104 Food Pantry/Cupboard Indomitable Spirit 437 N. 42nd Street Philadelphia PA 19104 Food Pantry/Cupboard Indomitable Spirit 437 N. 42nd Street Philadelphia PA 19104 Food Pantry/Cupboard Indomitable Spirit 437 N. 42nd Street Philadelphia PA 19104 Food Pantry/Cupboard Greater Love Chapel 437 N. 42nd Street Philadelphia PA 19104 Food Pantry/Cupboard Greater Love Chapel 437 N. 42nd Street Philadelphia PA 19104 Food Pantry/Cupboard Grace Evangelical Lutheran Church 3529 Haverford Ave. Philadelphia PA 19104 Food Pantry/Cupboard Office Stangelical Lutheran Church 533 N. 36th St Philadelphia PA 19104 Food Pantry/Cupboard 40th Street Church of God 651 N. 40th Street Philadelphia PA 19104 Food Pantry/Cupboard 40th Street Church of God 651 N. 40th Street Philadelphia PA 19104 Food Pantry/Cupboard 40th Street Church of God 651 N. 40th Street Philadelphia PA 19104 Food Pantry/Cupboard 40th Street Church of God 652 N. 39th St Philadelphia PA 19104 Food Pantry/Cupboard 40th Street Church of God 653 N. 40th Street Philadelphia PA 19104 Food Pantry/Cupboard 40th Street Church of God 42nd & Parrish St Philadelphia PA 19104 Food Pantry/Cupboard 40th Greet Faith Inc 662 N. 39th St Philadelphia PA 19104 Food Pantry/Cupboard 40th Greet Faith Inc 662 N. 39th St Philadelphia PA 19104 Food Pantry/Cupboard 40th Greet Faith Inc 662 N. 39th St Philadelphia PA 19104 Food Pantry/Cupboard 40th Greet Faith Inc 662 N. 39th St		3616 South Galloway Street	•	PA	19148	
Sidney Hillman Apts. 22 S. 22nd St. Philadelphia PA 19103 Food Pantry/Cupboard First African Presbyterian Church 4159 W. Girard Ave Philadelphia PA 19104 Food Pantry/Cupboard Chester Dionna Habitat 4086 Haverford Ave Philadelphia PA 19104 Food Pantry/Cupboard Chester Dionna Habitat 4086 Haverford Ave Philadelphia PA 19104 Food Pantry/Cupboard Mantua Haverford Community Center 631 N. 39th St Philadelphia PA 19104 Food Pantry/Cupboard Intercultural Family Services 4225 Chestnut St Philadelphia PA 19104 Food Pantry/Cupboard Intercultural Family Services 4225 Chestnut St Philadelphia PA 19104 Food Pantry/Cupboard Indomitable Spirit 437 N. 42nd Street Philadelphia PA 19104 Food Pantry/Cupboard Indomitable Spirit 437 N. 42nd Street Philadelphia PA 19104 Food Pantry/Cupboard Greater Love Chapel 437 N. 40th Street Philadelphia PA 19104 Food Pantry/Cupboard Greater Love Chapel 437 N. 40th Street Philadelphia PA 19104 Food Pantry/Cupboard Greater Love Chapel 437 N. 40th Street Philadelphia PA 19104 Food Pantry/Cupboard Greater Love Chapel 437 N. 40th Street Philadelphia PA 19104 Food Pantry/Cupboard Greater Love Chapel 437 N. 40th Street Philadelphia PA 19104 Food Pantry/Cupboard Greater Church of God 651 N. 40th Street Philadelphia PA 19104 Food Pantry/Cupboard 40th Street Church of God 651 N. 40th Street Philadelphia PA 19104 Food Pantry/Cupboard New Bethelhem Baptist Church Prestone Aspen Sts. Philadelphia PA 19104 Food Pantry/Cupboard New Bethelhem Baptist Church Prestone Aspen Sts. Philadelphia PA 19104 Food Pantry/Cupboard Peoples Emergency Center 3902 Spring Garden St. Philadelphia PA 19104 Food Pantry/Cupboard Church of God 42nd Rearish St Philadelphia PA 19104 Food Pantry/Cupboard Church Of God 42nd Rearish St Philadelphia PA 19104 Food Pantry/Cupboard Prestone Faith Inc 662 N. 39th St. Philadelphia PA 19104 Food Pantry/Cupboard Prestone Faith Inc 662 N. 39th St. Philadelphia PA 19104 Food Pantry/Cupboard Prestone Faith Inc Proof Pantry/Cupboard Prestone Faith Inc Proof Pantry/Cupboard Proof Pantry/Cupboard Proo	St. Mark's Church	1625 Locust St.	Philadelphia Philadelphia	PA	19103	Food Pantry/Cupboard
One Day At A Time 4016 Lancaster Ave. Philadelphia PA 19104 Food Pantry/Cupboard Chester Dionna Habitat 4086 Haverford Ave Philadelphia PA 19104 Food Pantry/Cupboard Mantua Haverford Community Center 631 N. 39th St Philadelphia PA 19104 Food Pantry/Cupboard Mantua Family Center 3543 Fairmount Ave Philadelphia PA 19104 Food Pantry/Cupboard Intercultural Family Services 4225 Chestnut St Philadelphia PA 19104 Food Pantry/Cupboard Intercultural Family Services 4225 Chestnut St Philadelphia PA 19104 Food Pantry/Cupboard Holy Tabernacle Church 3335 Haverford Ave Philadelphia PA 19104 Food Pantry/Cupboard Holy Tabernacle Church 3335 Haverford Ave Philadelphia PA 19104 Food Pantry/Cupboard Greater Love Chapel 437 N. 40th Street Philadelphia PA 19104 Food Pantry/Cupboard Greater Love Chapel 437 N. 40th Street Philadelphia PA 19104 Food Pantry/Cupboard Greater Love Chapel A37 N. 40th Street Philadelphia PA 19104 Food Pantry/Cupboard Greater Love Chapel Greater Love Chapel A37 N. 40th Street Philadelphia PA 19104 Food Pantry/Cupboard A0th Street Church of God G51 N. 40th Street Philadelphia PA 19104 Food Pantry/Cupboard A0th Street Church of God G51 N. 40th Street Philadelphia PA 19104 Food Pantry/Cupboard A0th Street Church of God G51 N. 40th Street Philadelphia PA 19104 Food Pantry/Cupboard Mantua Scattered Site 3804 Mt. Vernon St Philadelphia PA 19104 Food Pantry/Cupboard Mantua Scattered Site 3804 Mt. Vernon St Philadelphia PA 19104 Food Pantry/Cupboard Mercy Douglass Ctr. Shepard G42 N. 41st St Philadelphia PA 19104 Food Pantry/Cupboard Mercy Douglass Ctr. Shepard G42 N. 41st St Philadelphia PA 19104 Food Pantry/Cupboard Mercy Douglass Ctr. Shepard G42 N. 41st St Philadelphia PA 19104 Food Pantry/Cupboard Mercy Douglass Ctr. Shepard G42 N. 41st St Philadelphia PA 19104 Food Pantry/Cupboard Mercy Douglass Ctr. Shepard G42 N. 41st St Philadelphia PA 19104 Food Pantry/Cupboard Mercy Douglass Ctr. Shepard G42 N. 41st St Philadelphia PA 19104 Food Pantry/Cupboard Food Pantry/Cupboard Mercy Douglass Ctr. Shepard G42 N. 41s	Sidney Hillman Apts.	22 S. 22nd St.		PA	19103	
Chester Dionna Habitat 4086 Haverford Ave Philadelphia PA 19104 Food Pantry/Cupboard Mantua Haverford Community Center 631 N. 39th St Philadelphia PA 19104 Food Pantry/Cupboard Intercultural Family Services 4225 Chestmut St Philadelphia PA 19104 Food Pantry/Cupboard Indomitable Spirit 437 N. 42nd Street Philadelphia PA 19104 Food Pantry/Cupboard Indomitable Spirit 437 N. 42nd Street Philadelphia PA 19104 Food Pantry/Cupboard Pholy Tabernacle Church 3835 Haverford Ave Philadelphia PA 19104 Food Pantry/Cupboard Greater Love Chapel 437 N. 40th Street Philadelphia PA 19104 Food Pantry/Cupboard Christian M. F. Baptist Church 3529 Haverford Ave. Philadelphia PA 19104 Food Pantry/Cupboard Christian M. F. Baptist Church 353 N. 36th St Philadelphia PA 19104 Food Pantry/Cupboard Christian M. F. Baptist Church God 651 N. 40th Street Philadelphia PA 19104 Food Pantry/Cupboard Christian M. F. Baptist Church Preston & Aspen Sts. Philadelphia PA 19104 Food Pantry/Cupboard New Bethlehem Baptist Church Preston & Aspen Sts. Philadelphia PA 19104 Food Pantry/Cupboard Preston & Aspen Sts. Philadelphia PA 19104 Food Pantry/Cupboard Preston & Aspen Sts. Philadelphia PA 19104 Food Pantry/Cupboard Mantus Scattered Site 3804 Mt. Vernon St Philadelphia PA 19104 Food Pantry/Cupboard Mantus Scattered Site 3804 Mt. Vernon St Philadelphia PA 19104 Food Pantry/Cupboard Church of Hope & Faith Inc 662 N. 39th St. Philadelphia PA 19104 Food Pantry/Cupboard Church of Hope & Faith Inc 662 N. 39th St. Philadelphia PA 19104 Food Pantry/Cupboard Mercy Douglass Ctr. Shepard 642 N. 41st St. Philadelphia PA 19104 Food Pantry/Cupboard Mercy Douglass Ctr. Shepard 642 N. 41st St. Philadelphia PA 19104 Food Pantry/Cupboard Gate to Heaven Ministry 3415 Haverford Ave Philadelphia PA 19104 Food Pantry/Cupboard Serond Antioch Baptist Church 912 N. 41st St. Philadelphia PA 19104 Food Pantry/Cupboard Second Antioch Baptist Church 912 N. 41st St. Philadelphia PA 19104 Food Pantry/Cupboard Second Antioch Baptist Church 912 N. 41st St. Philadelphia PA 19104 Food Pa		4159 W. Girard Ave	Philadelphia	PA	19104	Food Pantry/Cupboard
Chester Dionna Habitat 4086 Haverford Ave Philadelphia PA 19104 Food Pantry/Cupboard Mantua Haverford Community Center 631 N. 39th St Philadelphia PA 19104 Food Pantry/Cupboard Intercultural Family Services 4225 Chestmut St Philadelphia PA 19104 Food Pantry/Cupboard Indomitable Spirit 437 N. 42nd Street Philadelphia PA 19104 Food Pantry/Cupboard Indomitable Spirit 437 N. 42nd Street Philadelphia PA 19104 Food Pantry/Cupboard Pholy Tabernacle Church 3835 Haverford Ave Philadelphia PA 19104 Food Pantry/Cupboard Greater Love Chapel 437 N. 40th Street Philadelphia PA 19104 Food Pantry/Cupboard Christian M. F. Baptist Church 3529 Haverford Ave. Philadelphia PA 19104 Food Pantry/Cupboard Christian M. F. Baptist Church 353 N. 36th St Philadelphia PA 19104 Food Pantry/Cupboard Christian M. F. Baptist Church God 651 N. 40th Street Philadelphia PA 19104 Food Pantry/Cupboard Christian M. F. Baptist Church Preston & Aspen Sts. Philadelphia PA 19104 Food Pantry/Cupboard New Bethlehem Baptist Church Preston & Aspen Sts. Philadelphia PA 19104 Food Pantry/Cupboard Preston & Aspen Sts. Philadelphia PA 19104 Food Pantry/Cupboard Preston & Aspen Sts. Philadelphia PA 19104 Food Pantry/Cupboard Mantus Scattered Site 3804 Mt. Vernon St Philadelphia PA 19104 Food Pantry/Cupboard Mantus Scattered Site 3804 Mt. Vernon St Philadelphia PA 19104 Food Pantry/Cupboard Church of Hope & Faith Inc 662 N. 39th St. Philadelphia PA 19104 Food Pantry/Cupboard Church of Hope & Faith Inc 662 N. 39th St. Philadelphia PA 19104 Food Pantry/Cupboard Mercy Douglass Ctr. Shepard 642 N. 41st St. Philadelphia PA 19104 Food Pantry/Cupboard Mercy Douglass Ctr. Shepard 642 N. 41st St. Philadelphia PA 19104 Food Pantry/Cupboard Gate to Heaven Ministry 3415 Haverford Ave Philadelphia PA 19104 Food Pantry/Cupboard Serond Antioch Baptist Church 912 N. 41st St. Philadelphia PA 19104 Food Pantry/Cupboard Second Antioch Baptist Church 912 N. 41st St. Philadelphia PA 19104 Food Pantry/Cupboard Second Antioch Baptist Church 912 N. 41st St. Philadelphia PA 19104 Food Pa	One Day At A Time	4016 Lancaster Ave.	Philadelphia .	PA	19104	Food Pantry/Cupboard
Mantua Haverford Community Center 3543 Fairmount Ave Philadelphia PA 19104 Food Pantry/Cupboard Mantua Family Center 3543 Fairmount Ave Philadelphia PA 19104 Food Pantry/Cupboard Indomitable Spirit 437 N. 42nd Street Philadelphia PA 19104 Food Pantry/Cupboard Indomitable Spirit 437 N. 42nd Street Philadelphia PA 19104 Food Pantry/Cupboard Holy Tabernacle Church 3835 Haverford Ave Philadelphia PA 19104 Food Pantry/Cupboard Greater Love Chapel 437 N. 40th Street Philadelphia PA 19104 Food Pantry/Cupboard Greater Love Chapel 437 N. 40th Street Philadelphia PA 19104 Food Pantry/Cupboard Greater Love Chapel 437 N. 40th Street Philadelphia PA 19104 Food Pantry/Cupboard Christian Mr. F. Baptist Church 3529 Haverford Ave. Philadelphia PA 19104 Food Pantry/Cupboard Christian Mr. F. Baptist Church Preston & Aspen Sts. Philadelphia PA 19104 Food Pantry/Cupboard 40th Street Church of God 651 N. 40th Street Philadelphia PA 19104 Food Pantry/Cupboard Peoples Emergency Center 3902 Spring Garden St. Philadelphia PA 19104 Food Pantry/Cupboard Mantua Scattered Site 3804 Mt. Vernon St Philadelphia PA 19104 Food Pantry/Cupboard Church of Hope & Faith Inc 662 N. 39th St. Philadelphia PA 19104 Food Pantry/Cupboard Church of Hope & Faith Inc 662 N. 39th St. Philadelphia PA 19104 Food Pantry/Cupboard Church of Hope & Faith Inc 662 N. 39th St. Philadelphia PA 19104 Food Pantry/Cupboard Church of Hope & Faith Inc 662 N. 39th St. Philadelphia PA 19104 Food Pantry/Cupboard Church of Hope & Faith Inc 662 N. 39th St. Philadelphia PA 19104 Food Pantry/Cupboard Church of Hope & Faith Inc 662 N. 39th St. Philadelphia PA 19104 Food Pantry/Cupboard Church of Hope & Faith Inc 662 N. 39th St. Philadelphia PA 19104 Food Pantry/Cupboard Party/Cupboard Church of Hope & Faith Inc 662 N. 39th St. Philadelphia PA 19104 Food Pantry/Cupboard PA 191	Chester Dionna Habitat	4086 Haverford Ave		PA	19104	Food Pantry/Cupboard
Intercultural Family Services 4225 Chestnut St Philadelphia PA 19104 Food Pantry/Cupboard Indomitable Spirit 437 N. 42nd Street Philadelphia PA 19104 Food Pantry/Cupboard Holy Tabernacle Church 3835 Haverford Ave Philadelphia PA 19104 Food Pantry/Cupboard PAD	Mantua Haverford Community Center	631 N. 39th St	Philadelphia	PA	19104	Food Pantry/Cupboard
Indomitable Spirit 437 N. 42nd Street Philadelphia PA 19104 Food Pantry/Cupboard Holy Tabernacle Church 3835 Haverford Ave Philadelphia PA 19104 Food Pantry/Cupboard Greater Love Chapel 437 N. 40th Street Philadelphia PA 19104 Food Pantry/Cupboard Grace Evangelical Lutheran Church 3529 Haverford Ave. Philadelphia PA 19104 Food Pantry/Cupboard Christian M. F. 8aptist Church 533 N. 36th St Philadelphia PA 19104 Food Pantry/Cupboard 40th Street Church of God 651 N. 40th Street Philadelphia PA 19104 Food Pantry/Cupboard New Bethlehem Baptist Church Preston & Aspen Sts. Philadelphia PA 19104 Food Pantry/Cupboard Peoples Emergency Center 3902 Spring Garden St. Philadelphia PA 19104 Food Pantry/Cupboard Peoples Emergency Center 3902 Spring Garden St. Philadelphia PA 19104 Food Pantry/Cupboard Community Church of God 42nd & Parrish St Philadelphia PA 19104 Food Pantry/Cupboard Parrish Street Philadelphia PA 19104 Food Pantry/Cupboard Parrish Street Philadelphia PA 19104 Food Pantry/Cupboard Parrish Street Philadelphia PA 19104 Food Pantry/Cupboard	Mantua Family Center	3543 Fairmount Ave	Philadelphia .	PA	19104	Food Pantry/Cupboard
Holy Tabernacle Church 3835 Haverford Ave Philadelphia PA 19104 Food Pantry/Cupboard Greater Love Chapel 437 N. 40th Street Philadelphia PA 19104 Food Pantry/Cupboard Grace Evangelical Lutheran Church 3529 Haverford Ave. Philadelphia PA 19104 Food Pantry/Cupboard Grace Evangelical Lutheran Church 533 N. 36th St Philadelphia PA 19104 Food Pantry/Cupboard 40th Street Church of God 651 N. 40th Street Philadelphia PA 19104 Food Pantry/Cupboard New Bethlehem Baptist Church Preston & Aspen Sts. Philadelphia PA 19104 Food Pantry/Cupboard Peoples Emergency Center 3902 Spring Garden St. Philadelphia PA 19104 Food Pantry/Cupboard Mantua Scattered Site 3804 Mt. Vernon St Philadelphia PA 19104 Food Pantry/Cupboard Parish Food Pantry/Cupboard Parish Food Cupboard 3600 Baring St Philadelphia PA 19104 Food Pantry/Cupboard Parish Hood Cupboard 3600 Baring St Philadelphia PA 19104 Food Pantry/Cupboard Parish Food Cupboard 3600 Baring St Philadelphia PA 19104 Food Pantry/Cupboard Parish Hood Cupboard 3415 Haverford Ave Philadelphia PA 19104 Food Pantry/Cupboard Parish Allen Seniors 4035 Parrish Street Philadelphia PA 19104 Food Pantry/Cupboard Parish Allen Seniors 4035 Parrish Street Philadelphia PA 19104 Food Pantry/Cupboard Parish Allen Seniors 4035 Parrish Street Philadelphia PA 19104 Food Pantry/Cupboard Parish Church 3500 Baring St Philadelphia PA 19104 Food Pantry/Cupboard Parish Church 3500 Baring St Philadelphia PA 19104 Food Pantry/Cupboard Parish Church 3500 Baring St Philadelphia PA 19104 Food Pantry/Cupboard Parish Church 3500 Baring St Philadelphia PA 19104 Food Pantry/Cupboard Parish Church 3916 Locust Walk Philadelphia PA 19104 Food Pantry/Cupboard Parish Church 3916 Locust Walk Philadelphia PA 19104 F	Intercultural Family Services	4225 Chestnut St	Philadelphia	PA	19104	Food Pantry/Cupboard
Greater Love Chapel 437 N. 40th Street Philadelphia PA 19104 Food Pantry/Cupboard Grace Evangelical Lutheran Church 3529 Haverford Ave. Philadelphia PA 19104 Food Pantry/Cupboard Christian M. F. Baptist Church 533 N. 36th St Philadelphia PA 19104 Food Pantry/Cupboard 40th Street Church of God 651 N. 40th Street Philadelphia PA 19104 Food Pantry/Cupboard West Philadelphia PA 19104 Food Pantry/Cupboard Peoples Emergency Center 3902 Spring Garden St. Philadelphia PA 19104 Food Pantry/Cupboard Peoples Emergency Center 3902 Spring Garden St. Philadelphia PA 19104 Food Pantry/Cupboard Peoples Emergency Center 3902 Spring Garden St. Philadelphia PA 19104 Food Pantry/Cupboard Peoples Emergency Center 3902 Spring Garden St. Philadelphia PA 19104 Food Pantry/Cupboard Peoples Emergency Center 3902 Spring Garden St. Philadelphia PA 19104 Food Pantry/Cupboard Peoples Emergency Center 3902 Spring Garden St. Philadelphia PA 19104 Food Pantry/Cupboard Peoples Emergency Center 3804 Mt. Vernon St Philadelphia PA 19104 Food Pantry/Cupboard Church of Hope & Faith Inc 662 N. 39th St. Philadelphia PA 19104 Food Pantry/Cupboard Interfaith Food Cupboard 3600 Baring St Philadelphia PA 19104 Food Pantry/Cupboard Gate to Heaven Ministry 3415 Haverford Ave Philadelphia PA 19104 Food Pantry/Cupboard Gate to Heaven Ministry 3415 Haverford Ave Philadelphia PA 19104 Food Pantry/Cupboard Second Antioch Baptist Church 912 N. 41st St. Philadelphia PA 19104 Food Pantry/Cupboard Philadelphia PA 19104 Food Pantry/Cupboard Second Antioch Baptist Church 912 N. 41st St. Philadelphia PA 19104 Food Pantry/Cupboard Philadelphia PA 1	Indomitable Spirit	437 N. 42nd Street	Philadelphia	PA	19104	Food Pantry/Cupboard
Grace Evangelical Lutheran Church 3529 Haverford Ave. Philadelphia PA 19104 Food Pantry/Cupboard A0th Street Church of God 651 N. 40th Street Philadelphia PA 19104 Food Pantry/Cupboard A0th Street Church of God 651 N. 40th Street Philadelphia PA 19104 Food Pantry/Cupboard Preston & Aspen Sts. Philadelphia PA 19104 Food Pantry/Cupboard Peoples Emergency Center Preston & Aspen St. Philadelphia PA 19104 Food Pantry/Cupboard Peoples Emergency Center Preston & Aspen St. Philadelphia PA 19104 Food Pantry/Cupboard Mantua Scattered Site Philadelphia PA 19104 Food Pantry/Cupboard Mantua Scattered Site Philadelphia PA 19104 Food Pantry/Cupboard Mantua Scattered Site Philadelphia PA 19104 Food Pantry/Cupboard Church of Hope & Faith Inc Pa	Holy Tabernacle Church	3835 Haverford Ave	Philadelphia	PA	19104	Food Pantry/Cupboard
Christian M. F. Baptist Church 533 N. 36th St Philadelphia PA 19104 Food Pantry/Cupboard 40th Street Church of God 651 N. 40th Street Philadelphia PA 19104 Food Pantry/Cupboard Peoples Emergency Center 3902 Spring Garden St. Philadelphia PA 19104 Food Pantry/Cupboard Peoples Emergency Center 3902 Spring Garden St. Philadelphia PA 19104 Food Pantry/Cupboard Mantua Scattered Site 3804 Mt. Vernon St Philadelphia PA 19104 Food Pantry/Cupboard Community Church of God 42nd & Parrish St Philadelphia PA 19104 Food Pantry/Cupboard PA 19104 Parrish PA 19104 Food Pantry/Cupboard PA 19104 Parrish PA 191	Greater Love Chapel	437 N. 40th Street	Philadelphia	PA	19104	Food Pantry/Cupboard
40th Street Church of God 651 N. 40th Street Philadelphia PA 19104 Food Pantry/Cupboard New Bethlehem Baptist Church Preston & Aspen Sts. Philadelphia PA 19104 Food Pantry/Cupboard Peoples Emergency Center 3902 Spring Garden St. Philadelphia PA 19104 Food Pantry/Cupboard Mantua Scattered Site 3804 Mt. Vernon St Philadelphia PA 19104 Food Pantry/Cupboard Community Church of God 42nd & Parrish St Philadelphia PA 19104 Food Pantry/Cupboard Church of Hope & Faith Inc 662 N. 39th St. Philadelphia PA 19104 Food Pantry/Cupboard Church of Hope & Faith Inc 662 N. 39th St. Philadelphia PA 19104 Food Pantry/Cupboard Philadelphia PA 19104 Food Pantry/Cupboard Philadelphia PA 19104 Food Pantry/Cupboard Dinterfaith Food Cupboard Mercy Douglass Ctr. Shepard Gate to Heaven Ministry 3415 Haverford Ave Philadelphia PA 19104 Food Pantry/Cupboard PA 19104 F	Grace Evangelical Lutheran Church	3529 Haverford Ave.	Philadelphia	PA	19104	Food Pantry/Cupboard
New Bethlehem Baptist ChurchPreston & Aspen Sts.PhiladelphiaPA19104Food Pantry/CupboardPeoples Emergency Center3902 Spring Garden St.PhiladelphiaPA19104Food Pantry/CupboardMantua Scattered Site3804 Mt. Vernon StPhiladelphiaPA19104Food Pantry/CupboardCommunity Church of God42nd & Parrish StPhiladelphiaPA19104Food Pantry/CupboardChurch of Hope & Faith Inc662 N. 39th St.PhiladelphiaPA19104Food Pantry/CupboardMercy Douglass Ctr. Shepard642 N. 41st StPhiladelphiaPA19104Food Pantry/CupboardInterfaith Food Cupboard3600 Baring StPhiladelphiaPA19104Food Pantry/CupboardGate to Heaven Ministry3415 Haverford AvePhiladelphiaPA19104Food Pantry/CupboardSarah Allen Seniors4035 Parrish StreetPhiladelphiaPA19104Food Pantry/CupboardSecond Antioch Baptist Church912 N. 41st St.PhiladelphiaPA19104Food Pantry/CupboardVictory Baptist Church4238 Walllace StreetPhiladelphiaPA19104Food Pantry/CupboardMetropolitan Church3500 Baring StPhiladelphiaPA19104Food Pantry/CupboardSt. John United Church of God856 N. 40th StreetPhiladelphiaPA19104Food Pantry/CupboardSt. Mary's Church3916 Locust WalkPhiladelphiaPA19104Food Pantry/CupboardCaring About Sharing Inc.<	Christian M. F. Baptist Church	533 N. 36th St	Philadelphia	PA	19104	Food Pantry/Cupboard
Peoples Emergency Center 3902 Spring Garden St. Philadelphia PA 19104 Food Pantry/Cupboard Mantua Scattered Site 3804 Mt. Vernon St Philadelphia PA 19104 Food Pantry/Cupboard Community Church of God 42 nd & Parrish St Philadelphia PA 19104 Food Pantry/Cupboard PA 19104 Food Pantry/Cupboard PA 19104 Food Pantry/Cupboard PA 19104 Food Pantry/Cupboard PA 19104 Food Pant	40th Street Church of God	651 N. 40th Street	Philadelphia	PA	19104	Food Pantry/Cupboard
Mantua Scattered Site 3804 Mt. Vernon St Philadelphia PA 19104 Food Pantry/Cupboard Community Church of God 42nd & Parrish St Philadelphia PA 19104 Food Pantry/Cupboard Church of Hope & Faith Inc 662 N. 39th St. Philadelphia PA 19104 Food Pantry/Cupboard Mercy Douglass Ctr. Shepard 642 N. 41st St Philadelphia PA 19104 Food Pantry/Cupboard Interfaith Food Cupboard 3600 Baring St Philadelphia PA 19104 Food Pantry/Cupboard Gate to Heaven Ministry 3415 Haverford Ave Philadelphia PA 19104 Food Pantry/Cupboard Sarah Allen Seniors 4035 Parrish Street Philadelphia PA 19104 Food Pantry/Cupboard Second Antioch Baptist Church 912 N. 41st St. Philadelphia PA 19104 Food Pantry/Cupboard Wictory Baptist Church 4238 Walllace Street Philadelphia PA 19104 Food Pantry/Cupboard Metropolitan Church 3500 Baring St Philadelphia PA 19104 Food Pantry/Cupboard St. John United Church of God 856 N. 40th Street Philadelphia PA 19104 Food Pantry/Cupboard St. John United Church of God 856 N. 40th Street Philadelphia PA 19104 Food Pantry/Cupboard St. Mary's Church 3916 Locust Walk Philadelphia PA 19104 Food Pantry/Cupboard St. Mary's Church 3900 Spring Garden Street Philadelphia PA 19104 Food Pantry/Cupboard Caring About Sharing Inc. 3900 Spring Garden Street Philadelphia PA 19104 Food Pantry/Cupboard West Philadelphia PA 19104 Food Pantry/Cupboard PA 19104 Food Pantry/Cupboar	New Bethlehem Baptist Church	Preston & Aspen Sts.	Philadelphia	PA	19104	Food Pantry/Cupboard
Community Church of God 42 nd & Parrish St Philadelphia PA 19104 Food Pantry/Cupboard Church of Hope & Faith Inc 662 N. 39th St. Philadelphia PA 19104 Food Pantry/Cupboard Mercy Douglass Ctr. Shepard 642 N. 41st St Philadelphia PA 19104 Food Pantry/Cupboard Interfaith Food Cupboard 3600 Baring St Philadelphia PA 19104 Food Pantry/Cupboard Gate to Heaven Ministry 3415 Haverford Ave Philadelphia PA 19104 Food Pantry/Cupboard Sarah Allen Seniors 4035 Parrish Street Philadelphia PA 19104 Food Pantry/Cupboard Second Antioch Baptist Church 912 N. 41st St. Philadelphia PA 19104 Food Pantry/Cupboard Victory Baptist Church 4238 Walllace Street Philadelphia PA 19104 Food Pantry/Cupboard Metropolitan Church 3500 Baring St Philadelphia PA 19104 Food Pantry/Cupboard St. John United Church of God 856 N. 40th Street Philadelphia PA 19104 Food Pantry/Cupboard St. Many's Church 3916 Locust Walk Philadelphia PA 19104 Food Pantry/Cupboard St. Many's Church 3900 Spring Garden Street Philadelphia PA 19104 Food Pantry/Cupboard Caring About Sharing Inc. 3900 Spring Garden Street Philadelphia PA 19104 Food Pantry/Cupboard United Emergency Action 1117 N. 40th Street Philadelphia PA 19104 Food Pantry/Cupboard Ralston/Mercy Douglass House 3817 Market St Philadelphia PA 19104 Food Pantry/Cupboard	Peoples Emergency Center	3902 Spring Garden St.	Philadelphia	PA	19104	Food Pantry/Cupboard
Church of Hope & Faith Inc 662 N. 39th St. Philadelphia PA 19104 Food Pantry/Cupboard Mercy Douglass Ctr. Shepard 642 N. 41st St Philadelphia PA 19104 Food Pantry/Cupboard Interfaith Food Cupboard 3600 Baring St Philadelphia PA 19104 Food Pantry/Cupboard Gate to Heaven Ministry 3415 Haverford Ave Philadelphia PA 19104 Food Pantry/Cupboard Sarah Allen Seniors 4035 Parrish Street Philadelphia PA 19104 Food Pantry/Cupboard Second Antioch Baptist Church 912 N. 41st St. Philadelphia PA 19104 Food Pantry/Cupboard Victory Baptist Church 4238 Walllace Street Philadelphia PA 19104 Food Pantry/Cupboard Metropolitan Church 3500 Baring St Philadelphia PA 19104 Food Pantry/Cupboard St. John United Church of God 856 N. 40th Street Philadelphia PA 19104 Food Pantry/Cupboard St. John United Church of God 856 N. 40th Street Philadelphia PA 19104 Food Pantry/Cupboard St. Mary's Church 3916 Locust Walk Philadelphia PA 19104 Food Pantry/Cupboard St. Mary's Church 3900 Spring Garden Street Philadelphia PA 19104 Food Pantry/Cupboard Caring About Sharing Inc. 3900 Spring Garden Street Philadelphia PA 19104 Food Pantry/Cupboard United Emergency Action 1117 N. 40th Street Philadelphia PA 19104 Food Pantry/Cupboard Ralston/Mercy Douglass House 3817 Market St Philadelphia PA 19104 Food Pantry/Cupboard Food Pantry/Cupboard PA 19104	Mantua Scattered Site	3804 Mt. Vernon St	Philadelphia	PA	19104	Food Pantry/Cupboard
Mercy Douglass Ctr. Shepard642 N. 41st StPhiladelphiaPA19104Food Pantry/CupboardInterfaith Food Cupboard3600 Baring StPhiladelphiaPA19104Food Pantry/CupboardGate to Heaven Ministry3415 Haverford AvePhiladelphiaPA19104Food Pantry/CupboardSarah Allen Seniors4035 Parrish StreetPhiladelphiaPA19104Food Pantry/CupboardSecond Antioch Baptist Church912 N. 41st St.PhiladelphiaPA19104Food Pantry/CupboardVictory Baptist Church4238 Walllace StreetPhiladelphiaPA19104Food Pantry/CupboardMetropolitan Church3500 Baring StPhiladelphiaPA19104Food Pantry/CupboardSt. John United Church of God856 N. 40th StreetPhiladelphiaPA19104Food Pantry/CupboardSharing & Caring Center500 N. 39th St.PhiladelphiaPA19104Food Pantry/CupboardSt. Mary's Church3916 Locust WalkPhiladelphiaPA19104Food Pantry/CupboardCaring About Sharing Inc.3900 Spring Garden StreetPhiladelphiaPA19104Food Pantry/CupboardUnited Emergency Action1117 N. 40th StreetPhiladelphiaPA19104Food Pantry/CupboardWest Phila. SDA Church4018 Fairmount AvenuePhiladelphiaPA19104Food Pantry/CupboardRalston/Mercy Douglass House3817 Market StPhiladelphiaPA19104Food Pantry/Cupboard	Community Church of God	42nd & Parrish St	Philadelphia	PA	19104	Food Pantry/Cupboard
Interfaith Food Cupboard 3600 Baring St Philadelphia PA 19104 Food Pantry/Cupboard Gate to Heaven Ministry 3415 Haverford Ave Philadelphia PA 19104 Food Pantry/Cupboard PA Second Antioch Baptist Church 912 N. 41st St. Philadelphia PA 19104 Food Pantry/Cupboard PA 19104 Food Pantry/Cupboard PA Philadelphia PA P	Church of Hope & Faith Inc	662 N. 39th St.	Philadelphia	PA	19104	Food Pantry/Cupboard
Gate to Heaven Ministry3415 Haverford AvePhiladelphiaPA19104Food Pantry/CupboardSarah Allen Seniors4035 Parrish StreetPhiladelphiaPA19104Food Pantry/CupboardSecond Antioch Baptist Church912 N. 41st St.PhiladelphiaPA19104Food Pantry/CupboardVictory Baptist Church4238 Walllace StreetPhiladelphiaPA19104Food Pantry/CupboardMetropolitan Church3500 Baring StPhiladelphiaPA19104Food Pantry/CupboardSt. John United Church of God856 N. 40th StreetPhiladelphiaPA19104Food Pantry/CupboardSharing & Caring Center500 N. 39th St.PhiladelphiaPA19104Food Pantry/CupboardSt. Mary's Church3916 Locust WalkPhiladelphiaPA19104Food Pantry/CupboardCaring About Sharing Inc.3900 Spring Garden StreetPhiladelphiaPA19104Food Pantry/CupboardUnited Emergency Action1117 N. 40th StreetPhiladelphiaPA19104Food Pantry/CupboardWest Phila. SDA Church4018 Fairmount AvenuePhiladelphiaPA19104Food Pantry/CupboardRalston/Mercy Douglass House3817 Market StPhiladelphiaPA19104Food Pantry/Cupboard	Mercy Douglass Ctr. Shepard	642 N. 41st St	Philadelphia	PA	19104	Food Pantry/Cupboard
Sarah Allen Seniors 4035 Parrish Street Philadelphia PA 19104 Food Pantry/Cupboard Philadelphia Victory Baptist Church 912 N. 41st St. Philadelphia PA 19104 Food Pantry/Cupboard	Interfaith Food Cupboard	3600 Baring St	Philadelphia	PA	19104	Food Pantry/Cupboard
Second Antioch Baptist Church 912 N. 41st St. Philadelphia PA 19104 Food Pantry/Cupboard Victory Baptist Church 4238 Walllace Street Philadelphia PA 19104 Food Pantry/Cupboard Metropolitan Church 3500 Baring St Philadelphia PA 19104 Food Pantry/Cupboard St. John United Church of God 856 N. 40th Street Philadelphia PA 19104 Food Pantry/Cupboard Sharing & Caring Center 500 N. 39th St. Philadelphia PA 19104 Food Pantry/Cupboard St. Mary's Church 3916 Locust Walk Philadelphia PA 19104 Food Pantry/Cupboard Caring About Sharing Inc. 3900 Spring Garden Street Philadelphia PA 19104 Food Pantry/Cupboard United Emergency Action 1117 N. 40th Street Philadelphia PA 19104 Food Pantry/Cupboard West Phila. SDA Church 4018 Fairmount Avenue Philadelphia PA 19104 Food Pantry/Cupboard Ralston/Mercy Douglass House	Gate to Heaven Ministry	3415 Haverford Ave	Philadelphia	PA	19104	Food Pantry/Cupboard
Victory Baptist Church 4238 Walllace Street Philadelphia PA 19104 Food Pantry/Cupboard Metropolitan Church 3500 Baring St Philadelphia PA 19104 Food Pantry/Cupboard St. John United Church of God 856 N. 40th Street Philadelphia PA 19104 Food Pantry/Cupboard Sharing & Caring Center 500 N. 39th St. Philadelphia PA 19104 Food Pantry/Cupboard St. Mary's Church 3916 Locust Walk Philadelphia PA 19104 Food Pantry/Cupboard Caring About Sharing Inc. 3900 Spring Garden Street Philadelphia PA 19104 Food Pantry/Cupboard United Emergency Action 1117 N. 40th Street Philadelphia PA 19104 Food Pantry/Cupboard West Phila. SDA Church 4018 Fairmount Avenue Philadelphia PA 19104 Food Pantry/Cupboard Ralston/Mercy Douglass House 3817 Market St Philadelphia PA 19104 Food Pantry/Cupboard	Sarah Allen Seniors	4035 Parrish Street	Philadelphia	PA	19104	Food Pantry/Cupboard
Metropolitan Church3500 Baring StPhiladelphiaPA19104Food Pantry/CupboardSt. John United Church of God856 N. 40th StreetPhiladelphiaPA19104Food Pantry/CupboardSharing & Caring Center500 N. 39th St.PhiladelphiaPA19104Food Pantry/CupboardSt. Mary's Church3916 Locust WalkPhiladelphiaPA19104Food Pantry/CupboardCaring About Sharing Inc.3900 Spring Garden StreetPhiladelphiaPA19104Food Pantry/CupboardUnited Emergency Action1117 N. 40th StreetPhiladelphiaPA19104Food Pantry/CupboardWest Phila. SDA Church4018 Fairmount AvenuePhiladelphiaPA19104Food Pantry/CupboardRalston/Mercy Douglass House3817 Market StPhiladelphiaPA19104Food Pantry/Cupboard	Second Antioch Baptist Church	912 N. 41st St.	Philadelphia	PA	19104	Food Pantry/Cupboard
St. John United Church of God 856 N. 40th Street Philadelphia PA 19104 Food Pantry/Cupboard Sharing & Caring Center 500 N. 39th St. Philadelphia PA 19104 Food Pantry/Cupboard St. Mary's Church 3916 Locust Walk Philadelphia PA 19104 Food Pantry/Cupboard Philadelphia PA 19104 Food Pantry/Cupboard Philadelphia PA 19104 Food Pantry/Cupboard United Emergency Action 1117 N. 40th Street Philadelphia PA 19104 Food Pantry/Cupboard Ralston/Mercy Douglass House 3817 Market St Philadelphia PA 19104 Food Pantry/Cupboard	Victory Baptist Church	4238 Walllace Street	Philadelphia	PA	19104	Food Pantry/Cupboard
Sharing & Caring Center 500 N. 39th St. Philadelphia PA 19104 Food Pantry/Cupboard St. Mary's Church 3916 Locust Walk Philadelphia PA 19104 Food Pantry/Cupboard Caring About Sharing Inc. 3900 Spring Garden Street Philadelphia PA 19104 Food Pantry/Cupboard United Emergency Action 1117 N. 40th Street Philadelphia PA 19104 Food Pantry/Cupboard West Phila. SDA Church 4018 Fairmount Avenue Philadelphia PA 19104 Food Pantry/Cupboard Ralston/Mercy Douglass House 3817 Market St Philadelphia PA 19104 Food Pantry/Cupboard	Metropolitan Church	3500 Baring St	Philadelphia	PA	19104	Food Pantry/Cupboard
St. Mary's Church3916 Locust WalkPhiladelphiaPA19104Food Pantry/CupboardCaring About Sharing Inc.3900 Spring Garden StreetPhiladelphiaPA19104Food Pantry/CupboardUnited Emergency Action1117 N. 40th StreetPhiladelphiaPA19104Food Pantry/CupboardWest Phila. SDA Church4018 Fairmount AvenuePhiladelphiaPA19104Food Pantry/CupboardRalston/Mercy Douglass House3817 Market StPhiladelphiaPA19104Food Pantry/Cupboard	St. John United Church of God	856 N. 40th Street	Philadelphia	PA	19104	Food Pantry/Cupboard
Caring About Sharing Inc. 3900 Spring Garden Street Philadelphia PA 19104 Food Pantry/Cupboard United Emergency Action 1117 N. 40th Street Philadelphia PA 19104 Food Pantry/Cupboard West Phila. SDA Church 4018 Fairmount Avenue Philadelphia PA 19104 Food Pantry/Cupboard Ralston/Mercy Douglass House 3817 Market St Philadelphia PA 19104 Food Pantry/Cupboard	Sharing & Caring Center	500 N. 39th St.	Philadelphia	PA	19104	Food Pantry/Cupboard
United Emergency Action 1117 N. 40th Street Philadelphia PA 19104 Food Pantry/Cupboard West Phila. SDA Church 4018 Fairmount Avenue Philadelphia PA 19104 Food Pantry/Cupboard Ralston/Mercy Douglass House 3817 Market St Philadelphia PA 19104 Food Pantry/Cupboard	St. Mary's Church	3916 Locust Walk	Philadelphia	PA	19104	Food Pantry/Cupboard
West Phila. SDA Church4018 Fairmount AvenuePhiladelphiaPA19104Food Pantry/CupboardRalston/Mercy Douglass House3817 Market StPhiladelphiaPA19104Food Pantry/Cupboard	Caring About Sharing Inc.	3900 Spring Garden Street	Philadelphia	PA	19104	Food Pantry/Cupboard
Ralston/Mercy Douglass House 3817 Market St Philadelphia PA 19104 Food Pantry/Cupboard	United Emergency Action	1117 N. 40th Street	Philadelphia	PA	19104	Food Pantry/Cupboard
	West Phila. SDA Church	4018 Fairmount Avenue	Philadelphia	PA	19104	Food Pantry/Cupboard
Old St. Joseph's Church 321 Willings Alley Philadelphia PA 19106 Food Pantry/Cupboard	Ralston/Mercy Douglass House	3817 Market St	Philadelphia	PA	19104	Food Pantry/Cupboard
	Old St. Joseph's Church	321 Willings Alley	Philadelphia	PA	19106	Food Pantry/Cupboard



Philadelphia Community Health Alternatives 1201 Chestnut St., 3rd FI Philadelphia PA 19117 Food Pantry/Cupboard 1707 Shelmire Ave Philadelphia PA 19111 Food Pantry/Cupboard 6150 Algon Ave Philadelphia PA 19111 Food Pantry/Cupboard Mt. Olive Church of God 7244 Rising Sun Avenue Philadelphia PA 19111 Food Pantry/Cupboard Mt. Olive Church of God 7244 Rising Sun Avenue Philadelphia PA 19111 Food Pantry/Cupboard All Saints 9601 Frankford Ave Philadelphia PA 19111 Food Pantry/Cupboard 81 Saints 9601 Frankford Ave Philadelphia PA 19111 Food Pantry/Cupboard 81 Saints 1946 Weish Rd Philadelphia PA 19115 Food Pantry/Cupboard 81 Saints 81 Separate St. Paul's Church 22 E. Chestnut Hill Ave Philadelphia PA 19118 Food Pantry/Cupboard 82 Separate St. Paul's Church 20 C. Cliveden St Philadelphia PA 19119 Food Pantry/Cupboard 82 Separate PA 19110 Food Pantry/Cupboard 84 Sh Sh Sh Philadelphia PA 19120 Food Pantry/Cupboard 84 Sh Sh Sh Philadelphia PA 19120 Food Pantry/Cupboard 84 Sh Sh Sh Philadelphia PA 19120 Food Pantry/Cupboard 84 Sh Sh Sh Philadelphia PA 19120 Food Pantry/Cupboard 84 Sh Sh Sh Philadelphia PA 19120 Food Pantry/Cupboard 84 Sh Sh Sh Philadelphia PA 19120 Food Pantry/Cupboard 84 Sh Sh Sh Philadelphia PA 19120 Food Pantry/Cupboard 84 Sh Sh Philadelphia PA 19120 Food Pantry/Cupboard 84 Sh Sh Sh Philadelphia PA 19120 Food Pantry/Cupboard 84 Sh Sh Philadelphia PA 19121 Food Pantry/Cupboard 85 Philadelphia PA 19121 Food Pantry/Cupboard 85 Philadelphia PA 19121 Food Pantry/Cupboard 86 Sh PA 19121 Food Pantry/C	St. Peters Church	313 Pine St.	Philadelphia F	PA 19106	Food Pantry/Cupboard
First Church of the Nazarene 1707 Shelmire Ave Philadelphia PA 19111 Food Pantry/Cupboard 6150 Algon Ave Philadelphia PA 19111 Food Pantry/Cupboard All Saints 9601 Frankford Ave Philadelphia PA 19111 Food Pantry/Cupboard All Saints 9601 Frankford Ave Philadelphia PA 19111 Food Pantry/Cupboard All Saints 9601 Frankford Ave Philadelphia PA 19114 Food Pantry/Cupboard All Saints 9601 Frankford Ave Philadelphia PA 19115 Food Pantry/Cupboard All Saints 9601 Frankford Ave Philadelphia PA 19116 Food Pantry/Cupboard All Saints PA 19117 Food Pantry/Cupboard All Saints PA 19118 Food Pantry/Cupboard Description Bernartown SDA Church 200 E. Cliveden St Philadelphia PA 19119 Food Pantry/Cupboard Description Berthel Full Gospel S20 W. Roosevelt Blvd Philadelphia PA 19120 Food Pantry/Cupboard Description Incarnation of Our Lord Church 5105 N. 5th St Philadelphia PA 19120 Food Pantry/Cupboard Incarnation of Our Lord Church 5105 N. 5th St Philadelphia PA 19120 Food Pantry/Cupboard Pettorville Presbyterian 214 E. Wyoming Ave Philadelphia PA 19120 Food Pantry/Cupboard Christ Evangel. Lutheran Church 3006 W. Diamond St Philadelphia PA 19121 Food Pantry/Cupboard Christ Evangel. Lutheran Church 1801 N. 32nd St Philadelphia PA 19121 Food Pantry/Cupboard Christ Evangel. Lutheran Church 1801 N. 32nd St Philadelphia PA 19121 Food Pantry/Cupboard Christ Evangel. Lutheran Church 1801 N. 33rd St Philadelphia PA 19121 Food Pantry/Cupboard Christ Evangel. Lutheran Church 1801 N. 33rd St Philadelphia PA 19121 Food Pantry/Cupboard Christ Evangel. Lutheran Church 1801 N. 33rd St Philadelphia PA 19121 Food Pantry/Cupboard Christ Evangel. Lutheran Church 1801 N. 33rd St Philadelphia PA 19121 Food Pantry/Cupboard Christ Evangel. Lutheran Church 1801 N. 33rd St Philadelphia PA 19121 Food Pantry/Cupboard Christ Evangel. Lutheran Church 1801 N. 33rd St Philadelphia PA 19121 Food Pantry/Cupboard Christ Evangel. Lutheran Church 1801 N. 33rd St Philadelphia PA 19121 Food Pantry/Cupboard PA 19121 Food Pantry/Cupboard PA 19121 Food Pantry/Cupboard PA 19121	Fillipino American Congress	251 Lawrence St	Philadelphia F	PA 19106	Food Pantry/Cupboard
Oxford Village Food Cupboard 6150 Algon Ave Philadelphia PA 19111 Food Pantry/Cupboard Mt. Olive Church of God 7244 Rising Sun Avenue Philadelphia PA 19111 Food Pantry/Cupboard Mt. Olive Church of God 7244 Rising Sun Avenue Philadelphia PA 19115 Food Pantry/Cupboard Memorial Church of St. Luke 1946 Welsh Rd Philadelphia PA 19115 Food Pantry/Cupboard Memorial Church of St. Luke 1946 Welsh Rd Philadelphia PA 19115 Food Pantry/Cupboard Memorial Church of St. Luke 1946 Welsh Rd Philadelphia PA 19115 Food Pantry/Cupboard Memorial Church Of St. Luke 1946 Welsh Rd Philadelphia PA 19116 Food Pantry/Cupboard Asian Social Services Center 4943 N. Sth St Philadelphia PA 19120 Food Pantry/Cupboard Asian Social Services Center 4943 N. Sth St Philadelphia PA 19120 Food Pantry/Cupboard Moriah Baptist Church 5105 N. Sth St Philadelphia PA 19120 Food Pantry/Cupboard Moriah Baptist Church 4815-17 N. Front St Philadelphia PA 19120 Food Pantry/Cupboard Moriah Baptist Church 4815-17 N. Front St Philadelphia PA 19120 Food Pantry/Cupboard Feltonville Presbyterian 214 E. Wyoming Ave Philadelphia PA 19120 Food Pantry/Cupboard Christ Evangel Lutheran Church 3006 W. Diamond St Philadelphia PA 19121 Food Pantry/Cupboard Christ Evangel Lutheran Church 3006 W. Diamond St Philadelphia PA 19121 Food Pantry/Cupboard Christ Evangel Lutheran Church 1801 N. 32nd St Philadelphia PA 19121 Food Pantry/Cupboard Christ Evangel Lutheran Church 2117 N. 33rd St Philadelphia PA 19121 Food Pantry/Cupboard Christ How All Standard St PA 19121 Food Pantry/Cupboard Christ How All St PA 19121 Food Pantry/Cupboard P	Philadelphia Community Health Alternatives	1201 Chestnut St., 3rd Fl	Philadelphia F	PA 19107	Food Pantry/Cupboard
Mt. Olive Church of God 7244 Rising Sun Avenue Philadelphia PA 19111 Food Pantry/Cupboard All Saints 9601 Frankford Ave Philadelphia PA 19114 Food Pantry/Cupboard St. Paul's Church 1946 Welsh Rd Philadelphia PA 19115 Food Pantry/Cupboard St. Paul's Church 22 E. Chestnut Hill Ave Philadelphia PA 19118 Food Pantry/Cupboard St. Paul's Church 20 E. Cliveden St Philadelphia PA 19119 Food Pantry/Cupboard St. Paul's Church 20 E. Cliveden St Philadelphia PA 19110 Food Pantry/Cupboard Bethel Full Gospel 520 W. Roosevelt Blvd Philadelphia PA 19120 Food Pantry/Cupboard Bethel Full Gospel 520 W. Roosevelt Blvd Philadelphia PA 19120 Food Pantry/Cupboard Bethel Full Gospel 520 W. Roosevelt Blvd Philadelphia PA 19120 Food Pantry/Cupboard Bethel Full Gospel 520 W. Roosevelt Blvd Philadelphia PA 19120 Food Pantry/Cupboard Bethel Full Gospel 10carnation of Our Lord Church 1	First Church of the Nazarene	1707 Shelmire Ave	Philadelphia F	PA 19111	Food Pantry/Cupboard
All Saints 9601 Frankford Ave Philadelphia PA 19114 Food Pantry/Cupboard Memorial Church of St. Luke 1946 Welsh Rd Philadelphia PA 19115 Food Pantry/Cupboard St. Paul's Church 22 E. Chestnut Hill Ave Philadelphia PA 19115 Food Pantry/Cupboard Germantown SDA Church 220 E. Cliveden St Philadelphia PA 19119 Food Pantry/Cupboard Asian Social Services Center 4943 N. 5th St Philadelphia PA 19120 Food Pantry/Cupboard Bethel Full Gospel 520 W. Roosevelt Blvd Philadelphia PA 19120 Food Pantry/Cupboard Bethel Full Gospel 520 W. Roosevelt Blvd Philadelphia PA 19120 Food Pantry/Cupboard Moriah Baptist Church 5105 N. 5th St Philadelphia PA 19120 Food Pantry/Cupboard Moriah Baptist Church 4815-17 N. Front St Philadelphia PA 19120 Food Pantry/Cupboard Feltonville Presbyterian 214 E. Wyoming Ave Philadelphia PA 19120 Food Pantry/Cupboard Faith Tabernacle Church of God 2431 W. Master Street Philadelphia PA 19121 Food Pantry/Cupboard Christ Evangel, Lutheran Church 3006 W. Diamond St Philadelphia PA 19121 Food Pantry/Cupboard Christ Evangel, Lutheran Church 1801 N. 32nd St Philadelphia PA 19121 Food Pantry/Cupboard Church of the Advocate 2121 N. Gratz St. Philadelphia PA 19121 Food Pantry/Cupboard Church of the Advocate 2121 N. Gratz St. Philadelphia PA 19121 Food Pantry/Cupboard Fair Havens Human Support 2343 Ridge Ave. Philadelphia PA 19121 Food Pantry/Cupboard Johnson Concern & Care Center. 2229 W. Thompson St Philadelphia PA 19121 Food Pantry/Cupboard Johnson Homes Tenant Council 2500 W. Norris St Philadelphia PA 19121 Food Pantry/Cupboard Johnson Homes Tenant Council 2500 W. Norris St Philadelphia PA 19121 Food Pantry/Cupboard Madeira Family Center 2123 N. Gratz St. Philadelphia PA 19121 Food Pantry/Cupboard Madeira Family Center 2124 N. Gratz Street Philadelphia PA 19121 Food Pantry/Cupboard Madeira Family Center 2124 N. Gratz Street Philadelphia PA 19121 Food Pantry/Cupboard Mortgomery Townhouse 2002 W. Berks St Philadelphia PA 19121 Food Pantry/Cupboard Mew Salem Baptist Church 1721-23 N. Croskey St Philadelphia PA 19121	Oxford Village Food Cupboard	6150 Algon Ave	Philadelphia F	PA 19111	Food Pantry/Cupboard
Memorial Church of St. Luke 1946 Welsh Rd Philadelphia PA 19115 Food Pantry/Cupboard St. Paul's Church 22 E. Chestnut Hill Ave Philadelphia PA 19118 Food Pantry/Cupboard Asian Social Services Center 200 E. Cliveden St Philadelphia PA 19119 Food Pantry/Cupboard Asian Social Services Center 4943 N. 5th St Philadelphia PA 19120 Food Pantry/Cupboard Bethel Full Gospel 520 W. Roosevelt Blvd Philadelphia PA 19120 Food Pantry/Cupboard Moriah Baptis Church 5105 N. 5th St Philadelphia PA 19120 Food Pantry/Cupboard Moriah Baptis Church 4815-17 N. Front St Philadelphia PA 19120 Food Pantry/Cupboard Moriah Baptis Church 4815-17 N. Front St Philadelphia PA 19120 Food Pantry/Cupboard Moriah Baptis Church 606 Q 2431 W. Master Street Philadelphia PA 19120 Food Pantry/Cupboard Feltonville Presbyterian 214 E. Wyoming Ave Philadelphia PA 19120 Food Pantry/Cupboard Faith Tabernacle Church of God 2431 W. Master Street Philadelphia PA 19121 Food Pantry/Cupboard Christ Evangel. Lutheran Church 3006 W. Diamond St Philadelphia PA 19121 Food Pantry/Cupboard Christian Love Baptist Church 1801 N. 32nd St Philadelphia PA 19121 Food Pantry/Cupboard Church of the Advocate 2121 N. Gratz St. Philadelphia PA 19121 Food Pantry/Cupboard Church of the Advocate 2121 N. Gratz St. Philadelphia PA 19121 Food Pantry/Cupboard Church of the Advocate 2121 N. Gratz St. Philadelphia PA 19121 Food Pantry/Cupboard Church Star Human Support 2343 Ridge Ave. Philadelphia PA 19121 Food Pantry/Cupboard Johnson Concern & Care Center. 2229 W. Thompson St Philadelphia PA 19121 Food Pantry/Cupboard Johnson Homes Tenant Council 2500 W. Norris St Philadelphia PA 19121 Food Pantry/Cupboard Madeira Family Center 2123 N. Gratz St. Philadelphia PA 19121 Food Pantry/Cupboard Madeira Family Center 2123 N. Gratz St. Philadelphia PA 19121 Food Pantry/Cupboard Moleira Family Center 2123 N. Gratz St. Philadelphia PA 19121 Food Pantry/Cupboard Moleira Family Center 2123 N. Gratz St. Philadelphia PA 19121 Food Pantry/Cupboard Moleira Family Center 2124 N. Gratz Street Philadelphia	Mt. Olive Church of God	7244 Rising Sun Avenue	Philadelphia F	PA 19111	Food Pantry/Cupboard
St. Paul's Church 22 E. Chestnut Hill Ave Philadelphia PA 19118 Food Pantry/Cupboard Germantown SDA Church 200 E. Cliveden St Philadelphia PA 19120 Food Pantry/Cupboard Bethel Full Gospel 520 W. Roosevelt Blvd Philadelphia PA 19120 Food Pantry/Cupboard Bethel Full Gospel 520 W. Roosevelt Blvd Philadelphia PA 19120 Food Pantry/Cupboard Incarnation of Our Lord Church 5105 N. Sth St Philadelphia PA 19120 Food Pantry/Cupboard Incarnation of Our Lord Church 5105 N. Sth St Philadelphia PA 19120 Food Pantry/Cupboard Moriah Baptist Church 4815-17 N. Front St Philadelphia PA 19120 Food Pantry/Cupboard Feltonville Presbyterian 214 E. Wyoming Ave Philadelphia PA 19120 Food Pantry/Cupboard Faith Tabernacle Church of God 2431 W. Master Street Philadelphia PA 19121 Food Pantry/Cupboard Christ Evangel. Lutheran Church 3006 W. Diamond St Philadelphia PA 19121 Food Pantry/Cupboard Christ Evangel. Lutheran Church 1801 N. 32nd St Philadelphia PA 19121 Food Pantry/Cupboard Christ Evangel. Lutheran Church 1801 N. 32nd St Philadelphia PA 19121 Food Pantry/Cupboard Christ Evangel. Lutheran Church 1801 N. 32nd St Philadelphia PA 19121 Food Pantry/Cupboard Christ Evangel. Lutheran Support 2117 N. 33rd St Philadelphia PA 19121 Food Pantry/Cupboard Cornerstone Baptist Church 2117 N. 33rd St Philadelphia PA 19121 Food Pantry/Cupboard Cornerstone Baptist Church 2117 N. 33rd St Philadelphia PA 19121 Food Pantry/Cupboard Cornerstone Baptist Church 213 Ridge Ave. Philadelphia PA 19121 Food Pantry/Cupboard Dolnson Concern & Care Center. 2229 W. Thompson St Philadelphia PA 19121 Food Pantry/Cupboard Kelsey Keys 1756 N. 25th St. Philadelphia PA 19121 Food Pantry/Cupboard Moriate Family Center 213 N. Gratz St. Philadelphia PA 19121 Food Pantry/Cupboard Moriate Family Center 213 N. Gratz St. Philadelphia PA 19121 Food Pantry/Cupboard Moriate Family Center 214 N. Gratz Street Philadelphia PA 19121 Food Pantry/Cupboard Moriate Family Center 214 N. Gratz Street Philadelphia PA 19121 Food Pantry/Cupboard Moriate Family Center 214 N. Gratz Street Phil	All Saints	9601 Frankford Ave	Philadelphia F	PA 19114	Food Pantry/Cupboard
Germantown SDA Church 200 E. Cliveden St Philadelphia PA 19110 Food Pantry/Cupboard Asian Social Services Center 4943 N. 5th St Philadelphia PA 19120 Food Pantry/Cupboard PA 19121 Pood	Memorial Church of St. Luke	1946 Welsh Rd	Philadelphia F	PA 19115	Food Pantry/Cupboard
Asian Social Services Center 4943 N. 5th St Philadelphia PA 19120 Food Pantry/Cupboard Bethel Full Gospel 520 W. Roosevelt Blvd Philadelphia PA 19120 Food Pantry/Cupboard Moriah Baptist Church 5105 N. 5th St Philadelphia PA 19120 Food Pantry/Cupboard Moriah Baptist Church A815-17 N. Front St Philadelphia PA 19120 Food Pantry/Cupboard Feltonville Presbyterian 214 E. Wyoming Ave Philadelphia PA 19120 Food Pantry/Cupboard Feltonville Presbyterian 214 E. Wyoming Ave Philadelphia PA 19120 Food Pantry/Cupboard Faith Tabernacle Church of God 2431 W. Master Street Philadelphia PA 19121 Food Pantry/Cupboard Christ Evangel. Lutheran Church 3006 W. Diamond St Philadelphia PA 19121 Food Pantry/Cupboard Christian Love Baptist Church 1801 N. 32nd St Philadelphia PA 19121 Food Pantry/Cupboard Christian Love Baptist Church 1810 N. 32nd St Philadelphia PA 19121 Food Pantry/Cupboard Christian Support Cornerstone Baptist Church 2117 N. 33rd St Philadelphia PA 19121 Food Pantry/Cupboard Cornerstone Baptist Church 2117 N. 33rd St Philadelphia PA 19121 Food Pantry/Cupboard Fair Havens Human Support 2343 Ridge Ave. Philadelphia PA 19121 Food Pantry/Cupboard Johnson Concern & Care Center. 2229 W. Thompson St Philadelphia PA 19121 Food Pantry/Cupboard Johnson Homes Tenant Council 2500 W. Norris St Philadelphia PA 19121 Food Pantry/Cupboard Madeira Family Center 2123 N. Gratz St. Philadelphia PA 19121 Food Pantry/Cupboard Madeira Family Center 2123 N. Gratz St. Philadelphia PA 19121 Food Pantry/Cupboard Montgomery Townhouse 2002 W. Berks St Philadelphia PA 19121 Food Pantry/Cupboard Montgomery Townhouse 2002 W. Berks St Philadelphia PA 19121 Food Pantry/Cupboard Montgomery Townhouse 2002 W. Berks St Philadelphia PA 19121 Food Pantry/Cupboard Montgomery Townhouse 2002 W. Berks St Philadelphia PA 19121 Food Pantry/Cupboard Montgomery Townhouse 2002 W. Berks St Philadelphia PA 19121 Food Pantry/Cupboard Secolior Citizens Community 2124 Cecil B. Moore Ave Philadelphia PA 19121 Food Pantry/Cupboard Secolior Citizens Community PA 19121 Food	St. Paul's Church	22 E. Chestnut Hill Ave	Philadelphia F	PA 19118	Food Pantry/Cupboard
Bethel Full Gospel 520 W. Roosevelt Blvd Philadelphia PA 19120 Food Pantry/Cupboard Incarnation of Our Lord Church 5105 N. 5th St Philadelphia PA 19120 Food Pantry/Cupboard Moriah Baptist Church 4815-17 N. Front St Philadelphia PA 19120 Food Pantry/Cupboard Feltonville Presbyterian 214 E. Wyoming Ave Philadelphia PA 19120 Food Pantry/Cupboard Faith Tabernacle Church of God 2431 W. Master Street Philadelphia PA 19121 Food Pantry/Cupboard Christ Evangel. Lutheran Church 3006 W. Diamond St Philadelphia PA 19121 Food Pantry/Cupboard Christ Evangel. Lutheran Church 1801 N. 32nd St Philadelphia PA 19121 Food Pantry/Cupboard Christ Evangel. Lutheran Church 1801 N. 32nd St Philadelphia PA 19121 Food Pantry/Cupboard Christ Evangel. Lutheran Church 1801 N. 32nd St Philadelphia PA 19121 Food Pantry/Cupboard Church of the Advocate 2121 N. Gratz St. Philadelphia PA 19121 Food Pantry/Cupboard Church of the Advocate 2121 N. 33rd St Philadelphia PA 19121 Food Pantry/Cupboard Church of the Advocate 2121 N. Gratz St. Philadelphia PA 19121 Food Pantry/Cupboard Pair Hawens Support 2343 Ridge Ave. Philadelphia PA 19121 Food Pantry/Cupboard Johnson Concern & Care Center. 2229 W. Thompson St Philadelphia PA 19121 Food Pantry/Cupboard Johnson Homes Tenant Council 2500 W. Norris St Philadelphia PA 19121 Food Pantry/Cupboard Kelsey Keys 1756 N. 25th St. Philadelphia PA 19121 Food Pantry/Cupboard M. Glive Holy Temple 1469 N. Broad Street Philadelphia PA 19121 Food Pantry/Cupboard M. Olive Holy Temple 1469 N. Broad Street Philadelphia PA 19121 Food Pantry/Cupboard Montgomery Townhouse 2002 W. Berks St Philadelphia PA 19121 Food Pantry/Cupboard Montgomery Townhouse 2002 W. Berks St Philadelphia PA 19121 Food Pantry/Cupboard Montgomery Townhouse 2002 W. Berks St Philadelphia PA 19121 Food Pantry/Cupboard Senior Citizens Community 2124 Cecil B. Moore Ave Philadelphia PA 19121 Food Pantry/Cupboard Senior Citizens Community 2124 Cecil B. Moore Ave Philadelphia PA 19121 Food Pantry/Cupboard Deliverance Revival Temple 2000 N. 18th Street Philade	Germantown SDA Church	200 E. Cliveden St	Philadelphia F	PA 19119	Food Pantry/Cupboard
Incarnation of Our Lord Church 5105 N. 5th St Philadelphia PA 19120 Food Pantry/Cupboard Moriah Baptist Church 4815-17 N. Front St Philadelphia PA 19120 Food Pantry/Cupboard Feltonville Presbyterian 214 E. Wyoming Ave Philadelphia PA 19120 Food Pantry/Cupboard Fortistian Love Baptist Church 3006 W. Diamond St Philadelphia PA 19121 Food Pantry/Cupboard Christ Evangel. Lutheran Church 3006 W. Diamond St Philadelphia PA 19121 Food Pantry/Cupboard Christ Evangel. Lutheran Church 1801 N. 32nd St Philadelphia PA 19121 Food Pantry/Cupboard Christian Love Baptist Church 1801 N. 32nd St Philadelphia PA 19121 Food Pantry/Cupboard Christian Love Baptist Church 1211 N. 33rd St Philadelphia PA 19121 Food Pantry/Cupboard Fair Havens Human Support 2343 Ridge Ave. Philadelphia PA 19121 Food Pantry/Cupboard Johnson Concern & Care Center. 2229 W. Thompson St Philadelphia PA 19121 Food Pantry/Cupboard Johnson Homes Tenant Council 2500 W. Norris St Philadelphia PA 19121 Food Pantry/Cupboard Kelsey Keys 1756 N. 25th St. Philadelphia PA 19121 Food Pantry/Cupboard Mt. Olive Holy Temple 1469 N. Broad Street Philadelphia PA 19121 Food Pantry/Cupboard Mt. Olive Holy Temple 1469 N. Broad Street Philadelphia PA 19121 Food Pantry/Cupboard Montgomery Townhouse 2002 W. Berks St Philadelphia PA 19121 Food Pantry/Cupboard Montgomery Townhouse 2002 W. Berks St Philadelphia PA 19121 Food Pantry/Cupboard Montgomery Townhouse 2002 W. Berks St Philadelphia PA 19121 Food Pantry/Cupboard Montgomery Townhouse 2002 W. Berks St Philadelphia PA 19121 Food Pantry/Cupboard Pantry	Asian Social Services Center	4943 N. 5th St	Philadelphia F	PA 19120	Food Pantry/Cupboard
Moriah Baptist Church 4815-17 N. Front St Philadelphia PA 19120 Food Pantry/Cupboard Feltonville Presbyterian 214 E. Wyoming Ave Philadelphia PA 19120 Food Pantry/Cupboard Faith Tabernacle Church of God 2431 W. Master Street Philadelphia PA 19121 Food Pantry/Cupboard Christ Evangel. Lutheran Church 3006 W. Diamond St Philadelphia PA 19121 Food Pantry/Cupboard Christian Love Baptist Church 1801 N. 32nd St Philadelphia PA 19121 Food Pantry/Cupboard Church of the Advocate 2121 N. Gratz St. Philadelphia PA 19121 Food Pantry/Cupboard Cornerstone Baptist Church 2117 N. 33rd St Philadelphia PA 19121 Food Pantry/Cupboard Cornerstone Baptist Church 2117 N. 33rd St Philadelphia PA 19121 Food Pantry/Cupboard Cornerstone Baptist Church 2117 N. 33rd St Philadelphia PA 19121 Food Pantry/Cupboard Johnson Concern & Care Center. 2229 W. Thompson St Philadelphia PA 19121 Food Pantry/Cupboard Molenson Concern & Care Center. 2229 W. Thompson St Philadelphia PA 19121 Food Pantry/Cupboard Meleira Family Center 2123 N. Gratz St. Philadelphia PA 19121 Food Pantry/Cupboard Meleira Family Center 2123 N. Gratz St. Philadelphia PA 19121 Food Pantry/Cupboard Mt. Olive Holy Temple 1469 N. Broad Street Philadelphia PA 19121 Food Pantry/Cupboard Montgomery Townhouse 2002 W. Berks St Philadelphia PA 19121 Food Pantry/Cupboard New Salem Baptist Church 1721-23 N. Croskey St Philadelphia PA 19121 Food Pantry/Cupboard Senior Citizens Community 2124 Cecil B. Moore Ave Philadelphia PA 19121 Food Pantry/Cupboard PA 19121 Pood Pantry/Cupboard PA 1912	Bethel Full Gospel	520 W. Roosevelt Blvd	Philadelphia F	PA 19120	Food Pantry/Cupboard
Feltonville Presbyterian 214 E. Wyoming Ave Philadelphia PA 19120 Food Pantry/Cupboard Faith Tabernacle Church of God 2431 W. Master Street Philadelphia PA 19121 Food Pantry/Cupboard Christ Evangel. Lutheran Church 3006 W. Diamond St Philadelphia PA 19121 Food Pantry/Cupboard Christian Love Baptist Church 1801 N. 32nd St Philadelphia PA 19121 Food Pantry/Cupboard Church of the Advocate 2121 N. Gratz St. Philadelphia PA 19121 Food Pantry/Cupboard Church of the Advocate 2121 N. Gratz St. Philadelphia PA 19121 Food Pantry/Cupboard Church of the Advocate 2121 N. Gratz St. Philadelphia PA 19121 Food Pantry/Cupboard Pantry/Cupboard Fair Havens Human Support 2343 Ridge Ave. Philadelphia PA 19121 Food Pantry/Cupboard Johnson Concern & Care Center. 2229 W. Thompson St Philadelphia PA 19121 Food Pantry/Cupboard Johnson Homes Tenant Council 2500 W. Norris St Philadelphia PA 19121 Food Pantry/Cupboard Madeira Family Center 2123 N. Gratz St. Philadelphia PA 19121 Food Pantry/Cupboard Madeira Family Center 2123 N. Gratz St. Philadelphia PA 19121 Food Pantry/Cupboard Mt. Olive Holy Temple 1469 N. Broad Street Philadelphia PA 19121 Food Pantry/Cupboard Montgomery Townhouse 2002 W. Berks St Philadelphia PA 19121 Food Pantry/Cupboard Montgomery Townhouse 2002 W. Berks St Philadelphia PA 19121 Food Pantry/Cupboard New Salem Baptist Church 1721-23 N. Croskey St Philadelphia PA 19121 Food Pantry/Cupboard PA 19121 Food Pantry/Cupboard New Salem Baptist Church 1721-23 N. Croskey St Philadelphia PA 19121 Food Pantry/Cupboard PA 19121 Food Pantry/Cupboard PA 19121 Food Pantry/Cupboard New Salem Baptist Church 1721-23 N. Croskey St Philadelphia PA 19121 Food Pantry/Cupboard PA 19121	Incarnation of Our Lord Church	5105 N. 5th St	Philadelphia F	PA 19120	Food Pantry/Cupboard
Faith Tabernacle Church of God 2431 W. Master Street Philadelphia PA 19121 Food Pantry/Cupboard Christ Evangel. Lutheran Church 3006 W. Diamond St Philadelphia PA 19121 Food Pantry/Cupboard Christ Evangel. Lutheran Church 1801 N. 32nd St Philadelphia PA 19121 Food Pantry/Cupboard Church of the Advocate 2121 N. Gratz St. Philadelphia PA 19121 Food Pantry/Cupboard Cornerstone Baptist Church 2117 N. 33rd St Philadelphia PA 19121 Food Pantry/Cupboard Cornerstone Baptist Church 2117 N. 33rd St Philadelphia PA 19121 Food Pantry/Cupboard PA 19121 Pood Pantry/Cupboard PA 19121	Moriah Baptist Church	4815-17 N. Front St	Philadelphia F	PA 19120	Food Pantry/Cupboard
Christ Evangel. Lutheran Church 3006 W. Diamond St Philadelphia PA 19121 Food Pantry/Cupboard Christian Love Baptist Church 1801 N. 32nd St Philadelphia PA 19121 Food Pantry/Cupboard Church of the Advocate 2121 N. Gratz St. Philadelphia PA 19121 Food Pantry/Cupboard Cornerstone Baptist Church 2117 N. 33rd St Philadelphia PA 19121 Food Pantry/Cupboard Pair Havens Human Support 2343 Ridge Ave. Philadelphia PA 19121 Food Pantry/Cupboard Johnson Concern & Care Center. 2229 W. Thompson St Philadelphia PA 19121 Food Pantry/Cupboard	Feltonville Presbyterian	214 E. Wyoming Ave	Philadelphia F	PA 19120	Food Pantry/Cupboard
Christian Love Baptist Church 1801 N. 32nd St Philadelphia PA 19121 Food Pantry/Cupboard Church of the Advocate 2121 N. Gratz St. Philadelphia PA 19121 Food Pantry/Cupboard Cornerstone Baptist Church 2117 N. 33rd St Philadelphia PA 19121 Food Pantry/Cupboard PA 19121 Food Pantry/Cupboard PA 19121 Food Pantry/Cupboard PA 19121 Pood Pantry/Cupboard Philadelphia PA 19121 Pood Pantry/Cupboard Pood Pantry/Cupboard Philadelphia PA 19121 Pood Pantry/Cupboard Po	Faith Tabernacle Church of God	2431 W. Master Street	Philadelphia F	PA 19121	Food Pantry/Cupboard
Church of the Advocate 2121 N. Gratz St. Philadelphia PA 19121 Food Pantry/Cupboard Cornerstone Baptist Church 2117 N. 33rd St Philadelphia PA 19121 Food Pantry/Cupboard Fair Havens Human Support 2343 Ridge Ave. Philadelphia PA 19121 Food Pantry/Cupboard Johnson Concern & Care Center. 2229 W. Thompson St Philadelphia PA 19121 Food Pantry/Cupboard Johnson Homes Tenant Council 2500 W. Norris St Philadelphia PA 19121 Food Pantry/Cupboard Kelsey Keys 1756 N. 25th St. Philadelphia PA 19121 Food Pantry/Cupboard Madeira Family Center 2123 N. Gratz St. Philadelphia PA 19121 Food Pantry/Cupboard Mt. Olive Holy Temple 1469 N. Broad Street Philadelphia PA 19121 Food Pantry/Cupboard Mt. Gratz Street Philadelphia PA 19121 Food Pantry/Cupboard Montgomery Townhouse 2002 W. Berks St Philadelphia PA 19121 Food Pantry/Cupboard Montgomery Townhouse 2002 W. Berks St Philadelphia PA 19121 Food Pantry/Cupboard Montgomery Townhouse 2002 W. Berks St Philadelphia PA 19121 Food Pantry/Cupboard Montgomery Citizens Community 2124 Cecil B. Moore Ave Philadelphia PA 19121 Food Pantry/Cupboard Special Needs 1632 N. 29th St Philadelphia PA 19121 Food Pantry/Cupboard PA 19121 Food Pantry/C	Christ Evangel. Lutheran Church	3006 W. Diamond St	Philadelphia F	PA 19121	Food Pantry/Cupboard
Cornerstone Baptist Church 2117 N. 33rd St Philadelphia PA 19121 Food Pantry/Cupboard Johnson Concern & Care Center. 2229 W. Thompson St Philadelphia PA 19121 Food Pantry/Cupboard Johnson Homes Tenant Council Philadelphia PA 19121 Food Pantry/Cupboard Johnson Homes Tenant Council Philadelphia PA 19121 Food Pantry/Cupboard Johnson Homes Tenant Council Philadelphia PA 19121 Food Pantry/Cupboard Madeira Family Center Philadelphia PA 19121 Food Pantry/Cupboard Mt. Olive Holy Temple PA 19121 Food Pantry/Cupboard Mt. Olive Holy Temple PA 19121 Food Pantry/Cupboard Montgomery Townhouse Philadelphia PA 19121 Food Pantry/Cupboard Senior Citizens Community Philadelphia PA 19121 Food Pantry/Cupboard Senior Citizens Community Philadelphia PA 19121 Food Pantry/Cupboard Special Needs Philadelphia PA 19121 Food Pantry/Cupboard Susquehanna Philadelphia PA 19121 Food Pantry/Cupboard Philadelphia PA 19121 Food Pant	Christian Love Baptist Church	1801 N. 32nd St	Philadelphia F	PA 19121	Food Pantry/Cupboard
Fair Havens Human Support 2343 Ridge Ave. Philadelphia PA 19121 Food Pantry/Cupboard Johnson Concern & Care Center. 2229 W. Thompson St Philadelphia PA 19121 Food Pantry/Cupboard Johnson Homes Tenant Council 2500 W. Norris St Philadelphia PA 19121 Food Pantry/Cupboard Relsey Keys Philadelphia PA 19121 Food Pantry/Cupboard PA Madeira Family Center Philadelphia PA 19121 Food Pantry/Cupboard PA Mt. Olive Holy Temple PA 1469 N. Broad Street Philadelphia PA 19121 Food Pantry/Cupboard	Church of the Advocate	2121 N. Gratz St.	Philadelphia F	PA 19121	Food Pantry/Cupboard
Johnson Concern & Care Center. 2229 W. Thompson St Philadelphia PA 19121 Food Pantry/Cupboard Johnson Homes Tenant Council 2500 W. Norris St Philadelphia PA 19121 Food Pantry/Cupboard Kelsey Keys 1756 N. 25th St. Philadelphia PA 19121 Food Pantry/Cupboard Madeira Family Center 2123 N. Gratz St. Philadelphia PA 19121 Food Pantry/Cupboard Mt. Olive Holy Temple 1469 N. Broad Street Philadelphia PA 19121 Food Pantry/Cupboard Mt. Olive Holy Temple 1469 N. Broad Street Philadelphia PA 19121 Food Pantry/Cupboard Montgomery Townhouse 2002 W. Berks St Philadelphia PA 19121 Food Pantry/Cupboard New Salem Baptist Church 1721-23 N. Croskey St Philadelphia PA 19121 Food Pantry/Cupboard Senior Citizens Community 2124 Cecil B. Moore Ave Philadelphia PA 19121 Food Pantry/Cupboard Susquehanna 1815 Susquehanna Ave Philadelphia PA 19121 Food Pantry/Cupboard Deliverance Revival Temple 2000 N. 18th Street Philadelphia PA 19121 Food Pantry/Cupboard Golden Star Baptist Church 1635 27th Street Philadelphia PA 19121 Food Pantry/Cupboard Wayland Temple B.C. 2500 Cecil B. Moore Ave. Philadelphia PA 19121 Food Pantry/Cupboard	Cornerstone Baptist Church	2117 N. 33rd St	Philadelphia F	PA 19121	Food Pantry/Cupboard
Johnson Homes Tenant Council 2500 W. Norris St Philadelphia PA 19121 Food Pantry/Cupboard Relsey Keys 1756 N. 25th St. Philadelphia PA 19121 Food Pantry/Cupboard Madeira Family Center 2123 N. Gratz St. Philadelphia PA 19121 Food Pantry/Cupboard Mt. Olive Holy Temple 1469 N. Broad Street Philadelphia PA 19121 Food Pantry/Cupboard PA 19121 Food Pantry/Cupboard PA Montgomery Townhouse 2002 W. Berks St Philadelphia PA 19121 Food Pantry/Cupboard PA New Salem Baptist Church 1721-23 N. Croskey St Philadelphia PA 19121 Food Pantry/Cupboard PA 19121 Pood Pantry/Cupboard PA 1912	Fair Havens Human Support	2343 Ridge Ave.	Philadelphia F	PA 19121	Food Pantry/Cupboard
Kelsey Keys 1756 N. 25th St. Philadelphia PA 19121 Food Pantry/Cupboard Madeira Family Center 2123 N. Gratz St. Philadelphia PA 19121 Food Pantry/Cupboard Mt. Olive Holy Temple 1469 N. Broad Street Philadelphia PA 19121 Food Pantry/Cupboard Pamily Resource Center 2114 N. Gratz Street Philadelphia PA 19121 Food Pantry/Cupboard Montgomery Townhouse 2002 W. Berks St Philadelphia PA 19121 Food Pantry/Cupboard New Salem Baptist Church 1721-23 N. Croskey St Philadelphia PA 19121 Food Pantry/Cupboard Senior Citizens Community 2124 Cecil B. Moore Ave Philadelphia PA 19121 Food Pantry/Cupboard Special Needs 1632 N. 29th St Philadelphia PA 19121 Food Pantry/Cupboard Susquehanna 1815 Susquehanna Ave Philadelphia PA 19121 Food Pantry/Cupboard Deliverance Revival Temple 2000 N. 18th Street Philadelphia PA 19121 Food Pantry/Cupboard Golden Star Baptist Church 1635 27th Street Philadelphia PA 19121 Food Pantry/Cupboard Wayland Temple B.C. 2500 Cecil B. Moore Ave. Philadelphia PA 19121 Food Pantry/Cupboard PA 19121 Food Pantry	Johnson Concern & Care Center.	2229 W. Thompson St	Philadelphia F	PA 19121	Food Pantry/Cupboard
Madeira Family Center 2123 N. Gratz St. Philadelphia PA 19121 Food Pantry/Cupboard Mt. Olive Holy Temple 1469 N. Broad Street Philadelphia PA 19121 Food Pantry/Cupboard PA 19121 Pood Pantry/Cupboard	Johnson Homes Tenant Council	2500 W. Norris St	Philadelphia F	PA 19121	Food Pantry/Cupboard
Mt. Olive Holy Temple 1469 N. Broad Street Philadelphia PA 19121 Food Pantry/Cupboard Pamily Resource Center 2114 N. Gratz Street Philadelphia PA 19121 Food Pantry/Cupboard Pamily Resource Center 2002 W. Berks St Philadelphia PA 19121 Food Pantry/Cupboard Pamily Resource Center Philadelphia PA 19121 Food Pantry/Cupboard Pamily Resource Philadelphia PA 19121 Food Pantry/Cupboard Pamily Resource Pamily Pam	Kelsey Keys	1756 N. 25th St.	Philadelphia F	PA 19121	Food Pantry/Cupboard
Family Resource Center 2114 N. Gratz Street Philadelphia PA 19121 Food Pantry/Cupboard Montgomery Townhouse 2002 W. Berks St Philadelphia PA 19121 Food Pantry/Cupboard New Salem Baptist Church 1721-23 N. Croskey St Philadelphia PA 19121 Food Pantry/Cupboard PA 19121 Food Pantry/Cupboard PA 19121 Food Pantry/Cupboard	Madeira Family Center	2123 N. Gratz St.	Philadelphia F	PA 19121	Food Pantry/Cupboard
Montgomery Townhouse 2002 W. Berks St Philadelphia PA 19121 Food Pantry/Cupboard New Salem Baptist Church 1721-23 N. Croskey St Philadelphia PA 19121 Food Pantry/Cupboard PA Senior Citizens Community 2124 Cecil B. Moore Ave Philadelphia PA 19121 Food Pantry/Cupboard PA Special Needs 1632 N. 29th St Philadelphia PA 19121 Food Pantry/Cupboard PA Susquehanna 1815 Susquehanna Ave Philadelphia PA 19121 Food Pantry/Cupboard PA Deliverance Revival Temple 2000 N. 18th Street Philadelphia PA 19121 Food Pantry/Cupboard PA Golden Star Baptist Church 1635 27th Street Philadelphia PA 19121 Food Pantry/Cupboard PA Wayland Temple B.C. 2500 Cecil B. Moore Ave. Philadelphia PA 19121 Food Pantry/Cupboard PA 19121 Food Pantry/Cupboard PA PA PA 19121 Food Pantry/Cupboard PA	Mt. Olive Holy Temple	1469 N. Broad Street	Philadelphia F	PA 19121	Food Pantry/Cupboard
New Salem Baptist Church 1721-23 N. Croskey St Philadelphia PA 19121 Food Pantry/Cupboard Senior Citizens Community 2124 Cecil B. Moore Ave Philadelphia PA 19121 Food Pantry/Cupboard Special Needs 1632 N. 29th St Philadelphia PA 19121 Food Pantry/Cupboard Susquehanna 1815 Susquehanna Ave Philadelphia PA 19121 Food Pantry/Cupboard Deliverance Revival Temple 2000 N. 18th Street Philadelphia PA 19121 Food Pantry/Cupboard Golden Star Baptist Church 1635 27th Street Philadelphia PA 19121 Food Pantry/Cupboard Wayland Temple B.C. 2500 Cecil B. Moore Ave. Philadelphia PA 19121 Food Pantry/Cupboard New Mt. Zion Pentacostal COGIC 1501 N. 20th Street Philadelphia PA 19121 Food Pantry/Cupboard	Family Resource Center	2114 N. Gratz Street	Philadelphia F	PA 19121	Food Pantry/Cupboard
Senior Citizens Community 2124 Cecil B. Moore Ave Philadelphia PA 19121 Food Pantry/Cupboard Special Needs 1632 N. 29th St Philadelphia PA 19121 Food Pantry/Cupboard Susquehanna 1815 Susquehanna Ave Philadelphia PA 19121 Food Pantry/Cupboard Deliverance Revival Temple 2000 N. 18th Street Philadelphia PA 19121 Food Pantry/Cupboard Golden Star Baptist Church 1635 27th Street Philadelphia PA 19121 Food Pantry/Cupboard Wayland Temple B.C. Philadelphia PA 19121 Food Pantry/Cupboard PA New Mt. Zion Pentacostal COGIC	Montgomery Townhouse	2002 W. Berks St	Philadelphia F	PA 19121	Food Pantry/Cupboard
Special Needs 1632 N. 29th St Philadelphia PA 19121 Food Pantry/Cupboard Susquehanna 1815 Susquehanna Ave Philadelphia PA 19121 Food Pantry/Cupboard Deliverance Revival Temple 2000 N. 18th Street Philadelphia PA 19121 Food Pantry/Cupboard Golden Star Baptist Church 1635 27th Street Philadelphia PA 19121 Food Pantry/Cupboard Wayland Temple B.C. 2500 Cecil B. Moore Ave. Philadelphia PA 19121 Food Pantry/Cupboard New Mt. Zion Pentacostal COGIC 1501 N. 20th Street Philadelphia PA 19121 Food Pantry/Cupboard	New Salem Baptist Church	1721-23 N. Croskey St	Philadelphia F	PA 19121	Food Pantry/Cupboard
Susquehanna 1815 Susquehanna Ave Philadelphia PA 19121 Food Pantry/Cupboard Deliverance Revival Temple 2000 N. 18th Street Philadelphia PA 19121 Food Pantry/Cupboard Golden Star Baptist Church 1635 27th Street Philadelphia PA 19121 Food Pantry/Cupboard Wayland Temple B.C. 2500 Cecil B. Moore Ave. Philadelphia PA 19121 Food Pantry/Cupboard New Mt. Zion Pentacostal COGIC 1501 N. 20th Street Philadelphia PA 19121 Food Pantry/Cupboard	Senior Citizens Community	2124 Cecil B. Moore Ave	Philadelphia F	PA 19121	Food Pantry/Cupboard
Deliverance Revival Temple 2000 N. 18th Street Philadelphia PA 19121 Food Pantry/Cupboard Golden Star Baptist Church 1635 27th Street Philadelphia PA 19121 Food Pantry/Cupboard Wayland Temple B.C. 2500 Cecil B. Moore Ave. Philadelphia PA 19121 Food Pantry/Cupboard New Mt. Zion Pentacostal COGIC 1501 N. 20th Street Philadelphia PA 19121 Food Pantry/Cupboard	Special Needs	1632 N. 29th St	Philadelphia F	PA 19121	Food Pantry/Cupboard
Golden Star Baptist Church 1635 27th Street Philadelphia PA 19121 Food Pantry/Cupboard Wayland Temple B.C. 2500 Cecil B. Moore Ave. Philadelphia PA 19121 Food Pantry/Cupboard New Mt. Zion Pentacostal COGIC 1501 N. 20th Street Philadelphia PA 19121 Food Pantry/Cupboard	Susquehanna	1815 Susquehanna Ave	Philadelphia F	PA 19121	Food Pantry/Cupboard
Wayland Temple B.C. 2500 Cecil B. Moore Ave. Philadelphia PA 19121 Food Pantry/Cupboard New Mt. Zion Pentacostal COGIC 1501 N. 20th Street Philadelphia PA 19121 Food Pantry/Cupboard	Deliverance Revival Temple	2000 N. 18th Street	Philadelphia F	PA 19121	Food Pantry/Cupboard
New Mt. Zion Pentacostal COGIC 1501 N. 20th Street Philadelphia PA 19121 Food Pantry/Cupboard	Golden Star Baptist Church	1635 27th Street	Philadelphia F	PA 19121	Food Pantry/Cupboard
	Wayland Temple B.C.	2500 Cecil B. Moore Ave.	Philadelphia F	PA 19121	Food Pantry/Cupboard
New Greater Straightway 1705 N. 7th St Philadelphia PA 19122 Food Pantry/Cupboard	New Mt. Zion Pentacostal COGIC	1501 N. 20th Street	Philadelphia F	PA 19121	Food Pantry/Cupboard
	New Greater Straightway	1705 N. 7th St	Philadelphia F	PA 19122	Food Pantry/Cupboard



A.P.M. Assoc. Inc.	2147 N. 6th St	Philadelphia	PA	19122	Food Pantry/Cupboard
Berean Presbyterian Church	2101 N. Broad St.	Philadelphia	PA	19122	Food Pantry/Cupboard
Yorktown Community	1300 W. Jefferson St	Philadelphia	PA	19122	Food Pantry/Cupboard
Harris Plaza	1240 N. 10th St	Philadelphia	PA	19122	Food Pantry/Cupboard
Mt Olive Holy Temple	1469 N. Broad St	Philadelphia	PA	19122	Food Pantry/Cupboard
Norris Homes Tenant Council	1915 N. 11th St	Philadelphia	PA	19122	Food Pantry/Cupboard
Penrose Recreation Center	1101 W. Susquehanna St.	Philadelphia	PA	19122	Food Pantry/Cupboard
St. Boniface Church	174 W. Diamond St.	Philadelphia	PA	19122	Food Pantry/Cupboard
St. Malachy Church	1429 N. 11th Street	Philadelphia	PA	19122	Food Pantry/Cupboard
Lewis Temple Pentecostal Church	509 W. Diamond St	Philadelphia	PA	19122	Food Pantry/Cupboard
Ludlow Community	1437 N. 7th St.	Philadelphia	PA	19122	Food Pantry/Cupboard
West Poplar	637 N. 13th St	Philadelphia	PA	19123	Food Pantry/Cupboard
St. Paul's Baptist Church	10th & Wallace St	Philadelphia	PA	19123	Food Pantry/Cupboard
Friends Neighborhood Guild	735 Fairmount Ave	Philadelphia	PA	19123	Food Pantry/Cupboard
Salvation Army Temple	1340 Brown St	Philadelphia	PA	19123	Food Pantry/Cupboard
Bebashi Inc.	1217 Spring Garden St	Philadelphia	PA	19123	Food Pantry/Cupboard
Women's Community Revitalization	411 Fairmount St	Philadelphia	PA	19123	Food Pantry/Cupboard
Old First Reformed Church	515 N. 4th Street	Philadelphia	PA	19123	Food Pantry/Cupboard
Faith Assembly of God	1926 Margaret Street	Philadelphia	PA	19124	Food Pantry/Cupboard
The Salvation Army	4344 Frankford Ave.	Philadelphia	PA	19124	Food Pantry/Cupboard
Triumph Baptist Church	1538 E. Wingohocking St	Philadelphia	PA	19124	Food Pantry/Cupboard
Second Baptist of Frankford	1801 Meadow St	Philadelphia	PA	19124	Food Pantry/Cupboard
Keep The Faith Ministry	1901 Harrison Street	Philadelphia	PA	19124	Food Pantry/Cupboard
Lutheran Settlement House	1340 Frankford Avenue	Philadelphia	PA	19125	Food Pantry/Cupboard
Inner City Mission	2433 Kensington Ave	Philadelphia	PA	19125	Food Pantry/Cupboard
St. Michael's Food Bank	Trenton and Cumberland Streets	Philadelphia	PA	19125	Food Pantry/Cupboard
Brotherhood Mission	401 E. Girard Ave	Philadelphia	PA	19125	Food Pantry/Cupboard
Visitation BVM Church	2625 B Street	Philadelphia	PA	19125	Food Pantry/Cupboard
Union Tabernacle Presbyterian	2036 E. Cumberland St	Philadelphia	PA	19125	Food Pantry/Cupboard
Holy Temple of God	6709 Ogontz Ave	Philadelphia	PA	19126	Food Pantry/Cupboard
Feltonville Presbyterian Church	212 East Wyoming Avenue	Philadelphia	PA	19126	Food Pantry/Cupboard
New Galilee Baptist Church	6216 N. 7th Street	Philadelphia	PA	19126	Food Pantry/Cupboard
St. Mark's Lutheran Church	1420 Chelten Avenue	Philadelphia	PA	19126	Food Pantry/Cupboard
Asian American Cultural	2nd St. & 65th Ave.	Philadelphia	PA	19126	Food Pantry/Cupboard
North Light Community Center	175 Green Lane	Philadelphia	PA	19127	Food Pantry/Cupboard
Drug Task Force Ministry	3252 N. Etting Avenue	Philadelphia	PA	19129	Food Pantry/Cupboard
St. Francis Xavier	2321 Green St.	Philadelphia	PA	19130	Food Pantry/Cupboard



Trinity Baptist Church	2720 Poplar St.	Philadelphia PA	19130	Food Pantry/Cupboard
United Methodist	804 N. Broad St.	Philadelphia PA	19130	Food Pantry/Cupboard
Temple of Divine Love Church	1518-20 W. Girard Ave	Philadelphia PA	19130	Food Pantry/Cupboard
Enon Baptist Church	19th and Green Streets	Philadelphia PA	19130	Food Pantry/Cupboard
Baptist Women's Center Inc	1428 W. Poplar St	Philadelphia PA	19130	Food Pantry/Cupboard
Multi-Life Service	829 N. Capitol Street	Philadelphia PA	19130	Food Pantry/Cupboard
Carroll Park Community Council	5218 Master St	Philadelphia PA	19131	Food Pantry/Cupboard
Pinn Memorial Baptist Church	2251 N. 54th St.	Philadelphia PA	19131	Food Pantry/Cupboard
Freedom Develop. Corp.	4500 Westminster Ave.	Philadelphia PA	19131	Food Pantry/Cupboard
Parkside Association	5180 Viola St	Philadelphia PA	19131	Food Pantry/Cupboard
Resurrection Baptist Church	1610 N. 54th St	Philadelphia PA	19131	Food Pantry/Cupboard
Wynnefield Presbyterian Church	2247 N. 54th St.	Philadelphia PA	19131	Food Pantry/Cupboard
Camphor Memorial U.M. Church	5620 Wyalusing Ave	Philadelphia PA	19131	Food Pantry/Cupboard
Simpson Fletcher Conestoga	5353 W. Master St	Philadelphia PA	19131	Food Pantry/Cupboard
RHD Family House Now	1020 N. 46th Street	Philadelphia PA	19131	Food Pantry/Cupboard
Laceys Day Care	1665 N. Wilton Street	Philadelphia PA	19131	Food Pantry/Cupboard
North Penn Civic Assoc	29th & Chalmers Ave	Philadelphia PA	19132	Food Pantry/Cupboard
One Day at a Time	2310 N. Broad St	Philadelphia PA	19132	Food Pantry/Cupboard
James Spring Baptist Memorial Church	1845 W. Huntingdon Street	Philadelphia PA	19132	Food Pantry/Cupboard
South Lehigh Action Council	2213 W. Sergeant St	Philadelphia PA	19132	Food Pantry/Cupboard
North Penn Baptist Church	2413 N. 27th St	Philadelphia PA	19132	Food Pantry/Cupboard
Morning Star COGIC	2326 N. 31st St.	Philadelphia PA	19132	Food Pantry/Cupboard
Jubilee Commandment Keepers	2440 N.15th St.	Philadelphia PA	19132	Food Pantry/Cupboard
Gather's The People House	3061 N. 15th Street	Philadelphia PA	19132	Food Pantry/Cupboard
Fellowship Revival Church	2408 W. Lehigh Ave	Philadelphia PA	19132	Food Pantry/Cupboard
Faithful Temple Church	3416 W. Allegheny Ave	Philadelphia PA	19132	Food Pantry/Cupboard
Geiger Memorial Brethren Church	2543 W. Lehigh Ave.	Philadelphia PA	19132	Food Pantry/Cupboard
Saint Martin de Porres	2340 W. Lehigh Ave.	Philadelphia PA	19132	Food Pantry/Cupboard
Cathedral Baptist Church	1700 West Camber Street	Philadelphia PA	19132	Food Pantry/Cupboard
Colorado Community Program	2247 N. 20th St	Philadelphia PA	19132	Food Pantry/Cupboard
Minute by Minute	2562 N. 18th Street	Philadelphia PA	19132	Food Pantry/Cupboard
Little Gospel Temple Cupboard	2540 N. 25th Street	Philadelphia PA	19132	Food Pantry/Cupboard
New Pond Baptist Church	3224 W. York Street	Philadelphia PA	19132	Food Pantry/Cupboard
CASMI	2602 N. Corlies St.	Philadelphia PA	19132	Food Pantry/Cupboard
City Temple Baptist Church	2512 N. Broad St	Philadelphia PA	19132	Food Pantry/Cupboard
Operation Second Chance Rescue	507 York St	Philadelphia PA	19133	Food Pantry/Cupboard
Davis Temple Bapt. Church	2261 Franklin St	Philadelphia PA	19133	Food Pantry/Cupboard



Neighborhood Action Bureau	2565 Germantown Ave	Philadelphia	PA 19133	Food Pantry/Cupboard
Prim Iglesia Hispanic Alliance	810 W. Somerset Street	Philadelphia	PA 19133	Food Pantry/Cupboard
Salvation Army	3150 N. Mascher St	Philadelphia	PA 19133	Food Pantry/Cupboard
Southern Home Services	3149 Germantown Ave.	Philadelphia	PA 19133	Food Pantry/Cupboard
People United Together	1007 W. Lehigh Ave	Philadelphia	PA 19133	Food Pantry/Cupboard
Holy Cross Church/MLK Center	813 W. Lehigh Ave.	Philadelphia	PA 19133	Food Pantry/Cupboard
Germantown Salvation Army	2601 N. 11th St.	Philadelphia	PA 19133	Food Pantry/Cupboard
Hope Prison Ministry	508 W. Cumberland St.	Philadelphia	PA 19133	Food Pantry/Cupboard
Fairhill Tenant Council	2411 North 11th Street	Philadelphia	PA 19133	Food Pantry/Cupboard
The Lighthouse	152 W. Lehigh Ave.	Philadelphia	PA 19133	Food Pantry/Cupboard
Crossroads Community Center	2918 N. 6th St.	Philadelphia	PA 19133	Food Pantry/Cupboard
St. Mark Outreach Baptist Church	924 West Cambria Street	Philadelphia	PA 19133	Food Pantry/Cupboard
Congreso de Latinos	216 W. Somerset St.	Philadelphia	PA 19133	Food Pantry/Cupboard
Father House Of Prayer Mission	3040 Germantown Ave	Philadelphia	PA 19133	Food Pantry/Cupboard
Kensington Neighborhood House	Frankford Avenue	Philadelphia	PA 19134	Food Pantry/Cupboard
St. Joan of Arc Church	2025 E. Atlantic St.	Philadelphia	PA 19134	Food Pantry/Cupboard
The Salvation Army Pioneer Corps	1920 E. Allegheny Ave	Philadelphia	PA 19134	Food Pantry/Cupboard
Kensington Assembly of God	Frankford Avenue	Philadelphia	PA 19134	Food Pantry/Cupboard
Divine Breath Baptist Church	428 E. Erie Ave	Philadelphia	PA 19134	Food Pantry/Cupboard
Free Church of St. John	3089 Emerald St.	Philadelphia	PA 19134	Food Pantry/Cupboard
St Jerome Church	Holme Ave & Stamford St	Philadelphia	PA 19136	Food Pantry/Cupboard
St. Peter's Evangelical Lutheran Church	74th Avenue & Briar Road	Philadelphia	PA 19138	Food Pantry/Cupboard
Christian Church of Divine Truth	6065 E. Wister Street	Philadelphia	PA 19138	Food Pantry/Cupboard
Corinthian Baptist Church	6113 N. 21st St.	Philadelphia	PA 19138	Food Pantry/Cupboard
New Covenant Presbyterian Church	6329 Limekiln Pike	Philadelphia	PA 19138	Food Pantry/Cupboard
St. Luke's Food Cupboard	5421 Germantown Avenue	Philadelphia	PA 19138	Food Pantry/Cupboard
Pathway Evangelical Church	5604 Chew Ave.	Philadelphia	PA 19138	Food Pantry/Cupboard
Grace Community Baptist Church	6628 Limekiln Pike	Philadelphia	PA 19138	Food Pantry/Cupboard
St. Benedict	1940 E. Chelten Ave.	Philadelphia	PA 19138	Food Pantry/Cupboard
Harambe Baptist Church	5648 Chew Ave.	Philadelphia	PA 19138	Food Pantry/Cupboard
Community Blessing Center	26 S. 57th Street	Philadelphia	PA 19139	Food Pantry/Cupboard
Mt. Olive	5501 Locust Street	Philadelphia	PA 19139	Food Pantry/Cupboard
Emmanuel A.M.E. Church	5917 Chestnut Street	Philadelphia	PA 19139	Food Pantry/Cupboard
Zion Hill Baptist Church	5301 Spruce St	Philadelphia	PA 19139	Food Pantry/Cupboard
Holy Temple Community Center	363 N. 60th St	Philadelphia	PA 19139	Food Pantry/Cupboard
Church of the Holy Apostles	260 S. 51st St.	Philadelphia	PA 19139	Food Pantry/Cupboard
Holy Temple of Lord	5116 Market Street	Philadelphia	PA 19139	Food Pantry/Cupboard



The Salvation Army 5501 Market St. Philadelphia PA 19139 Food Pantry/Cupboard Tabernacle Lutheran Church 5843 Spruce St Philadelphia PA 19139 Food Pantry/Cupboard S45 Revee Memorial Presbyterian Church 50th & Aspen St. Philadelphia PA 19139 Food Pantry/Cupboard Our Lady of the Rosary Church 345 N. 63rd Street Philadelphia PA 19139 Food Pantry/Cupboard Mt. Carmel Baptist Church 401 N. 52nd St. Philadelphia PA 19139 Food Pantry/Cupboard Mt. Carmel Baptist Church 5732 Race St. Philadelphia PA 19139 Food Pantry/Cupboard Holy Temple Church Community Center 363 N. 60th Street Philadelphia PA 19139 Food Pantry/Cupboard Holy Temple Church Community Center 363 N. 60th Street Philadelphia PA 19139 Food Pantry/Cupboard Holy Temple Church Community Center 3439 N. 17th Street Philadelphia PA 19140 Food Pantry/Cupboard H.E.R.O. Community Center 3439 N. 17th Street Philadelphia PA 19140 Food Pantry/Cupboard H.E.R.O. Community Center 3439 N. 17th Street Philadelphia PA 19140 Food Pantry/Cupboard Street Philadelphia PA 19140 Food Pantry/Cupboard PA 19140 Food Pantry/Cupboard Morldwide Evangelistic Church 3919 N. 5th Street Philadelphia PA 19140 Food Pantry/Cupboard Worldwide Evangelistic Church 3919 N. 5th Street Philadelphia PA 19140 Food Pantry/Cupboard Worldwide Evangelistic Church 3919 N. 5th Street Philadelphia PA 19140 Food Pantry/Cupboard Worldwide Evangelistic Church 3919 N. 5th Street Philadelphia PA 19140 Food Pantry/Cupboard Rollways, Inc 1800 W. Ontario St Philadelphia PA 19140 Food Pantry/Cupboard PA 19140 Food Pan	West Park Plaza	4600 Fairmount Ave	Philadelphia PA	19139	Food Pantry/Cupboard
Reeve Memorial Presbyterian Church Soth & Aspen St. Philadelphia PA 19139 Food Pantry/Cupboard Our Lady of the Rosary Church 345 N. 63rd Street Philadelphia PA 19139 Food Pantry/Cupboard Proper Door Mission True Light Church 401 N. 52nd St. Philadelphia PA 19139 Food Pantry/Cupboard Mt. Carmel Baptist Church 5732 Race St. Philadelphia PA 19139 Food Pantry/Cupboard Mt. Carmel Baptist Church 1539 W. Courtland Street Philadelphia PA 19139 Food Pantry/Cupboard Holy Temple Church Community Center 363 N. 60th Street Philadelphia PA 19139 Food Pantry/Cupboard HE.R.O. Community Center 3439 N. 17th Street Philadelphia PA 19140 Food Pantry/Cupboard HE.R.O. Community Center 3439 N. 17th Street Philadelphia PA 19140 Food Pantry/Cupboard HE.R.O. Community Center 3439 N. 17th Street Philadelphia PA 19140 Food Pantry/Cupboard Nictown CDC/NAC 4414 Germantown Avenue Philadelphia PA 19140 Food Pantry/Cupboard Worldwide Evangelistic Church 3919 N. 5th Street Philadelphia PA 19140 Food Pantry/Cupboard Worldwide Evangelistic Church 3919 N. 5th Street Philadelphia PA 19140 Food Pantry/Cupboard Worldwide Evangelistic Church 3919 N. 5th Street Philadelphia PA 19140 Food Pantry/Cupboard Worldwide Evangelistic Church 3919 N. Tinga Street Philadelphia PA 19140 Food Pantry/Cupboard Worldwide Evangelistic Church 3910 N. Roses St. Philadelphia PA 19140 Food Pantry/Cupboard Bridgeway, Inc 1800 W. Ontario St Philadelphia PA 19140 Food Pantry/Cupboard Pool Rose St. Philadelphia PA 19140 Food Pantry/Cupboard Pool Pantry/Cupboard Pool Pool Pool Pantry/Cupboard Pool Pool Pantry/Cupboard	The Salvation Army	5501 Market St.	Philadelphia PA	19139	Food Pantry/Cupboard
Our Lady of the Rosary Church Open Door Mission True Light Church 401 N. 52nd St. Philadelphia PA 19139 Food Pantry/Cupboard Mt. Carmel Baptist Church 5732 Race St. Philadelphia PA 19139 Food Pantry/Cupboard Holy Temple Church Community Center 363 N. 60th Street Philadelphia PA 19139 Food Pantry/Cupboard Holy Temple Church Community Center 363 N. 60th Street Philadelphia PA 19139 Food Pantry/Cupboard Holy Temple Church Community Center 363 N. 60th Street Philadelphia PA 19140 Food Pantry/Cupboard The Word in Action 1539 W. Courtland Street Philadelphia PA 19140 Food Pantry/Cupboard Taylor Memorial Baptist Church Shepherds Kitchen Philadelphia PA 19140 Food Pantry/Cupboard Taylor Memorial Baptist Church Shepherds Kitchen Philadelphia PA 19140 Food Pantry/Cupboard Morldwide Evangelistic Church 3919 N. 5th Street Philadelphia PA 19140 Food Pantry/Cupboard Zion Community Center 3600 N. Broad Street Philadelphia PA 19140 Food Pantry/Cupboard Dur Lady of Hope 1907 W. Tioga Street Philadelphia PA 19140 Food Pantry/Cupboard Casa del Carmen 4400 N. Reese St. Philadelphia PA 19140 Food Pantry/Cupboard Christ Church & St. Ambrose PO Box 38109 Philadelphia PA 19140 Food Pantry/Cupboard First Redemption Church 4541 N. Broad St Philadelphia PA 19140 Food Pantry/Cupboard First Redemption Church 4400 N. Broad St Philadelphia PA 19140 Food Pantry/Cupboard First Redemption Church 4541 N. Broad St Philadelphia PA 19140 Food Pantry/Cupboard First Redemption Church 4541 N. Broad St Philadelphia PA 19140 Food Pantry/Cupboard First Redemption Church 4541 N. Broad St Philadelphia PA 19140 Food Pantry/Cupboard First Redemption Church 4540 N. Broad St Philadelphia PA 19140 Food Pantry/Cupboard First Redemption Church 4540 N. Broad St Philadelphia PA 19140 Food Pantry/Cupboard First Redemption Church 4540 N. Broad St Philadelphia PA 19140 Food Pantry/Cupboard First Redemption Church 4540 N. Broad St Philadelphia PA 19140 Food Pantry/Cupboard First Redemption Church 4540 N. Broad St Philadelphia PA 19140 Food Pantry/Cupboard First Redempt	Tabernacle Lutheran Church	5843 Spruce St	Philadelphia PA	19139	Food Pantry/Cupboard
Open Door Mission True Light Church 401 N. 52nd St. Philadelphia PA 19139 Food Pantry/Cupboard Mt. Carmel Baptist Church 5732 Race St. Philadelphia PA 19139 Food Pantry/Cupboard Holy Temple Church Community Center 363 N. 60th Street Philadelphia PA 19139 Food Pantry/Cupboard The Word In Action 1539 W. Courtland Street Philadelphia PA 19140 Food Pantry/Cupboard H.E.R.O. Community Center 3439 N. 17th Street Philadelphia PA 19140 Food Pantry/Cupboard Taylor Memorial Baptist Church Shepherds Kitchen Philadelphia PA 19140 Food Pantry/Cupboard Worldwide Evangelistic Church 3919 N. 5th Street Philadelphia PA 19140 Food Pantry/Cupboard Zion Community Center 3600 N. Broad Street Philadelphia PA 19140 Food Pantry/Cupboard Zion Community Center 3600 N. Broad Street Philadelphia PA 19140 Food Pantry/Cupboard Bridgeway, Inc 1800 W. Ontario St Philadelphia PA 19140 <td>Reeve Memorial Presbyterian Church</td> <td>50th & Aspen St.</td> <td>Philadelphia PA</td> <td>19139</td> <td>Food Pantry/Cupboard</td>	Reeve Memorial Presbyterian Church	50th & Aspen St.	Philadelphia PA	19139	Food Pantry/Cupboard
Mt. Carmel Baptist Church 5732 Race St. Philadelphia PA 19139 Food Pantry/Cupboard Holy Temple Church Community Center 363 N. 60th Street Philadelphia PA 19140 Food Pantry/Cupboard H.E.R.O. Community Center 3439 N. 17th Street Philadelphia PA 19140 Food Pantry/Cupboard H.E.R.O. Community Center 3439 N. 17th Street Philadelphia PA 19140 Food Pantry/Cupboard PA 19140 Pood Pantry/Cupboard Pood Pantry/Cupboard Pa 19140 Pood Pantry/Cupboard Pood Pantry/Cup	Our Lady of the Rosary Church	345 N. 63rd Street	Philadelphia PA	19139	Food Pantry/Cupboard
Holy Temple Church Community Center 363 N. 60th Street Philadelphia PA 19139 Food Pantry/Cupboard The Word In Action 1539 W. Courtland Street Philadelphia PA 19140 Food Pantry/Cupboard Taylor Memorial Baptist Church Shepherds Kitchen Philadelphia PA 19140 Food Pantry/Cupboard Taylor Memorial Baptist Church Shepherds Kitchen Philadelphia PA 19140 Food Pantry/Cupboard Taylor Memorial Baptist Church 3919 N. 5th Street Philadelphia PA 19140 Food Pantry/Cupboard Worldwide Evangelistic Church 3919 N. 5th Street Philadelphia PA 19140 Food Pantry/Cupboard Worldwide Evangelistic Church 3919 N. 5th Street Philadelphia PA 19140 Food Pantry/Cupboard Worldwide Evangelistic Church 3919 N. 5th Street Philadelphia PA 19140 Food Pantry/Cupboard Our Lady of Hope 1907 W. Tioga Street Philadelphia PA 19140 Food Pantry/Cupboard Bridgeway, Inc 1800 W. Ontario St Philadelphia PA 19140 Food Pantry/Cupboard Christ Church & St. Ambrose PO Box 38109 Philadelphia PA 19140 Food Pantry/Cupboard Christ Church & St. Ambrose PO Box 38109 Philadelphia PA 19140 Food Pantry/Cupboard First Redemption Church 4541 N. Broad St Philadelphia PA 19140 Food Pantry/Cupboard First Redemption Church 4540 N. Broad St Philadelphia PA 19140 Food Pantry/Cupboard Hunting Park CDC 3961 N. 9th St. Philadelphia PA 19140 Food Pantry/Cupboard Hunting Park CDC 3961 N. 9th St. Philadelphia PA 19140 Food Pantry/Cupboard Hunting Park CDC 3961 N. 9th St. Philadelphia PA 19140 Food Pantry/Cupboard Hunting Park 1044 CRising Sun Ave Philadelphia PA 19140 Food Pantry/Cupboard Hunting Park 1044 CRising Sun Ave Philadelphia PA 19140 Food Pantry/Cupboard Hunting Park 1044 CRising Sun Ave Philadelphia PA 19140 Food Pantry/Cupboard Food Pantry/Cupboa	Open Door Mission True Light Church	401 N. 52nd St.	Philadelphia PA	19139	Food Pantry/Cupboard
The Word In Action 1539 W. Courtland Street Philadelphia PA 19140 Food Pantry/Cupboard H.E.R.O. Community Center 3439 N. 17th Street Philadelphia PA 19140 Food Pantry/Cupboard Taylor Memorial Baptist Church Shepherds Kitchen Philadelphia PA 19140 Food Pantry/Cupboard Nicetown COC/NAC 4414 Germantown Avenue Philadelphia PA 19140 Food Pantry/Cupboard Worldwide Evangelistic Church 3919 N. 5th Street Philadelphia PA 19140 Food Pantry/Cupboard Worldwide Evangelistic Church 3919 N. 5th Street Philadelphia PA 19140 Food Pantry/Cupboard Worldwide Evangelistic Church 3919 N. 5th Street Philadelphia PA 19140 Food Pantry/Cupboard Our Lady of Hope 1907 W. Tioga Street Philadelphia PA 19140 Food Pantry/Cupboard Particle Particle Philadelphia PA 19140 Food Pantry/Cupboard Particle Particle Philadelphia PA 19140 Food Pantry/Cupboard Particle Particle Particle Philadelphia PA 19140 Food Pantry/Cupboard Particle Particle Particle Philadelphia PA 19140 Food Pantry/Cupboard Particle Part	Mt. Carmel Baptist Church	5732 Race St.	Philadelphia PA	19139	Food Pantry/Cupboard
H.E.R.O. Community Center 3439 N. 17th Street Philadelphia PA 19140 Food Pantry/Cupboard Taylor Memorial Baptist Church Shepherds Kitchen Philadelphia PA 19140 Food Pantry/Cupboard Nicetown CDC/NAC 4414 Germantown Avenue Philadelphia PA 19140 Food Pantry/Cupboard Worldwide Evangelistic Church 3919 N. 5th Street Philadelphia PA 19140 Food Pantry/Cupboard Zion Community Center 3600 N. Broad Street Philadelphia PA 19140 Food Pantry/Cupboard Zion Community Center 3600 N. Broad Street Philadelphia PA 19140 Food Pantry/Cupboard Zion Community Center 3600 N. Broad Street Philadelphia PA 19140 Food Pantry/Cupboard Zion Community Center 3600 N. Broad Street Philadelphia PA 19140 Food Pantry/Cupboard Pridgeway, Inc 1800 W. Ontario St Philadelphia PA 19140 Food Pantry/Cupboard Casa del Carmen 4400 N. Reese St. Philadelphia PA 19140 Food Pantry/Cupboard Christ Church & St. Ambrose PO Box 38109 Philadelphia PA 19140 Food Pantry/Cupboard Fellowship Tabernacle Church 4541 N. Broad St Philadelphia PA 19140 Food Pantry/Cupboard First Redemption Church 4540 N. Broad St Philadelphia PA 19140 Food Pantry/Cupboard Harold O. Davis Baptist Church 4550 N. 10th Street Philadelphia PA 19140 Food Pantry/Cupboard Hunting Park CDC 3961 N. 9th St. Philadelphia PA 19140 Food Pantry/Cupboard Hunting Park CDC 3961 N. 9th St. Philadelphia PA 19140 Food Pantry/Cupboard Iglesia Pente, Rosa de Saron 3718 N. Randolph St. Philadelphia PA 19140 Food Pantry/Cupboard Umerorial Tabernacle Baptist Church 2249 W. Hunting Park Ave Philadelphia PA 19140 Food Pantry/Cupboard Umerorial Tabernacle Baptist Church 1249 W. Hunting Park Ave Philadelphia PA 19140 Food Pantry/Cupboard People In Progress 1717 W. Hunting Park Ave Philadelphia PA 19140 Food Pantry/Cupboard Umerorial Tabernacle Baptist Church 145 W. Tioga St. Philadelphia PA 19140 Food Pantry/Cupboard Food Pantry/Cupboard People In Progress 1717 W. Hunting Park Ave Philadelphia PA 19140 Food Pantry/Cupboard People In Progress 1717 W. Hunting Park Ave Philadelphia PA 19140 Food Pantry/Cupboard People I	Holy Temple Church Community Center	363 N. 60th Street	Philadelphia PA	19139	Food Pantry/Cupboard
Taylor Memorial Baptist Church Nicetown CDC/MAC 4414 Germantown Avenue Philadelphia PA 19140 Food Pantry/Cupboard Worldwide Evangelistic Church 3919 N. 5th Street Philadelphia PA 19140 Food Pantry/Cupboard Worldwide Evangelistic Church 3919 N. 5th Street Philadelphia PA 19140 Food Pantry/Cupboard Philadelphia PA 19140 Pood Pantry/Cupboard Philadelphia PA 19141 Pood Pantry/Cupboard Philadelphia PA 19141 Pood P	The Word In Action	1539 W. Courtland Street	Philadelphia PA	19140	Food Pantry/Cupboard
Nicetown CDC/NAC 4414 Germantown Avenue Philadelphia PA 19140 Food Pantry/Cupboard Worldwide Evangelistic Church 3919 N. 5th Street Philadelphia PA 19140 Food Pantry/Cupboard Zion Community Center 3600 N. Broad Street Philadelphia PA 19140 Food Pantry/Cupboard PA 19140 PA 19140 Food Pantry/Cupboard PA 19140 PA	H.E.R.O. Community Center	3439 N. 17th Street	Philadelphia PA	19140	Food Pantry/Cupboard
Worldwide Evangelistic Church 3919 N. 5th Street Philadelphia PA 19140 Food Pantry/Cupboard Jon Community Center 3600 N. Broad Street Philadelphia PA 19140 Food Pantry/Cupboard Our Lady of Hope 1907 W. Tioga Street Philadelphia PA 19140 Food Pantry/Cupboard PA 19140 Pood Pantry/Cupboard Party Pood Pantry/Cupboard Party Pood Pantry/Cupboard Party Pood Pantry/Cupboard	Taylor Memorial Baptist Church	Shepherds Kitchen	Philadelphia PA	19140	Food Pantry/Cupboard
Zion Community Center 3600 N. Broad Street Philadelphia PA 19140 Food Pantry/Cupboard Our Lady of Hope 1907 W. Tioga Street Philadelphia PA 19140 Food Pantry/Cupboard Bridgeway, Inc 1800 W. Ontario St Philadelphia PA 19140 Food Pantry/Cupboard Casa del Carmen 4400 N. Reese St. Philadelphia PA 19140 Food Pantry/Cupboard Charles St. Ambrose PO Box 38109 Philadelphia PA 19140 Food Pantry/Cupboard Philadelphia PA 19140 Pood Pantry/Cupboard Philadelphia PA 19141 Pood Pantry/Cupboard Philadelphia PA	Nicetown CDC/NAC	4414 Germantown Avenue	Philadelphia PA	19140	Food Pantry/Cupboard
Our Lady of Hope 1907 W. Tioga Street Philadelphia PA 19140 Food Pantry/Cupboard Bridgeway, Inc 1800 W. Ontario St Philadelphia PA 19140 Food Pantry/Cupboard A400 N. Reses St. Philadelphia PA 19140 Food Pantry/Cupboard Pallowship Tabernacle Church St. Ambrose PO Box 38109 Philadelphia PA 19140 Food Pantry/Cupboard Pellowship Tabernacle Church 4541 N. Broad St Philadelphia PA 19140 Food Pantry/Cupboard Pellowship Tabernacle Church 4500 N. 10th Street Philadelphia PA 19140 Food Pantry/Cupboard Party Rod N. Broad St Philadelphia PA 19140 Food Pantry/Cupboard Party Rod N. 10th Street Philadelphia PA 19140 Food Pantry/Cupboard Party Rod N. 10th Street Philadelphia PA 19140 Food Pantry/Cupboard Party Rod Pantry/Cupboard Party Pantry Rod Pantry/Cupboard Pantry/Cupboard Party Pantry P	Worldwide Evangelistic Church	3919 N. 5th Street	Philadelphia PA	19140	Food Pantry/Cupboard
Bridgeway, Inc1800 W. Ontario StPhiladelphiaPA19140Food Pantry/CupboardCasa del Carmen4400 N. Reese St.PhiladelphiaPA19140Food Pantry/CupboardChrist Church & St. AmbrosePO Box 38109PhiladelphiaPA19140Food Pantry/CupboardFellowship Tabernacle Church4541 N. Broad StPhiladelphiaPA19140Food Pantry/CupboardFirst Redemption Church4400 N. Broad StPhiladelphiaPA19140Food Pantry/CupboardHarold O. Davis Baptist Church4500 N. 10th StreetPhiladelphiaPA19140Food Pantry/CupboardHunting Park CDC3961 N. 9th St.PhiladelphiaPA19140Food Pantry/CupboardIglesia Pente, Rosa de Saron3718 N. Randolph St.PhiladelphiaPA19140Food Pantry/CupboardMemorial Tabernacle Baptist Church2249 W. Hunting Park AvePhiladelphiaPA19140Food Pantry/CupboardOpportunity Towers1717 W. Hunting Park AvePhiladelphiaPA19140Food Pantry/CupboardPeople In Progress4131 N. Broad St.PhiladelphiaPA19140Food Pantry/CupboardSt. Hugh Catholic Church145 W. Tioga St.PhiladelphiaPA19140Food Pantry/CupboardSt. Hugh Catholic Church145 W. Tioga St.PhiladelphiaPA19140Food Pantry/CupboardSt. Hugh Catholic Church145 W. Tioga St.PhiladelphiaPA19141Food Pantry/CupboardSecond Macedonia Baptist	Zion Community Center	3600 N. Broad Street	Philadelphia PA	19140	Food Pantry/Cupboard
Casa del Carmen 4400 N. Reese St. Philadelphia PA 19140 Food Pantry/Cupboard Christ Church & St. Ambrose PO Box 38109 Philadelphia PA 19140 Food Pantry/Cupboard Fellowship Tabernacle Church 4541 N. Broad St Philadelphia PA 19140 Food Pantry/Cupboard First Redemption Church 4400 N. Broad St Philadelphia PA 19140 Food Pantry/Cupboard Party Redemption Church 4500 N. 10th Street Philadelphia PA 19140 Food Pantry/Cupboard Party RCDC 3961 N. 9th St. Philadelphia PA 19140 Food Pantry/Cupboard Philadelphia PA 19140 Food Pantry/Cupboard Philadelphia PA 19140 Food Pantry/Cupboard Party Philadelphia PA 19140 Food Pantry/Cupboard Party P	Our Lady of Hope	1907 W. Tioga Street	Philadelphia PA	19140	Food Pantry/Cupboard
Christ Church & St. Ambrose PO Box 38109 Philadelphia PA 19140 Food Pantry/Cupboard Fellowship Tabernacle Church 4541 N. Broad St Philadelphia PA 19140 Food Pantry/Cupboard First Redemption Church 4400 N. Broad St Philadelphia PA 19140 Food Pantry/Cupboard Pantry/Cupboard First Redemption Church 4400 N. Broad St Philadelphia PA 19140 Food Pantry/Cupboard Harold O. Davis Baptist Church 4500 N. 10th Street Philadelphia PA 19140 Food Pantry/Cupboard Hunting Park CDC 3961 N. 9th St. Philadelphia PA 19140 Food Pantry/Cupboard Iglesia Pente, Rosa de Saron 3718 N. Randolph St. Philadelphia PA 19140 Food Pantry/Cupboard Memorial Tabernacle Baptist Church 2249 W. Hunting Park Ave Philadelphia PA 19140 Food Pantry/Cupboard Poportunity Towers 1717 W. Hunting Park Ave Philadelphia PA 19140 Food Pantry/Cupboard Park People In Progress 4131 N. Broad St. Philadelphia PA 19140 Food Pantry/Cupboard St. Hugh Catholic Church 145 W. Tioga St. Philadelphia PA 19140 Food Pantry/Cupboard Pantry/Cupboard St. Hugh Catholic Church 3601 N. Broad St Philadelphia PA 19140 Food Pantry/Cupboard Pantr	Bridgeway, Inc	1800 W. Ontario St	Philadelphia PA	19140	Food Pantry/Cupboard
Fellowship Tabernacle Church 4541 N. Broad St Philadelphia PA 19140 Food Pantry/Cupboard First Redemption Church 4400 N. Broad St Philadelphia PA 19140 Food Pantry/Cupboard Parold O. Davis Baptist Church 4500 N. 10th Street Philadelphia PA 19140 Food Pantry/Cupboard Phunting Park CDC 3961 N. 9th St. Philadelphia PA 19140 Food Pantry/Cupboard Iglesia Pente, Rosa de Saron 3718 N. Randolph St. Philadelphia PA 19140 Food Pantry/Cupboard Phunting Park Ave Philadelphia PA 19140 Food Pantry/Cupboard Phunting Park Ave Philadelphia PA 19140 Food Pantry/Cupboard Phunting Park Ave Philadelphia PA 19140 Food Pantry/Cupboard Phunting Park Parole In Progress 1717 W. Hunting Park Ave Philadelphia PA 19140 Food Pantry/Cupboard People In Progress 4131 N. Broad St. Philadelphia PA 19140 Food Pantry/Cupboard Philadelphia PA 19141 Food Pantry/Cupboar	Casa del Carmen	4400 N. Reese St.	Philadelphia PA	19140	Food Pantry/Cupboard
First Redemption Church 4400 N. Broad St Philadelphia PA 19140 Food Pantry/Cupboard PACDC 3961 N. 9th St. Philadelphia PA 19140 Food Pantry/Cupboard PACDC PACCO PA	Christ Church & St. Ambrose	PO Box 38109	Philadelphia PA	19140	Food Pantry/Cupboard
Harold O. Davis Baptist Church 4500 N. 10th Street Philadelphia PA 19140 Food Pantry/Cupboard Hunting Park CDC 3961 N. 9th St. Philadelphia PA 19140 Food Pantry/Cupboard Iglesia Pente, Rosa de Saron 3718 N. Randolph St. Philadelphia PA 19140 Food Pantry/Cupboard PA 19140 Food Pantry/Cupboard PA 19140 Pood Pantry/Cupboard PA 19141 Po	Fellowship Tabernacle Church	4541 N. Broad St	Philadelphia PA	19140	Food Pantry/Cupboard
Hunting Park CDC 3961 N. 9th St. Philadelphia PA 19140 Food Pantry/Cupboard Iglesia Pente, Rosa de Saron 3718 N. Randolph St. Philadelphia PA 19140 Food Pantry/Cupboard Philadelphia PA 19140 Pood Pantry/Cupboard Philadelphia PA 19141 Pood Pantry/Cupboard Pood Pantry/Cupboard Philadelphia PA 19141 Pood Pantry/Cupboard	First Redemption Church	4400 N. Broad St	Philadelphia PA	19140	Food Pantry/Cupboard
Iglesia Pente, Rosa de Saron3718 N. Randolph St.PhiladelphiaPA19140Food Pantry/CupboardMemorial Tabernacle Baptist Church2249 W. Hunting Park AvePhiladelphiaPA19140Food Pantry/CupboardOpportunity Towers1717 W. Hunting Park AvePhiladelphiaPA19140Food Pantry/CupboardHunting Park1044C Rising Sun AvePhiladelphiaPA19140Food Pantry/CupboardPeople In Progress4131 N. Broad St.PhiladelphiaPA19140Food Pantry/CupboardSt. Hugh Catholic Church145 W. Tioga St.PhiladelphiaPA19140Food Pantry/CupboardZion Baptist Church3601 N. Broad StPhiladelphiaPA19140Food Pantry/CupboardZion Baptist Church928 W. Duncannon AvePhiladelphiaPA19141Food Pantry/CupboardChamplost Homes1953 Nedro AvenuePhiladelphiaPA19141Food Pantry/CupboardSecond Macedonia Baptist1301 W. Ruscomb StPhiladelphiaPA19141Food Pantry/CupboardOur Lady of Hope5200 N. Broad St.PhiladelphiaPA19141Food Pantry/CupboardHoly Rock Miss. Baptist1980 Church LanePhiladelphiaPA19141Food Pantry/CupboardHave Fun! Refund1900 W. Logan StPhiladelphiaPA19141Food Pantry/CupboardPage Academy1524 Champlost AvenuePhiladelphiaPA19141Food Pantry/Cupboard	Harold O. Davis Baptist Church	4500 N. 10th Street	Philadelphia PA	19140	Food Pantry/Cupboard
Memorial Tabernacle Baptist Church2249 W. Hunting Park AvePhiladelphiaPA19140Food Pantry/CupboardOpportunity Towers1717 W. Hunting Park AvePhiladelphiaPA19140Food Pantry/CupboardHunting Park1044C Rising Sun AvePhiladelphiaPA19140Food Pantry/CupboardPeople In Progress4131 N. Broad St.PhiladelphiaPA19140Food Pantry/CupboardSt. Hugh Catholic Church145 W. Tioga St.PhiladelphiaPA19140Food Pantry/CupboardZion Baptist Church3601 N. Broad StPhiladelphiaPA19140Food Pantry/CupboardBible Believing Church928 W. Duncannon AvePhiladelphiaPA19141Food Pantry/CupboardChamplost Homes1953 Nedro AvenuePhiladelphiaPA19141Food Pantry/CupboardSecond Macedonia Baptist1301 W. Ruscomb StPhiladelphiaPA19141Food Pantry/CupboardOur Lady of Hope5200 N. Broad St.PhiladelphiaPA19141Food Pantry/CupboardHoly Rock Miss. Baptist1980 Church LanePhiladelphiaPA19141Food Pantry/CupboardHave Fun! Refund1900 W. Logan StPhiladelphiaPA19141Food Pantry/CupboardPage Academy1524 Champlost AvenuePhiladelphiaPA19141Food Pantry/Cupboard	Hunting Park CDC	3961 N. 9th St.	Philadelphia PA	19140	Food Pantry/Cupboard
Opportunity Towers 1717 W. Hunting Park Ave Philadelphia PA 19140 Food Pantry/Cupboard People In Progress 4131 N. Broad St. Philadelphia PA 19140 Food Pantry/Cupboard People In Progress Philadelphia PA 19141 Pood Pantry/Cupboard People In Progress	Iglesia Pente, Rosa de Saron	3718 N. Randolph St.	Philadelphia PA	19140	Food Pantry/Cupboard
Hunting Park 1044C Rising Sun Ave Philadelphia PA 19140 Food Pantry/Cupboard People In Progress 4131 N. Broad St. Philadelphia PA 19140 Food Pantry/Cupboard St. Hugh Catholic Church 145 W. Tioga St. Philadelphia PA 19140 Food Pantry/Cupboard Zion Baptist Church 3601 N. Broad St Philadelphia PA 19140 Food Pantry/Cupboard Bible Believing Church 928 W. Duncannon Ave Philadelphia PA 19141 Food Pantry/Cupboard Champlost Homes 1953 Nedro Avenue Philadelphia PA 19141 Food Pantry/Cupboard Second Macedonia Baptist 1301 W. Ruscomb St Philadelphia PA 19141 Food Pantry/Cupboard Our Lady of Hope 5200 N. Broad St. Philadelphia PA 19141 Food Pantry/Cupboard Holy Rock Miss. Baptist 1980 Church Lane Philadelphia PA 19141 Food Pantry/Cupboard Page Academy 1524 Champlost Avenue Philadelphia PA 19141 Food Pantry/Cupboard PA 1900 W. Logan St Philadelphia PA 19141 Food Pantry/Cupboard PA 1900 Pantry/Cup	Memorial Tabernacle Baptist Church	2249 W. Hunting Park Ave	Philadelphia PA	19140	Food Pantry/Cupboard
People In Progress 4131 N. Broad St. Philadelphia PA 19140 Food Pantry/Cupboard St. Hugh Catholic Church 145 W. Tioga St. Philadelphia PA 19140 Food Pantry/Cupboard Zion Baptist Church 3601 N. Broad St Philadelphia PA 19140 Food Pantry/Cupboard Bible Believing Church 928 W. Duncannon Ave Philadelphia PA 19141 Food Pantry/Cupboard Champlost Homes 1953 Nedro Avenue Philadelphia PA 19141 Food Pantry/Cupboard Second Macedonia Baptist 1301 W. Ruscomb St Philadelphia PA 19141 Food Pantry/Cupboard Our Lady of Hope 5200 N. Broad St. Philadelphia PA 19141 Food Pantry/Cupboard Holy Rock Miss. Baptist 1980 Church Lane Philadelphia PA 19141 Food Pantry/Cupboard Have Fun! Refund 1900 W. Logan St Philadelphia PA 19141 Food Pantry/Cupboard Page Academy 1524 Champlost Avenue Philadelphia PA 19141 Food Pantry/Cupboard	Opportunity Towers	1717 W. Hunting Park Ave	Philadelphia PA	19140	Food Pantry/Cupboard
St. Hugh Catholic Church 145 W. Tioga St. Philadelphia PA 19140 Food Pantry/Cupboard 3601 N. Broad St Philadelphia PA 19140 Food Pantry/Cupboard Bible Believing Church 928 W. Duncannon Ave Philadelphia PA 19141 Food Pantry/Cupboard Champlost Homes 1953 Nedro Avenue Philadelphia PA 19141 Food Pantry/Cupboard Second Macedonia Baptist 1301 W. Ruscomb St Philadelphia PA 19141 Food Pantry/Cupboard Our Lady of Hope 5200 N. Broad St. Philadelphia PA 19141 Food Pantry/Cupboard Holy Rock Miss. Baptist 1980 Church Lane Philadelphia PA 19141 Food Pantry/Cupboard Have Fun! Refund 1900 W. Logan St Philadelphia PA 19141 Food Pantry/Cupboard PA PA 19141 Food Pantry/Cupboard PA	Hunting Park	1044C Rising Sun Ave	Philadelphia PA	19140	Food Pantry/Cupboard
Zion Baptist Church3601 N. Broad StPhiladelphiaPA19140Food Pantry/CupboardBible Believing Church928 W. Duncannon AvePhiladelphiaPA19141Food Pantry/CupboardChamplost Homes1953 Nedro AvenuePhiladelphiaPA19141Food Pantry/CupboardSecond Macedonia Baptist1301 W. Ruscomb StPhiladelphiaPA19141Food Pantry/CupboardOur Lady of Hope5200 N. Broad St.PhiladelphiaPA19141Food Pantry/CupboardHoly Rock Miss. Baptist1980 Church LanePhiladelphiaPA19141Food Pantry/CupboardHave Fun! Refund1900 W. Logan StPhiladelphiaPA19141Food Pantry/CupboardPage Academy1524 Champlost AvenuePhiladelphiaPA19141Food Pantry/Cupboard	People In Progress	4131 N. Broad St.	Philadelphia PA	19140	Food Pantry/Cupboard
Bible Believing Church 928 W. Duncannon Ave Philadelphia PA 19141 Food Pantry/Cupboard Champlost Homes 1953 Nedro Avenue Philadelphia PA 19141 Food Pantry/Cupboard Second Macedonia Baptist 1301 W. Ruscomb St Philadelphia PA 19141 Food Pantry/Cupboard Our Lady of Hope 5200 N. Broad St. Philadelphia PA 19141 Food Pantry/Cupboard Holy Rock Miss. Baptist 1980 Church Lane Philadelphia PA 19141 Food Pantry/Cupboard Have Fun! Refund 1900 W. Logan St Philadelphia PA 19141 Food Pantry/Cupboard Page Academy 1524 Champlost Avenue Philadelphia PA 19141 Food Pantry/Cupboard	St. Hugh Catholic Church	145 W. Tioga St.	Philadelphia PA	19140	Food Pantry/Cupboard
Champlost Homes1953 Nedro AvenuePhiladelphiaPA19141Food Pantry/CupboardSecond Macedonia Baptist1301 W. Ruscomb StPhiladelphiaPA19141Food Pantry/CupboardOur Lady of Hope5200 N. Broad St.PhiladelphiaPA19141Food Pantry/CupboardHoly Rock Miss. Baptist1980 Church LanePhiladelphiaPA19141Food Pantry/CupboardHave Fun! Refund1900 W. Logan StPhiladelphiaPA19141Food Pantry/CupboardPage Academy1524 Champlost AvenuePhiladelphiaPA19141Food Pantry/Cupboard	Zion Baptist Church	3601 N. Broad St	Philadelphia PA	19140	Food Pantry/Cupboard
Second Macedonia Baptist 1301 W. Ruscomb St Philadelphia PA 19141 Food Pantry/Cupboard Our Lady of Hope 5200 N. Broad St. Philadelphia PA 19141 Food Pantry/Cupboard Holy Rock Miss. Baptist 1980 Church Lane Philadelphia PA 19141 Food Pantry/Cupboard Have Fun! Refund 1900 W. Logan St Philadelphia PA 19141 Food Pantry/Cupboard Page Academy 1524 Champlost Avenue Philadelphia PA 19141 Food Pantry/Cupboard	Bible Believing Church	928 W. Duncannon Ave	Philadelphia PA	19141	Food Pantry/Cupboard
Our Lady of Hope 5200 N. Broad St. Philadelphia PA 19141 Food Pantry/Cupboard Holy Rock Miss. Baptist 1980 Church Lane Philadelphia PA 19141 Food Pantry/Cupboard Have Fun! Refund 1900 W. Logan St Philadelphia PA 19141 Food Pantry/Cupboard Page Academy 1524 Champlost Avenue Philadelphia PA 19141 Food Pantry/Cupboard	Champlost Homes	1953 Nedro Avenue	Philadelphia PA	19141	Food Pantry/Cupboard
Holy Rock Miss. Baptist1980 Church LanePhiladelphiaPA19141Food Pantry/CupboardHave Fun! Refund1900 W. Logan StPhiladelphiaPA19141Food Pantry/CupboardPage Academy1524 Champlost AvenuePhiladelphiaPA19141Food Pantry/Cupboard	Second Macedonia Baptist	1301 W. Ruscomb St	Philadelphia PA	19141	Food Pantry/Cupboard
Have Fun! Refund1900 W. Logan StPhiladelphiaPA19141Food Pantry/CupboardPage Academy1524 Champlost AvenuePhiladelphiaPA19141Food Pantry/Cupboard	Our Lady of Hope	5200 N. Broad St.	Philadelphia PA	19141	Food Pantry/Cupboard
Page Academy 1524 Champlost Avenue Philadelphia PA 19141 Food Pantry/Cupboard	Holy Rock Miss. Baptist	1980 Church Lane	Philadelphia PA	19141	Food Pantry/Cupboard
· · · · · · · · · · · · · · · · · · ·	Have Fun! Refund	1900 W. Logan St	Philadelphia PA	19141	Food Pantry/Cupboard
Burning Bush Ministry 6037 Elmwood Avenue Philadelphia PA 19142 Food Pantry/Cupboard	Page Academy	1524 Champlost Avenue	Philadelphia PA	19141	Food Pantry/Cupboard
	Burning Bush Ministry	6037 Elmwood Avenue	Philadelphia PA	19142	Food Pantry/Cupboard



Southwest Community Services	6424 Woodland Ave.	Philadelphia PA	19142	Food Pantry/Cupboard
Catholic Social Services / Our Lady of Lo	6214 Grays Avenue	Philadelphia PA	19142	Food Pantry/Cupboard
Paradise Emmanuel Church	4704 Woodland Ave.	Philadelphia PA	19143	Food Pantry/Cupboard
St. Philip Lutheran Church	5210 Wylausing Avenue	Philadelphia PA	19143	Food Pantry/Cupboard
New Spirit Presbyterian Church	5736 Chester Ave.	Philadelphia PA	19143	Food Pantry/Cupboard
Allen Food Bank	5902 Addison St.	Philadelphia PA	19143	Food Pantry/Cupboard
Black Concerned Citizens	5101 Pine St.	Philadelphia PA	19143	Food Pantry/Cupboard
Concerned Parents Inc.	5407 Woodland Ave	Philadelphia PA	19143	Food Pantry/Cupboard
Crusaders for Christ	1201 S. 47th St	Philadelphia PA	19143	Food Pantry/Cupboard
59th Street Baptist Church	315 59th St	Philadelphia PA	19143	Food Pantry/Cupboard
Bartram Village Tenant	5407 Bartram Drive	Philadelphia PA	19143	Food Pantry/Cupboard
Mt Zion Baptist Church	5015 Woodland Ave	Philadelphia PA	19143	Food Pantry/Cupboard
Southwest Community Enrichment Center	1341 S. 46th St.	Philadelphia PA	19143	Food Pantry/Cupboard
The People's Baptist Church	5039 Baltimore Ave.	Philadelphia PA	19143	Food Pantry/Cupboard
Theresa Maxis Center @ Most Blessed Sacra	5628 Chester Ave.	Philadelphia PA	19143	Food Pantry/Cupboard
R.A.G.S. to Riches CDC	626 S. 60th Street	Philadelphia PA	19143	Food Pantry/Cupboard
Judah House of Prayer	626 S. 60th Street	Philadelphia PA	19143	Food Pantry/Cupboard
St. Cyprian Church	525 S. Cobbs Creek Parkway	Philadelphia PA	19143	Food Pantry/Cupboard
St. Matthew's First Baptist Church	634 E. Chelten Ave	Philadelphia PA	19144	Food Pantry/Cupboard
Adoni Baptist Church	221 E. Logan St	Philadelphia PA	19144	Food Pantry/Cupboard
Polite Temple Baptist Church	38 E. Price Street	Philadelphia PA	19144	Food Pantry/Cupboard
Wister Townhouse	292 E. Ashmead St	Philadelphia PA	19144	Food Pantry/Cupboard
Enon Tabernacle Baptist Church	230 W. Coulter St	Philadelphia PA	19144	Food Pantry/Cupboard
Germantown Settlement	324 E. High St	Philadelphia PA	19144	Food Pantry/Cupboard
Grace Community Christian Center	29 W. Johnson St	Philadelphia PA	19144	Food Pantry/Cupboard
Happy Hollow Advisory Council	4800 Wayne Ave	Philadelphia PA	19144	Food Pantry/Cupboard
Queen Lane Apartments	301 W. Queen Lane	Philadelphia PA	19144	Food Pantry/Cupboard
St. Stephen's Memorial Baptist	15 W. Harvey St	Philadelphia PA	19144	Food Pantry/Cupboard
St. Vincent De Paul Church	109 E. Price St.	Philadelphia PA	19144	Food Pantry/Cupboard
Faith Chapel Church	108 E. Price St.	Philadelphia PA	19144	Food Pantry/Cupboard
Wisdom Germantown Settlement	16 E. Wister St.	Philadelphia PA	19144	Food Pantry/Cupboard
The Peace Factory	218 E. Haines Street	Philadelphia PA	19144	Food Pantry/Cupboard
Youth Services, Inc	6325 Burbridge St	Philadelphia PA	19144	Food Pantry/Cupboard
Zion Hill Church of God in Christ	529 E. Washington Lane	Philadelphia PA	19144	Food Pantry/Cupboard
United Morton Homes Tenant	5842 Osceola Street	Philadelphia PA	19144	Food Pantry/Cupboard
As the Holy Spirit Leads	1843 S. 22nd St	Philadelphia PA	19145	Food Pantry/Cupboard
Chester Dionna Habitat for Children	2247 S. 15th Street	Philadelphia PA	19145	Food Pantry/Cupboard



Tasker Homes	3103 Fernon St	Philadelphia P	A 19145	Food Pantry/Cupboard
Tasker St. Baptist Church	2018 Tasker St	Philadelphia P	A 19145	Food Pantry/Cupboard
Wilson Park	2500 Jackson St	Philadelphia P	A 19145	Food Pantry/Cupboard
Bibleway M.B. Church	1705 Point Breeze Ave.	Philadelphia P	A 19145	Food Pantry/Cupboard
Older Adult	2319 Fitzwater Street	Philadelphia P	A 19146	Food Pantry/Cupboard
Zion Hill Memorial Baptist Church	2702 Ellsworth Street	Philadelphia P	A 19146	Food Pantry/Cupboard
First Pentecostal Church	1503-1507 S. 20th Street	Philadelphia P	A 19146	Food Pantry/Cupboard
New Light Beulah Baptist	1701 Bainbridge St	Philadelphia P	A 19146	Food Pantry/Cupboard
Catholic Social Services / St. Charles Bo	1941 Christian Street	Philadelphia P	A 19146	Food Pantry/Cupboard
Church of the Redeemer Baptist	1440 S. 24th St	Philadelphia P	A 19146	Food Pantry/Cupboard
Ebenezer Church	15th and Christian Sts.	Philadelphia P	A 19146	Food Pantry/Cupboard
Greater Faith Church	1101 S. 27th St	Philadelphia P	A 19146	Food Pantry/Cupboard
John Gloucester House	2147 Manton St	Philadelphia P	A 19146	Food Pantry/Cupboard
Salvation Army / Grays Ferry Corps	3225 Reed St.	Philadelphia P	A 19146	Food Pantry/Cupboard
Tindley Temple U.M. Church	762 S. Broad St.	Philadelphia P	A 19146	Food Pantry/Cupboard
Zion Hill Memorial Baptist	2702 Ellsworth St	Philadelphia P	A 19146	Food Pantry/Cupboard
St. Gabriel Parish	2917 Dickinson St	Philadelphia P	A 19146	Food Pantry/Cupboard
One Day At A Time	425 South Broad St.	Philadelphia P	A 19147	Food Pantry/Cupboard
United Communities-Hawthorne	1100 Catherine St	Philadelphia P	A 19147	Food Pantry/Cupboard
Christ Presbyterian Church	1020 S. 10th Street	Philadelphia P	A 19147	Food Pantry/Cupboard
Southeast Asian Mutual Assoc	1622 S. 7th St	Philadelphia P	A 19148	Food Pantry/Cupboard
St. Paul's Episcopal Church	2611 S. Broad St	Philadelphia P	A 19148	Food Pantry/Cupboard
United Community Houston	2029 S. 8th St	Philadelphia P	A 19148	Food Pantry/Cupboard
Renew In Christ Ministry	1734 South 5th Street	Philadelphia P	A 19148	Food Pantry/Cupboard
Temple Shalom Mitzvah	Large St. & Roosevelt Blvd.	Philadelphia P	A 19149	Food Pantry/Cupboard
Remmanil Church	7710 Ogontz Avenue	Philadelphia P	A 19150	Food Pantry/Cupboard
Phila Deliverance Taber. Church	7501 Ogontz Ave	Philadelphia P	A 19150	Food Pantry/Cupboard
St. Rose of Lima Church	1535 N. 59th Street	Philadelphia P	A 19151	Food Pantry/Cupboard
Asian American Community Center	6218 Woodbine Ave	Philadelphia P	A 19151	Food Pantry/Cupboard
Calvin Presbyterian Church	1401 N. 60th St.	Philadelphia P	A 19151	Food Pantry/Cupboard
Children of the Light Mission	734 North 63rd St.	Philadelphia P	A 19151	Food Pantry/Cupboard
St. Barnabas Mission	6400 Haverford Ave.	Philadelphia P	A 19151	Food Pantry/Cupboard
Good Samaritan Baptist Church	6148 Lansdowne Ave.	Philadelphia P	A 19151	Food Pantry/Cupboard
New World Association	2218 Glendale Ave	Philadelphia P	A 19152	Food Pantry/Cupboard
Eastwick United Methodist Church	8321 Lindbergh Blvd.	Philadelphia P	A 19153	Food Pantry/Cupboard
Holy Redeemer	12265 Townsend Rd	Philadelphia P	A 19154	Food Pantry/Cupboard



Nursing Home	Organization Type*	#Licensed Beds**	# Set Up & Staffed Beds	#Medicare Certified Beds	#Medicaid Certified Beds	Percent Beds Occupied
Philadelphia County						
ANGELA JANE PAVILION	25	49	49	49	0	65.5
BALA NURSING & RETIREMENT CENTER	24	180	180	180	180	98.9
CARE PAVILION NURSING & REHAB CENTER	24	396	396	396	396	96.4
CARING HEART REHAB & NURSING CENTER	21	249	210	249	249	96.1
CATHEDRAL VILLAGE	21	148	148	148	148	87.5
CENTENNIAL HEALTHCARE & REHAB CENTER	25	180	180	180	180	96.3
CHAPEL MANOR	25	240	238	240	240	97.2
CHELTENHAM NURSING & REHABILITATION CTR	21	255	255	60	255	92.8
CHELTENHAM YORK ROAD NURSING & REHAB CT	24	240	240	240	240	99.0
CLIVEDEN NURSING & REHABILITATION CENTE	24	180	180	180	180	95.9
DEER MEADOWS RETIREMENT COMMUNITY	21	206	206	206	206	67.5
DELAWARE VALLEY VETERANS HOME	11	130	130	0	130	99.8
EVANGELICAL MANOR	21	120	120	120	120	91.7
FAIRVIEW CARE CENTER OF BETHLEHEM PIKE	25	176	176	176	176	94.8
GERMANTOWN HOME	21	180	180	180	180	97.1
GLENDALE UPTOWN HOME	24	240	240	240	240	92.7
GOLDEN LIVING CENTER STENTON	25	94	94	94	94	92.7
HOLY FAMILY HOME	21	45	45	45	45	96.1
IMMACULATE MARY HOME	20	296	296	296	296	97.7
INGLIS HOUSE	20	297	297	297	297	98.9
KEARSLEY REHABILITATION & NURSING CENTE	24	84	84	84	84	98.8
LAFAYETTE REDEEMER	21	120	120	120	120	94.9
LIBERTY COURT-GENESIS HEALTHCARE	25	150	150	150	150	87.4
MAPLEWOOD NURSING & REHABILITATION CTR	24	180	180	180	180	97.3
MARWOOD REST HOME INC	25	87	87	87	87	97.1
OAKWOOD HEALTHCARE & REHAB CENTER	22	148	148	148	148	88.9
PARK PLEASANT HEALTH CARE FACILITY	25	123	123	123	123	96.6
PAULS RUN	21	120	120	120	120	91.5



PENN CENTER FOR REHABILITATION & CARE	22	124	124	124	124	90.7
PENNSYLVANIA HOSPITAL SKILLED CARE CTR	21	21	21	21	0	72.0
PENNYPACK CENTER	25	54	54	54	54	88.8
PHILADELPHIA NURSING HOME	21	451	451	96	451	95.0
PHILADELPHIA PROTESTANT HOME	21	126	126	126	126	97.1
PRESBYTERIAN CENTER FOR CONTINUING CARE	21	26	19	26	0	87.0
RIVERS EDGE NURSING & REHAB CENTER	24	120	120	69	120	91.8
SACRED HEART FREE HOME	21	37	30	0	0	58.9
SIMPSON HOUSE INC	21	154	154	154	154	94.4
SOMERTON CENTER	25	241	241	241	241	90.9
SPRINGS AT THE WATERMARK	25	109	109	109	109	93.3
ST IGNATIUS NURSING HOME	21	176	176	176	176	88.2
ST JOHN NEUMANN NURSING HOME	21	226	226	226	226	97.8
ST MONICA MANOR	21	180	180	180	180	97.9
TRANSITIONAL CARE UNIT AT NAZARETH HOSP	21	28	28	28	0	74.1
TUCKER HOUSE NURSING & REHAB CENTER	25	180	180	180	180	98.3
WESLEY ENHANCED LIVING AT STAPELEY	21	120	120	120	120	94.7
WILLOW TERRACE	24	180	180	180	180	93.3
WILLOWCREST	25	138	138	138	138	51.7
COUNTY TOTAL	-	7,604	7,549	6,836	7,443	92.9

Source: Pennsylvania Department of Health 2011 Nursing Home Reports, available online at http://www.portal.state.pa.us/portal/server.pt?open=514&objID=596753&mode=2

Prepared by PHMC

^{*}Organization Type: Type of organization legally responsible for the operation of the facility. 11=State 12=County 14=City/County 22=Nonprofit, Other 23=Profit, Individual Investor, 24=Profit, Partnership, 25=Profit, Corporation, 20=Church Owned/Operated, 21=Nonprofit Corporation.

^{**} Bed Data as of 12/31/11



APPENDIX F: ADDITIONAL DATA SETS



Temple University Hospital, Inc GENERAL PROFILE - INPATIENT ONLY

January-December 2011

Outcomes	Temple University Hospital - Main	Episcopal Division - Med/surg	Temple Rehab	Behav Health
Cases	28,132	852	330	2,231
Mean Patient Age	43.9	54.2	60.5	40.2
CLINICAL OUTCOMES	·			
Mortality Rate	2.3%	0.0%	0.0%	0.1%
Standard-Exp Mortality	2.3%	0.2%	1.4%	0.0%
Standard-Mortality Deviation	(0.1)%	(0.2)%	(1.4)%	0.1%
Standard-Mortality Significance			**	*
Select-Exp Mortality	1.7%	0.1%	0.6%	0.0%
Select-Mortality Deviation	0.6%	(0.1)%	(0.6)%	0.1%
Select-Mortality Significance	**		**	***
Severe Complication Rate	8.8%	0.9%	16.1%	0.9%
Standard-Exp Morbidity	9.2%	4.0%	9.7%	0.9%
Standard-Morbidity Deviation	(0.4)%	(3.1)%	6.4%	0.0%
Standard-Morbidity Significance	**	***	***	
Complication Rate	14.1%	1.4%	22.2%	1.5%
Standard-Exp Complication	13.6%	6.5%	14.9%	1.5%
Standard-Complication Deviation	0.5%	(5.1)%	7.3%	0.0%
Standard-Complication Significance	**	***	***	
Geometric Mean Length of Stay	3.2	2.3	10.0	8.2
Standard-Exp Length of Stay	3.0	2.5	11.5	4.8
Standard-Length of Stay Deviation	0.2	(0.2)	(1.5)	3.4
Standard-Length of Stay Significance	**	**	**	***
Select-Exp Length of Stay	2.6	2.1	9.9	3.6
Select-Length of Stay Deviation	0.6	0.1	0.1	4.6
Select-Length of Stay Significance	**	**		***
Arithmetic Mean Length of Stay	5.1	2.7	11.9	19.8
PAYER MIX			•	
НМО	17,121	538	144	1,405
Including				
Managed MC	3,938	187	45	184
Managed MA	11,655	318	80	3
Medicare	3,985	123	108	386



Medicaid	3,465	119	37	342
BC/BS	3,193	70	32	91
Including				
Managed MC	439	19	9	0
Commercial	105	0	7	1
Workers Compensation	104	1	2	0
Self-pay	91	1	0	1
CHAMPUS/FEHP/Other Fed. Government	48	0	0	5
Unknown/Other	20	0	0	0
POINT OF ORIGIN			•	1
Nonhealthcare Facility Point of Origin	19,032	814	24	1,426
Born Inside this Hospital	3,411	0	0	0
Clinic	3,351	26	10	1
Transfer from a Hospital (Different Facility)	1,716	7	1	35
Transfer from Another Healthcare Facility	308	4	5	16
Transfer from a SNF or Intermediate Care Facility	212	0	0	0
Transfer to Different Unit in Same Hospital Resulting in Separate Claim to Payer	81	0	290	202
Court/Law Enforcement	15	1	0	550
Information not available	4	0	0	1
Born Outside of this Hospital	2	0	0	0
DISCHARGE DISPOSITION				
Discharged to Home or Self Care	17,544	693	28	1,987
Discharged/transferred to Home under care of organized Home Health Service	6,224	36	218	5
Discharged/transferred to a Skilled Nursing Facility	1,449	24	32	13
Expired	635	0	0	2
Left Against Medical Advice	583	54	1	23
Discharged/transferred to an inpatient rehabilitation facility (IRF)	546	1	3	4
Hospice - home	227	4	0	1
Hospice - medical facility	221	0	1	1
Discharged/transferred to a psychiatric hospital or psychiatric distinct part unit of the hospital	191	29	0	29
Discharged/transferred to a Short-term General Hospital	119	4	44	83
Discharged/transferred to court/law enforcement	106	1	1	0
Discharged/transferred to an Intermediate Care Facility	102	2	0	2
Discharged/transferred to a designate cancer center or children's hospital	74	0	0	0
Discharged/transferred to a Medicare certified long term care hospital (LTCH)	70	0	0	0



Discharged/transferred to another Type of Health Care Institution not Defined Elsewhere in this Code List	38	4	0	79
Unknown/Other	3	0	2	2
GENDER			•	
Female	16,411	441	148	1,018
Male	11,721	411	182	1,213
ETHNICITY				
Black	13,878	198	167	1,154
White	5,906	254	88	557
Unknown	4,452	110	37	31
Other	3,510	281	35	472
Asian/Pacific Islander	386	9	3	17
TOP ZIP CODES				
19140	4,514	70	43	290
19134	3,725	281	36	303
19132	2,961	16	40	211
19133	2,571	164	27	186
19124	1,658	30	7	198
19120	1,202	25	11	79
19121	1,142	9	15	117
19125	991	110		177
19144	673		13	48
19122	644	59	8	73

^{*} Significant at 75% confidence level

^{**} Significant at 95% confidence level

^{***} Significant at 99% confidence level



Temple University Hospital, Inc GENERAL PROFILE - INPATIENT ONLY TOP MS DRGs

January-December 2011

MS DRG Codes	MS DRGs combined (with CC, without CC)	Cases	
Temple University Hospital - Main (N>=100)			
795	NORMAL NEWBORN	2,238	
775	VAGINAL DELIVERY W/O COMPLICATING DIAGNOSES	1,812	
765, 766	CESAREAN SECTION	1,117	
291, 292, 293	HEART FAILURE & SHOCK	843	
190, 191, 192	CHRONIC OBSTRUCTIVE PULMONARY DISEASE	631	
391, 392	ESOPHAGITIS, GASTROENT & MISC DIGEST DISORDERS	614	
794	NEONATE W OTHER SIGNIFICANT PROBLEMS	611	
193, 194, 195	SIMPLE PNEUMONIA & PLEURISY	438	
064, 065, 066	INTRACRANIAL HEMORRHAGE OR CEREBRAL INFARCTION	432	
286, 287	CIRCULATORY DISORDERS EXCEPT AMI, W CARD CATH	416	
682, 683, 684	RENAL FAILURE	413	
742, 743	UTERINE & ADNEXA PROC FOR NON-MALIGNANCY	411	
917, 918	POISONING & TOXIC EFFECTS OF DRUGS	402	
637, 638, 639	DIABETES	388	
781	OTHER ANTEPARTUM DIAGNOSES W MEDICAL COMPLICATIONS	387	
602, 603	CELLULITIS	354	
774	VAGINAL DELIVERY W COMPLICATING DIAGNOSES	343	
377, 378, 379	G.I. HEMORRHAGE	329	
202, 203	BRONCHITIS & ASTHMA	323	
871, 872	SEPTICEMIA OR SEVERE SEPSIS W/O MV 96+ HOURS	295	
640, 641	MISC DISORDERS OF NUTRITION, METABOLISM, FLUIDS/ELECTROLYTES	293	
313	CHEST PAIN	270	
811, 812	RED BLOOD CELL DISORDERS	265	
308, 309, 310	CARDIAC ARRHYTHMIA & CONDUCTION DISORDERS	258	
100, 101	SEIZURES	258	
189	PULMONARY EDEMA & RESPIRATORY FAILURE	252	
792	PREMATURITY W/O MAJOR PROBLEMS	252	
689, 690	KIDNEY & URINARY TRACT INFECTIONS	246	
492, 493, 494	LOWER EXTREM & HUMER PROC EXCEPT HIP,FOOT,FEMUR	237	
469, 470	MAJOR JOINT REPLACEMENT OR REATTACHMENT OF LOWER EXTREMITY	231	



314, 315, 316	OTHER CIRCULATORY SYSTEM DIAGNOSES	229	
246, 247	PERC CARDIOVASC PROC W DRUG-ELUTING STENT	229	
073, 074	CRANIAL & PERIPHERAL NERVE DISORDERS	212	
619, 620, 621	O.R. PROCEDURES FOR OBESITY	212	
025, 026, 027	CRANIOTOMY & ENDOVASCULAR INTRACRANIAL PROCEDURES	191	
208	RESPIRATORY SYSTEM DIAGNOSIS W VENTILATOR SUPPORT <96 HOURS	187	
698, 699, 700	OTHER KIDNEY & URINARY TRACT DIAGNOSES	185	
312	SYNCOPE & COLLAPSE	183	
280, 281, 282	ACUTE MYOCARDIAL INFARCTION, DISCHARGED ALIVE	182	
441, 442, 443	DISORDERS OF LIVER EXCEPT MALIG, CIRR, ALC HEPA	172	
329, 330, 331	MAJOR SMALL & LARGE BOWEL PROCEDURES	170	
393, 394, 395	OTHER DIGESTIVE SYSTEM DIAGNOSES	158	
981, 982, 983	EXTENSIVE O.R. PROCEDURE UNRELATED TO PRINCIPAL DIAGNOSIS	152	
438, 439, 440	DISORDERS OF PANCREAS EXCEPT MALIGNANCY	146	
299, 300, 301	PERIPHERAL VASCULAR DISORDERS	145	
579, 580, 581	OTHER SKIN, SUBCUT TISS & BREAST PROC	142	
432, 433, 434	CIRRHOSIS & ALCOHOLIC HEPATITIS	138	
252, 253, 254	OTHER VASCULAR PROCEDURES	135	
388, 389, 390	G.I. OBSTRUCTION	133	
974, 975, 976	HIV W MAJOR RELATED CONDITION	133	
069	TRANSIENT ISCHEMIA	131	
131, 132	CRANIAL/FACIAL PROCEDURES	130	
326, 327, 328	STOMACH, ESOPHAGEAL & DUODENAL PROC	129	
003	ECMO OR TRACH W MV 96+ HRS OR PDX EXC FACE, MOUTH & NECK W MAJ O.R.	129	
693, 694	URINARY STONES W/O ESW LITHOTRIPSY	120	
177, 178, 179	RESPIRATORY INFECTIONS & INFLAMMATIONS	117	
163, 164, 165	MAJOR CHEST PROCEDURES	113	
551, 552	MEDICAL BACK PROBLEMS	109	
444, 445, 446	DISORDERS OF THE BILIARY TRACT	104	
957, 958, 959	OTHER O.R. PROCEDURES FOR MULTIPLE SIGNIFICANT TRAUMA	103	
085, 086, 087	TRAUMATIC STUPOR & COMA, COMA <1 HR	102	
082, 083, 084	TRAUMATIC STUPOR & COMA, COMA >1 HR	102	
789	NEONATES, DIED OR TRANSFERRED TO ANOTHER ACUTE CARE FACILITY	102	
793	FULL TERM NEONATE W MAJOR PROBLEMS	100	
	Episcopal Division - Med/surg (N>=20)		
190, 191, 192	CHRONIC OBSTRUCTIVE PULMONARY DISEASE	121	
602, 603	CELLULITIS	98	
313	CHEST PAIN	81	
202, 203	BRONCHITIS & ASTHMA	79	



193, 194, 195	SIMPLE PNEUMONIA & PLEURISY	74
291, 292, 293	HEART FAILURE & SHOCK	55
917, 918	POISONING & TOXIC EFFECTS OF DRUGS	38
689, 690	KIDNEY & URINARY TRACT INFECTIONS	36
391, 392	ESOPHAGITIS, GASTROENT & MISC DIGEST DISORDERS	32
637, 638, 639	DIABETES	28
312	SYNCOPE & COLLAPSE	27
308, 309, 310	CARDIAC ARRHYTHMIA & CONDUCTION DISORDERS	23
Temple Rehab		
945, 946	REHABILITATION	320
Episcopal Division - Behavioral Health (N>=5)		
885	PSYCHOSES	1726
881	DEPRESSIVE NEUROSES	276
896, 897	ALCOHOL/DRUG ABUSE OR DEPENDENCE W/O REHABILITATION THERAPY	164
882	NEUROSES EXCEPT DEPRESSIVE	33
883	DISORDERS OF PERSONALITY & IMPULSE CONTROL	10
886	BEHAVIORAL & DEVELOPMENTAL DISORDERS	9



Temple University Hospital, Inc ED ADMISSIONS

Source: MIDAS

January-December 2011

Facility	Cases		
TOTAL IP ADMISSIONS (including observations)			
TUH (including Rehab, EC Med Surg)	37865		
EPISCOPAL CAMPUS (BHS)	2257		
IP ADMISSIONS FROM ED			
TUH (including Rehab, EC Med Surg)	28214		
EPISCOPAL CAMPUS (BHS)	1887		

